Light Dark Matter experiment: A Missing Momentum Search for Light Dark Matter

Tim Nelson, on behalf of LDMX

US Cosmic Visions: New Ideas in Dark Matter

University of Maryland - March 24, 2017









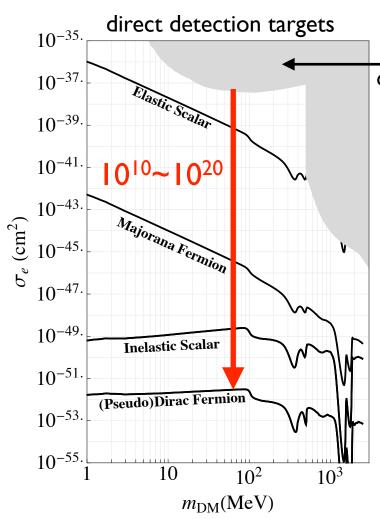






Goal: Test all Thermal DM Scenarios in MeV-GeV Range



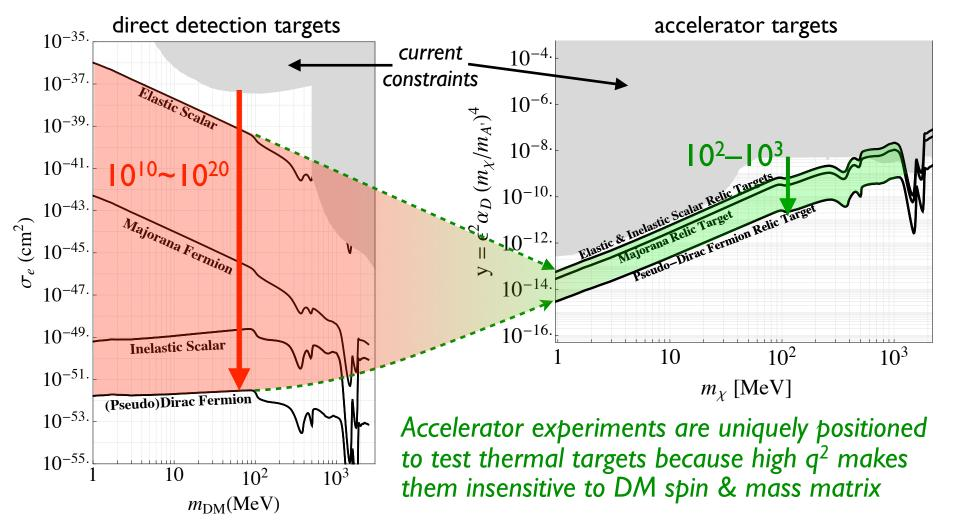


_ current constraints

Strong velocity dependence in cross section for all but the elastic scalar case makes direct detection very challenging.

Goal: Test all Thermal DM Scenarios in MeV-GeV Range





Maximizing Sensitivity for Accelerator Searches

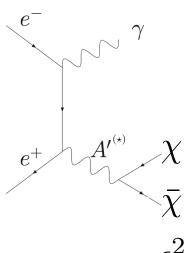


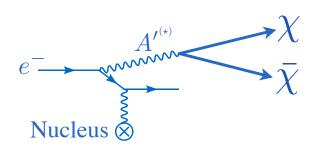
Maximize DM yield ⇒ maximize dark mediator production

"where there are photons, there are dark photons"

colliders







$$\sigma \propto \frac{\epsilon^2}{E_{\rm cm}^2}$$



$$\sigma \propto rac{Z^2 \epsilon^2}{m_{ ext{A}'}^2}$$

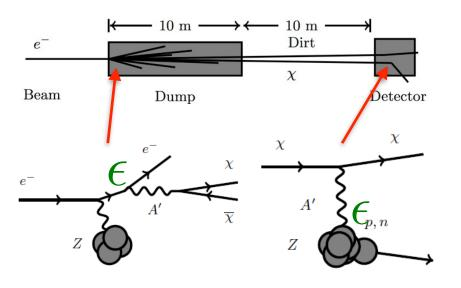
Dark bremsstrahlung is the simplest way to generate large yields of light DM

Maximizing Sensitivity for Accelerator Searches

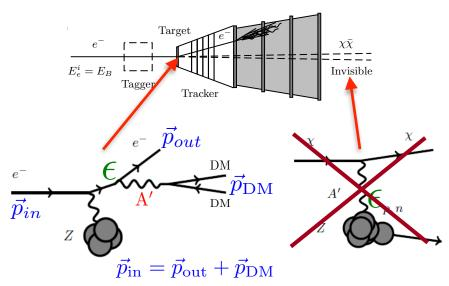


Maximize DM detection efficiency

beam dump



missing momentum



$$N \propto \epsilon^4$$



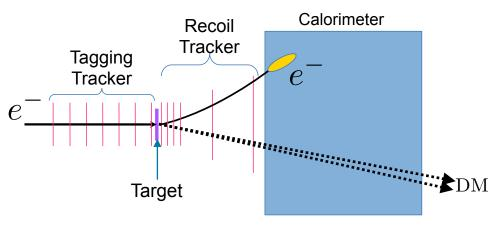
$$N \propto \epsilon^2 (1 - \epsilon^2) \approx \epsilon^2$$

Missing momentum approach results in highest signal yields

The Light Dark Matter eXperiment



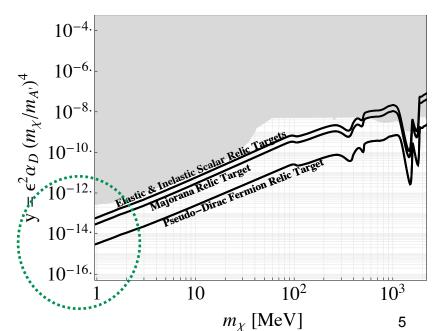
LDMX is an e^- fixed-target missing momentum search for light dark matter.



$$\sigma \propto \epsilon^2 \Longrightarrow N_{\rm signal} \simeq N_{e^-} \times y \Big|_{1 \text{ MeV}}$$

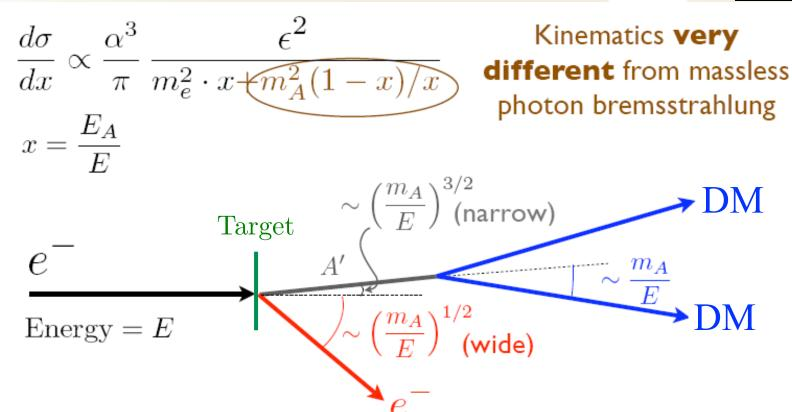
⇒a zero background experiment can definitively test thermal DM over most of MeV-GeV range with $\sim 10^{16} e^{-10}$

*IF that experiment has high signal efficiency!



Dark Bremsstrahlung Kinematics

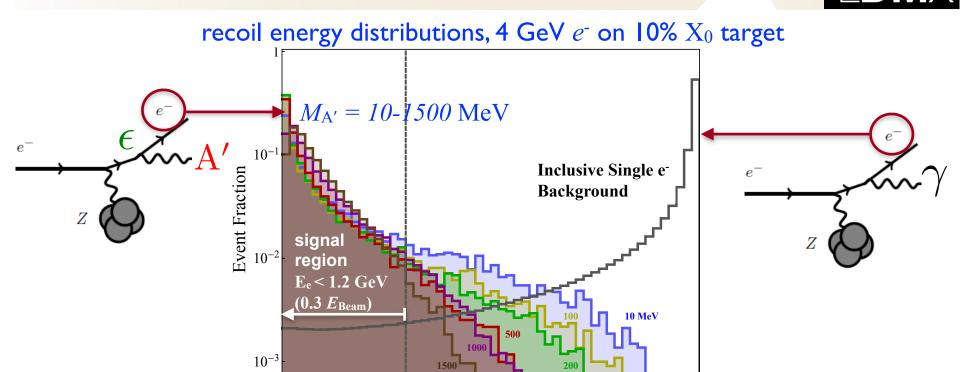




Heavier product (A') carries away most of the beam energy

- ⇒ recoil electron is soft large missing energy
- ⇒ recoil electron emerges at wide angle large missing momentum

Dark Bremsstrahlung (signal) vs. Bremsstrahlung (background)



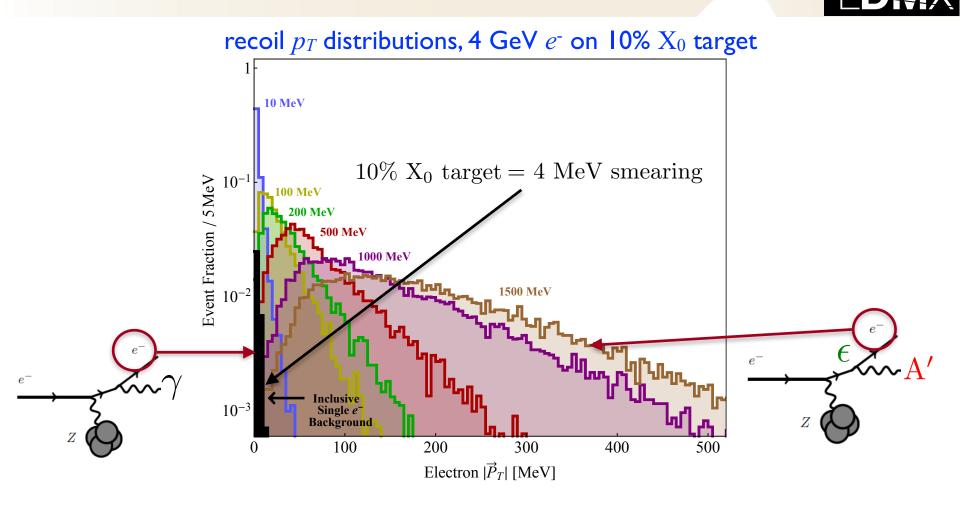
Recoil kinematics allow efficient signal definition providing ~30× background rejection

- Tagging tracker: track with $|p| = E_{\text{beam}}$ on expected trajectory
- Recoil tracker: single track, with $|p| < 0.3 E_{\text{beam}}$, that points back to tag in target

 E_e [GeV]

Calorimeters: shower consistent with recoil track and no other activity

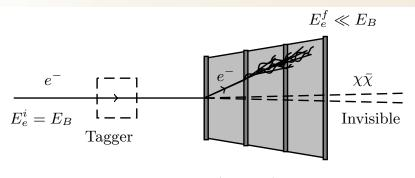
Dark Bremsstrahlung (signal) vs. Bremsstrahlung (background)



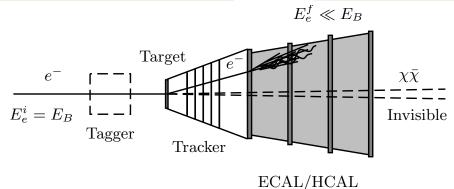
Goal: achieve zero background without using p_T as a signal discriminator

Missing Energy vs. Missing Momentum





Target/ECAL/HCAL



Missing energy experiments...

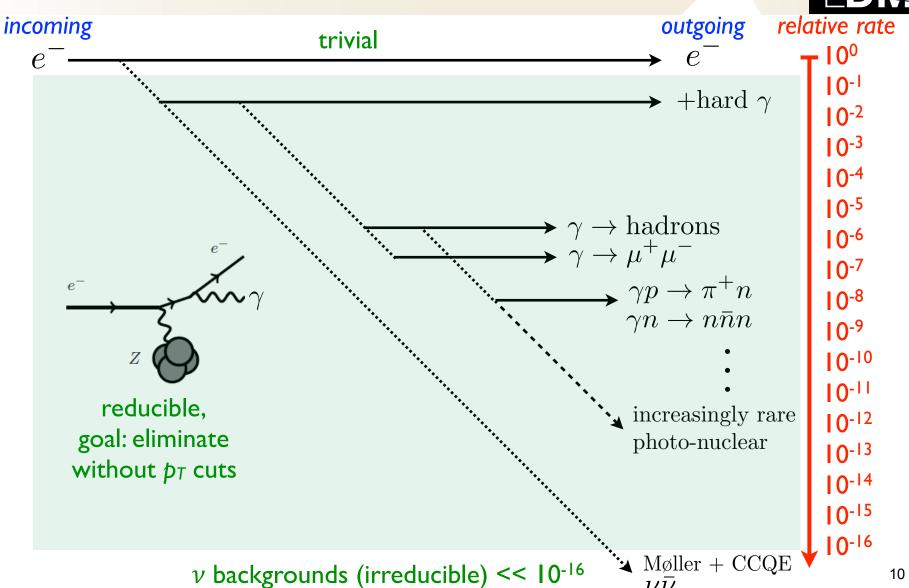
- have higher signal yields/EOT
- have greater acceptance
- are challenged by backgrounds beyond 10¹⁴ EOT that require e-γ particle ID

Missing momentum experiments...

- have p_T as a signal discriminator
- have p_T as a signal identifier, sensitive to $m_{A'}/m_\chi$
- are equipped for e- γ particle ID
- include a missing energy experiment

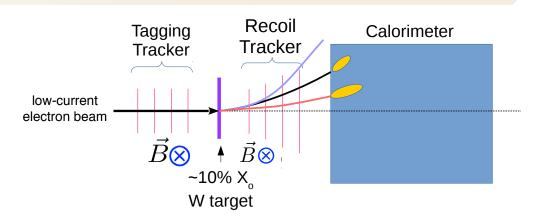
Nothing prevents LDMX from doing a "missing energy" analysis, which probes backgrounds 3~10× beyond missing momentum statistics.

Backgrounds for Missing Momentum Experiments



 $\nu\nu$

Ingredients for a 10¹⁶ EOT Missing Momentum Experiment



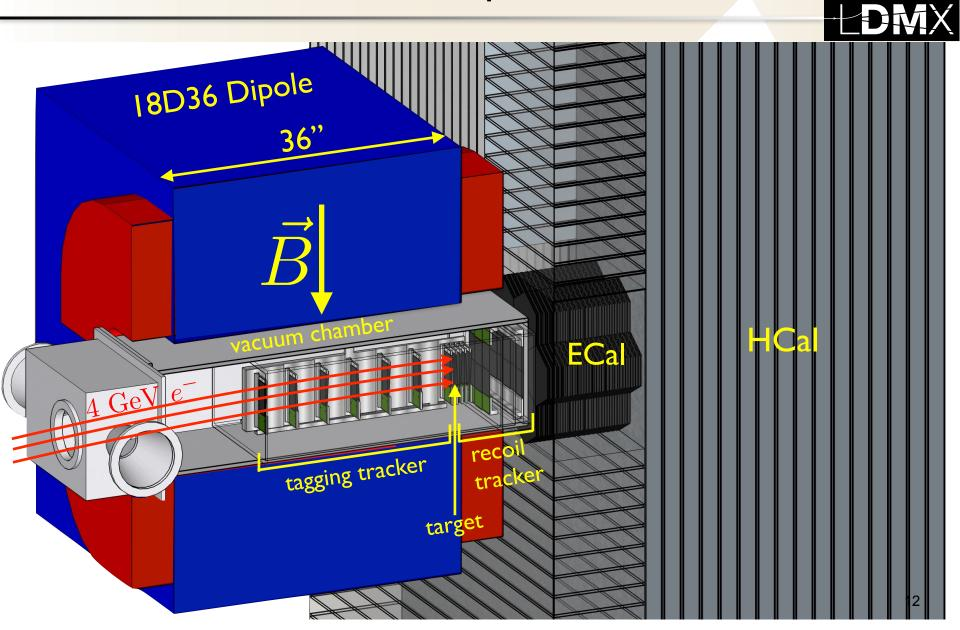
Beam that allows individual tagging and reconstruction of 10^{16} incident e^-

- A low-current, multi-GeV, e^- beam with high repetition rate (10¹⁶/year \approx 1 e^- /3 ns). The possibilities are DASEL @ SLAC (4/8 GeV) and CEBAF @ JLab (up to 11 GeV).
- large beamspot ($\sim 10 \text{ cm}^2$) to spread out otherwise extreme rates and radiation doses

Tracking and calorimetry capable of high rates and radiation tolerance

- requirements for 10¹⁶ experiment close to limits of available technologies
- Two-stage approach to LDMX: 4×10^{14} "Phase I" followed by 10^{16} "Phase II" $\sim 1e^{-}/25 \text{ ns } @ 4 \text{ GeV} \qquad O(1e^{-}/\text{ns}), \gtrsim 8 \text{ GeV}$

LDMX Phase I Detector Concept



Tracking Spectrometers





Silicon trackers similar to HPS SVT

- fast (2 ns hit timing)
- meets requirement for radiation tolerance

Single dipole magnet - two field regions

Tagging Tracker in central 1.5T field for $p_e = 4 \text{ GeV}$

• 7 layers, long/narrow to select against off-energy e^-

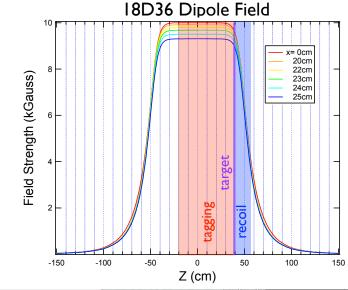
Recoil Tracker in fringe field for $p_e = 50 \sim 1200 \text{ MeV}$

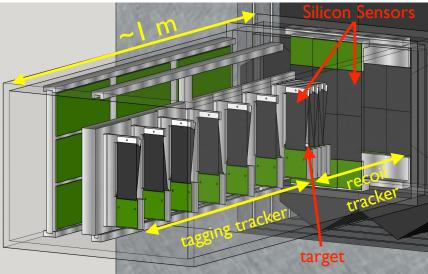
 6 layers, short/wide to maximize acceptance for both recoil tracker and ECal

Tungsten target (0.1-0.3 X_0) between trackers

- thickness balances signal rate against p_T from MS
- scintillator vetoes ECal trigger on empty buckets

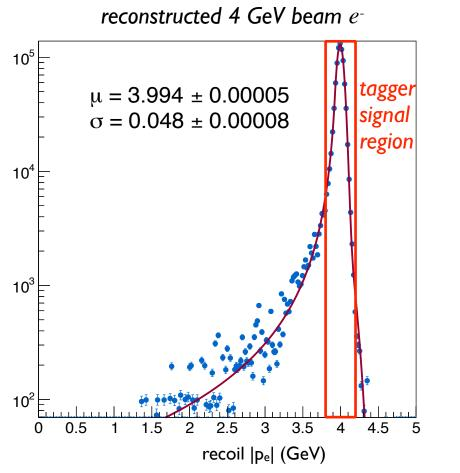


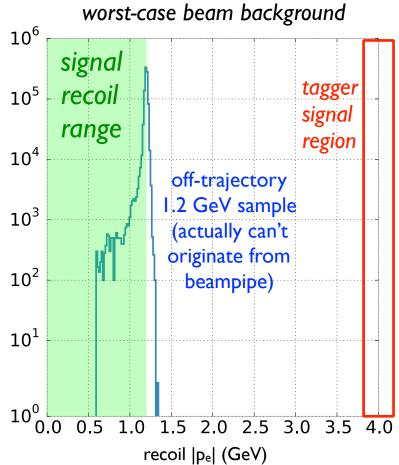




Tagging Rejection of Off-energy Beam





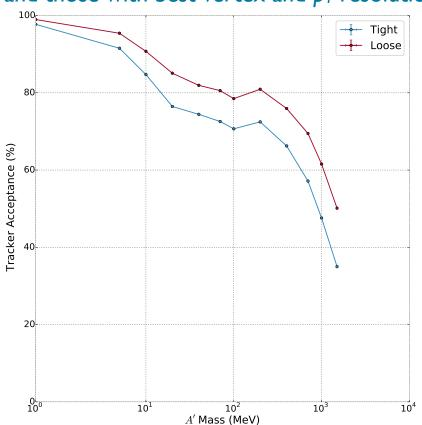




tagger tracker powerfully selects against any off-energy component in beam.

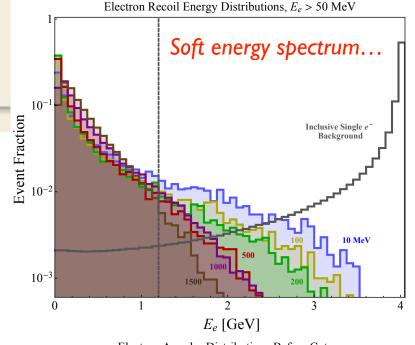
Recoil Tracker Acceptance

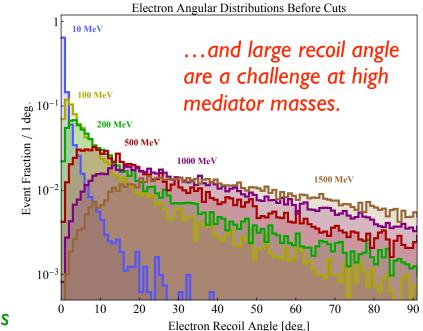






Good acceptance over a wide range of A' masses



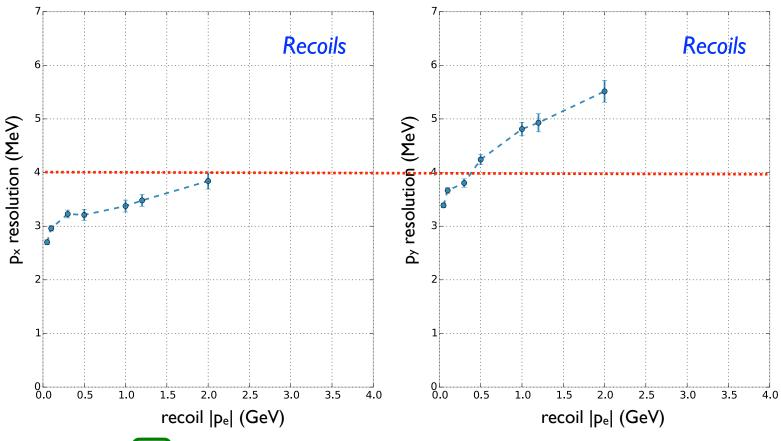


Tracker p_T Resolutions



Tagger (p_x, p_y) resolutions at target are (1.0, 1.4) MeV.

Recoil (p_x, p_y) resolutions are limited by 4 MeV scattering in 10% X_0 target (included here)



Electromagnetic Calorimeter

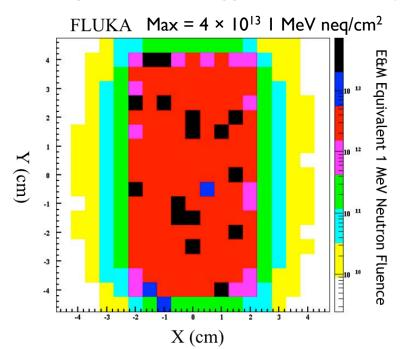


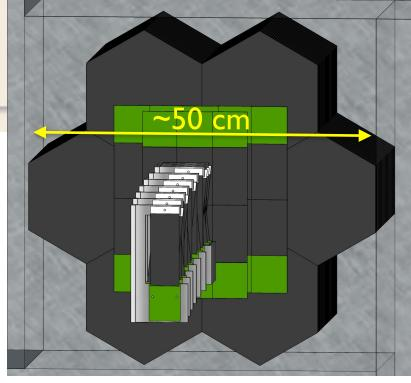
Si-W calorimeter developed for CMS upgrade


- fast, dense, granular for high occupancies
- deep (40 X_0) for extraordinary EM containment

For LDMX:

- easily exceeds radiation tolerance required
- meets rate requirement
- can provide fast trigger for trackers (3 μ s)







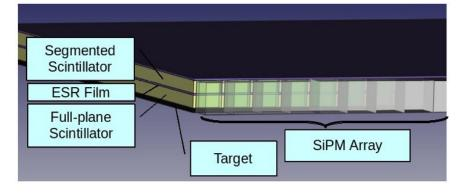


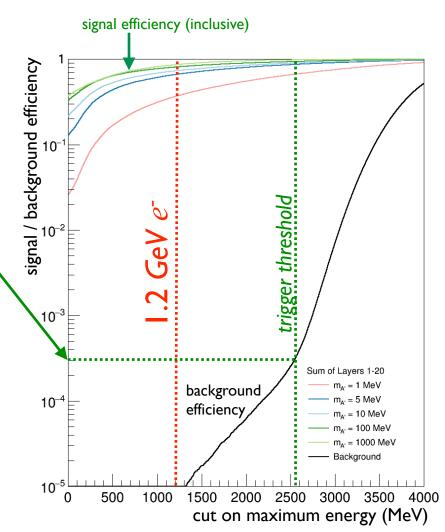


To reject beam-energy backgrounds

- cut on Σ E in first 20 ECal layers
- veto on empty target scintillator
- $loodsymbol{ol{oldsymbol{ol{ol}}}}}}}}}}}}}}}}}}}}}$

Target w/ Scintillator Pads



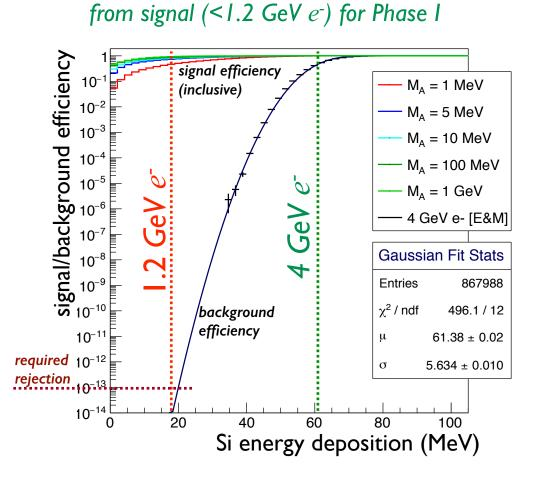


ECal Performance

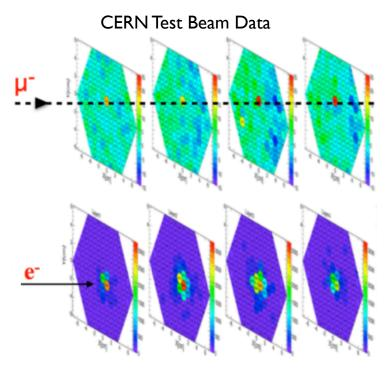




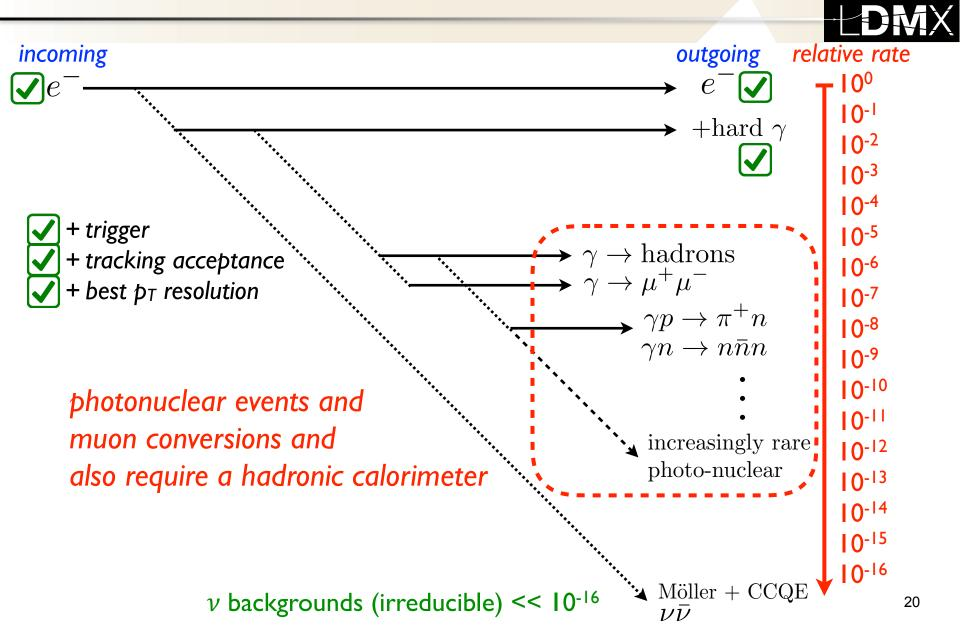
Even without using shape, ECal can distinguish EM-showering backgrounds (4 GeV $e^-+\gamma$)



ECal can track minimum ionizing particles (MIPs), important for rejection of $\gamma \rightarrow \mu^+ \mu^-$ and $\gamma \rightarrow$ photonuclear events.



What's Left?



Hadronic Calorimeter

Fermilab Caltech

CMS upgrade hardware

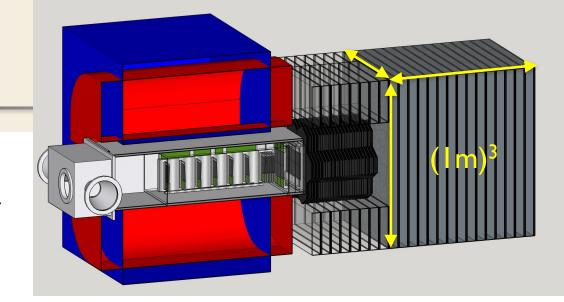
- Steel absorber/plastic scintillator
- SiPM readout via WLS fibers

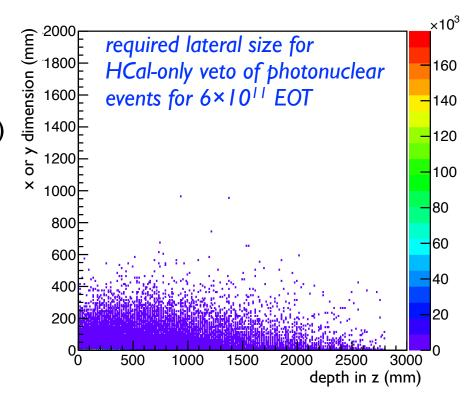
Surround ECal as much as possible

- Many PN events have a high multiplicity of soft neutral hadrons
- Also catches wide-angle brems (≥ 25 deg.)

Initial studies indicate that HCal will need to be larger than $(Im)^3$.

Testing rejection for a larger HCal in MC, which will be sculpted down by dropping hits once the photonuclear veto has been optimized.





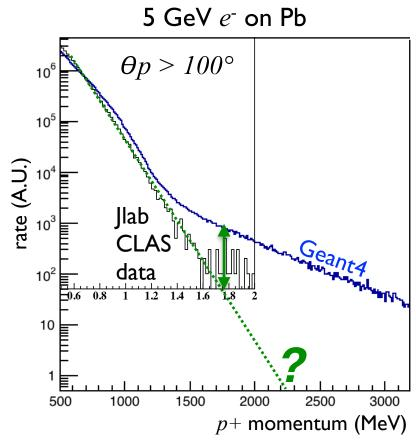
Simulating Rare Photonuclear Events in Geant4



Geant4 produces surprising number of events with enormous momentum transfer to recoiling nucleus.

- With high energy secondaries emitted at large angles, these are very difficult events to veto.
- Geant4 is not tuned to data in this regime, which is sparse in the literature.
- Energy/angle spectra from data provide evidence for a universal exponential fall-off, suggesting that Geant4 rates in this regime are overestimated by orders of magnitude.

The validity of **all** simulations is questionable, so we are working to identify data we can use as a reference point to tune the MC and validate our photonuclear rejection performance.



Photonuclear Backgrounds in Geant4

Can occur in target, recoil tracker, or ECal

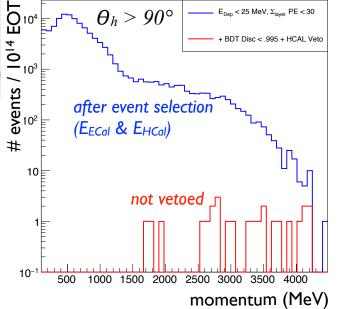
Multiple handles available for veto

- trigger pad (for PN in target)
- recoil tracker (for PN in target and recoil tracker)
- ECal
- HCal

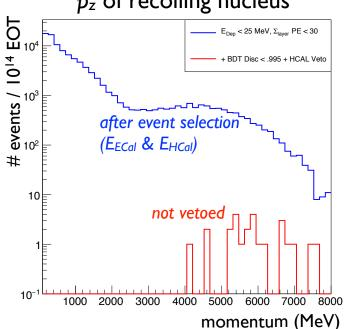
An initial veto that using some of the information from each subsystem eliminates all but a few events with extremely large momentum transfer at $\sim 10^{13}$ EOT.

We expect to eliminate photonuclear backgrounds without using p_T .

highest-momentum backwards hadron



pz of recoiling nucleus



Muon Conversion Backgrounds in Geant4



Can occur in target, recoil tracker or ECal.

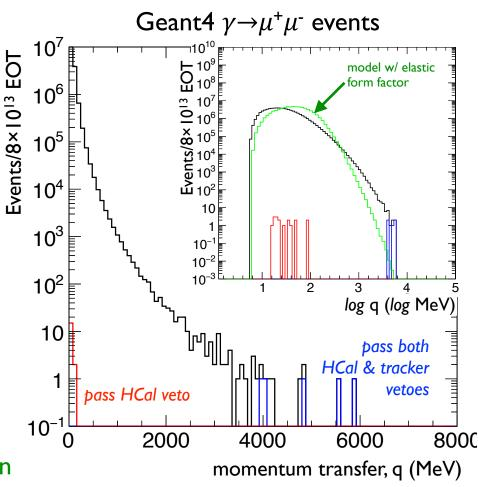
Multiple handles available for veto:

- recoil tracker (for $\gamma \rightarrow \mu + \mu$ in target & recoil tracker)
- ECal
- HCal

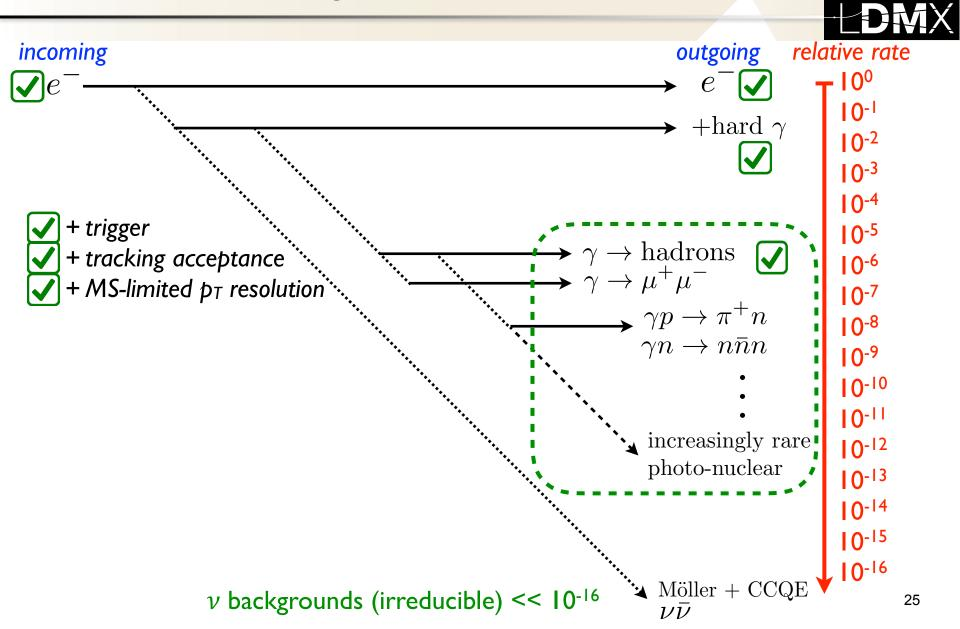
An initial veto using only tracker and HCal eliminates all but a few events where both muons are emitted at $\approx 90^{\circ}$ for $\sim 10^{14}$ EOT.

Geant4 also grossly overestimates rate of $\gamma \rightarrow \mu^+ \mu^-$ events with extremely high q^2 .

We expect to eliminate muon conversion backgrounds without using p_T .

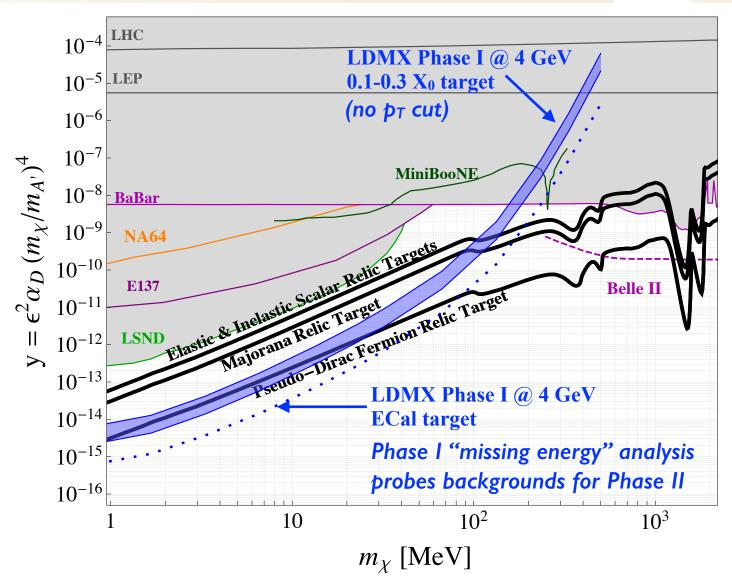


What's Left? Nothing.



LDMX Phase I Reach



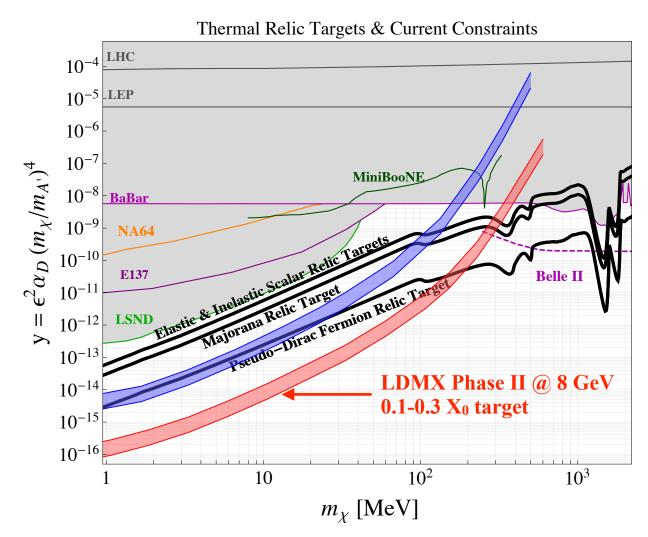


LDMX Phase II



may require faster and more granular detectors, more sophisticated trigger

Higher beam energy (e.g. 8 GeV DASEL) would mitigate the most difficult backgrounds.

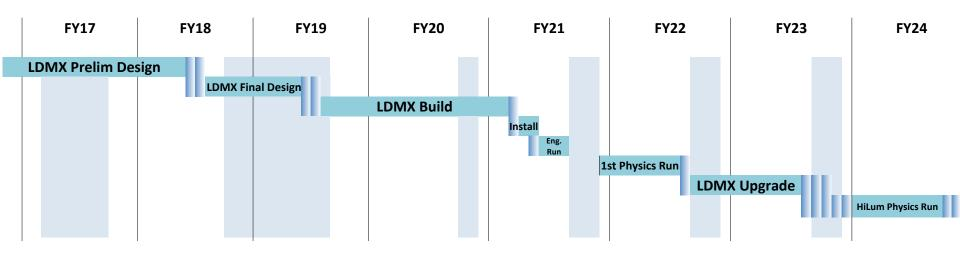


Schedule and Budget



Anticipate 2 years to complete design + 2 years for construction Phase I Run beginning in late 2021. Phase 2 two years later.

Details depend upon accelerator schedules.



LDMX Phase I+II costs are <\$10M.

Funding in FY18 is critical to support engineering and technical design.

LDMX Collaboration





Norman Graf, Jeremy McCormick, Takashi Maruyama, Omar Moreno, Tim Nelson, Philip Schuster, Natalia Toro



Owen Colegrove, Joe Incandela



Josh Hiltbrand, Jeremy Mans



Gordan Krnjaic, Nhan Tran, Andrew Whitbeck



Bertrand Echenard, David Hitlin



Robert Johnson

Summary and Outlook

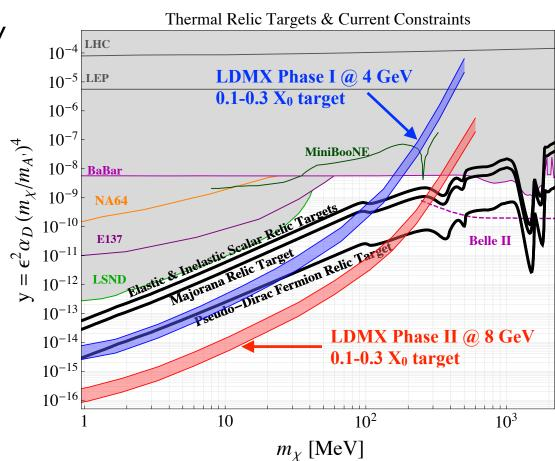


Accelerator-based DM searches have unique sensitivity in the MeV-GeV range.

Missing Energy/Momentum experiments provide best sensitivity per luminosity.

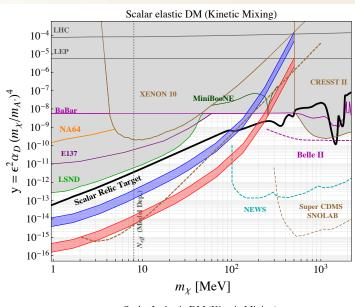
LDMX can robustly reach all thermal targets over most of the MeV-GeV range.

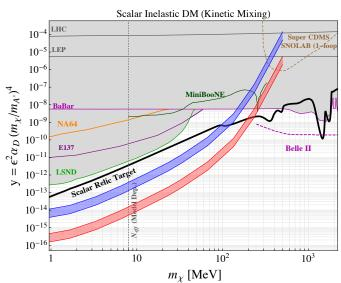
LDMX can complete this program within the next decade at reasonable cost.

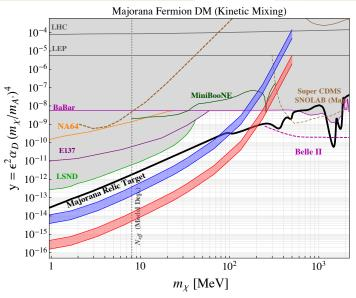


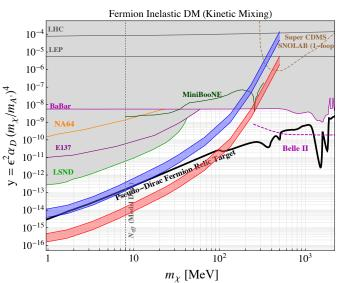
DM Targets and Sensitivities





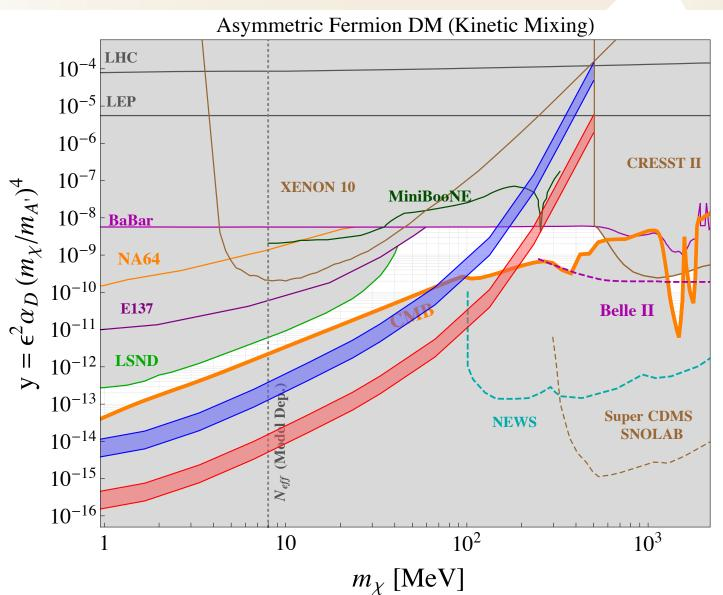






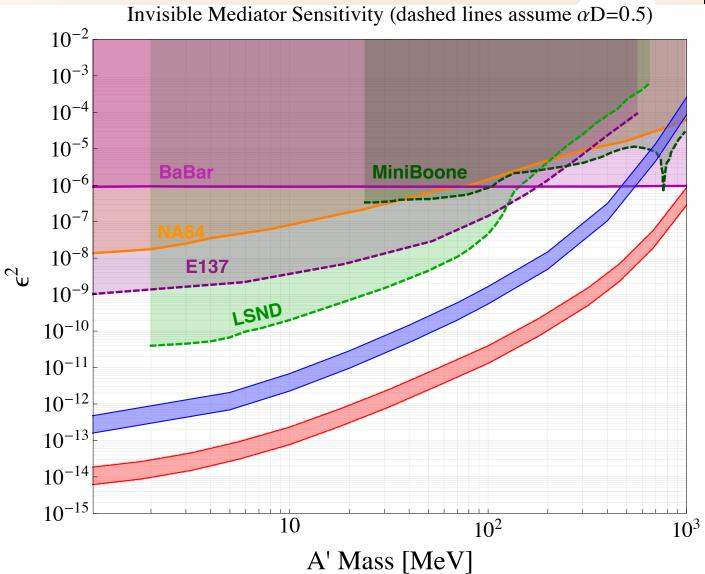
Asymmetric DM Sensitivity





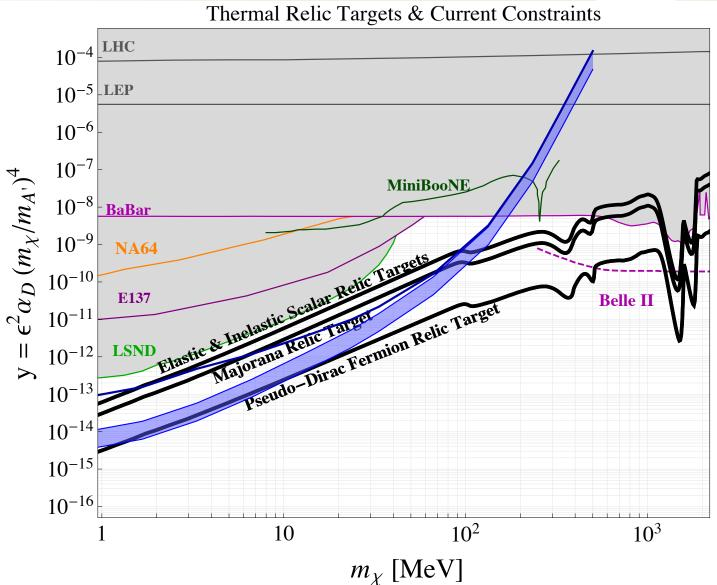
Mediator Sensitivity





Effect of p_T Cut with 100 Background Events



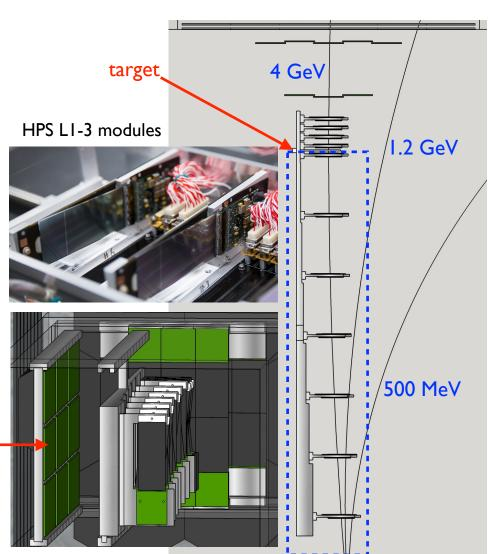


Tagging Tracker

SLAC

Designed around trajectory of 4 GeV e⁻¹

- 7 layers, every 10 cm from 7.5 mm to 607.5 mm upstream of target
- Silicon modules are similar to those built for HPS SVT
 - 0.7% *X*₀ / 3d measurement
 - 2 ns hit time resolution
- Digitization, zero-suppression on Front End Boards (FEBs), same as HPS SVT—




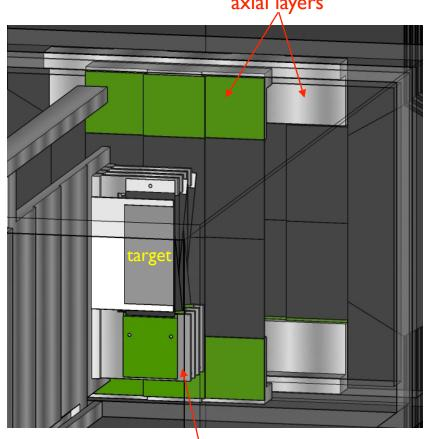
HPS L4-6 modules

Recoil Tracker

Designed for large angular and momentum acceptance in limited longitudinal space

- 4 layers every 15mm from 7.5mm to
 52.5mm downstream of target.
 - Same modules as tagging tracker
 - Mounted on the same support/cooling
- 2 larger-area axial layers (vertical strips) at 90mm and 180mm downstream of target (ECal face @ ~200mm)
 - 0.35% X₀ / layer
 - critical for momentum measurement

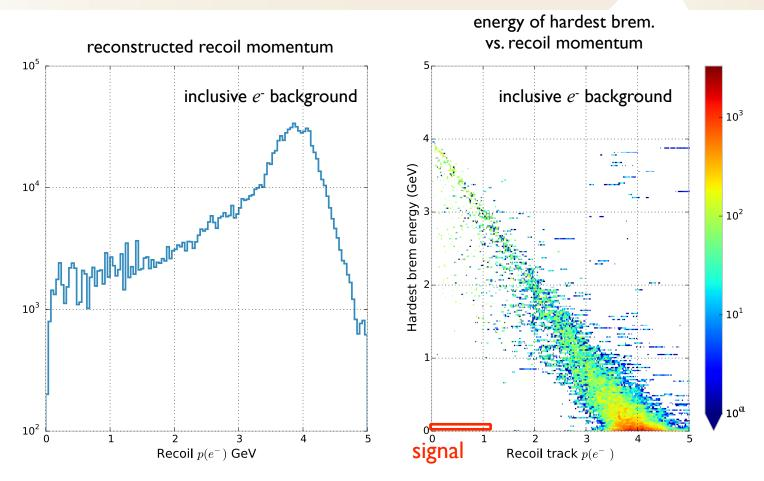




stereo layers

Recoil Tracker Momentum Resolution

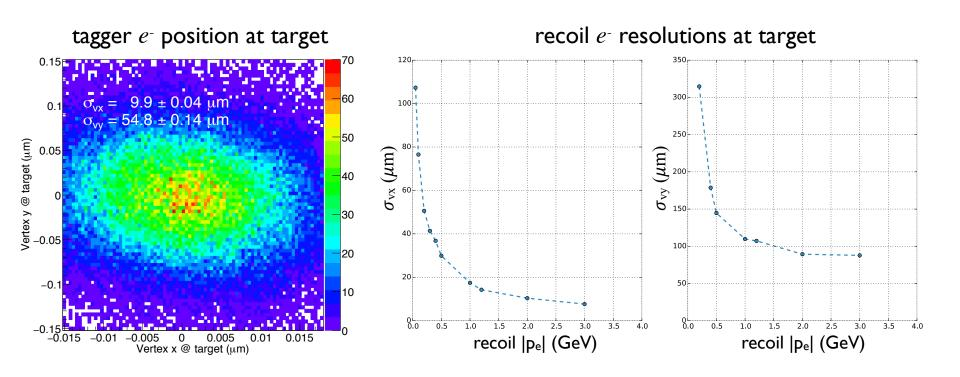




Despite compact size, recoil tracker has sufficient resolution to distinguish even non-interacting 4 GeV electrons from low-momentum signal recoils.

Impact Parameter Resolutions





Enables tight tag/recoil matching criteria relative to 10cm² beam spot:

- at $E_R = 50$ MeV: 3σ region for tagger/recoil consistency = 0.67 mm² \Longrightarrow <10⁻⁴ rejection
- at $E_R = 1.2$ GeV: 3σ region for tagger/recoil consistency = 0.026 mm² \Rightarrow <10⁻⁵ rejection

Understanding Rare Photonuclear Events

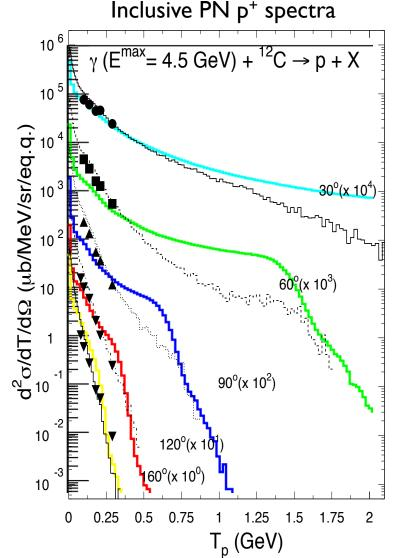


Bertini cascade model in Geant4 (colored lines at right) not tuned to data

Los Alamos code (LAQGSM) (black lines at right) is dedicated photonuclear simulation, tuned to data.

Data for high-energy photonuclear secondaries is sparse to nonexistent, especially at large angles.

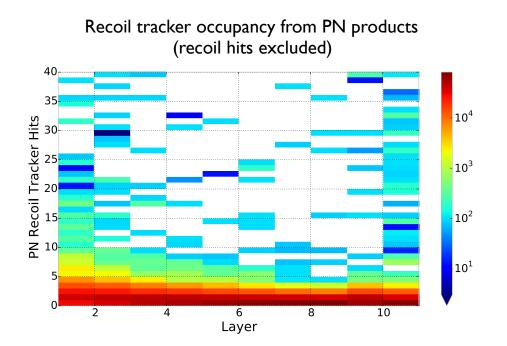
The validity of **all** simulations is questionable: talking to JLab colleagues to identify possibly useful datasets.

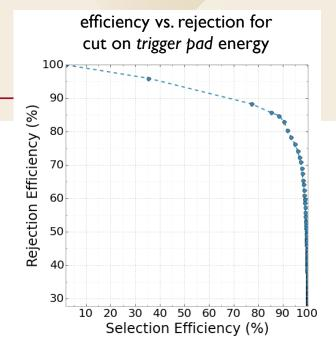


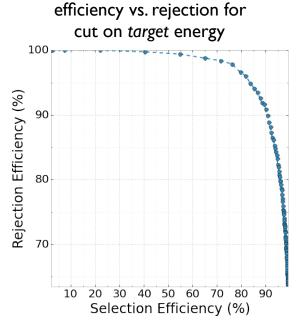
Rejecting Photonuclear Reactions in Target and Recoil Tracker

Trigger scintillator and recoil tracker can be used to reject events where a hard bremsstrahlung photon undergoes a photonuclear reaction in the target.

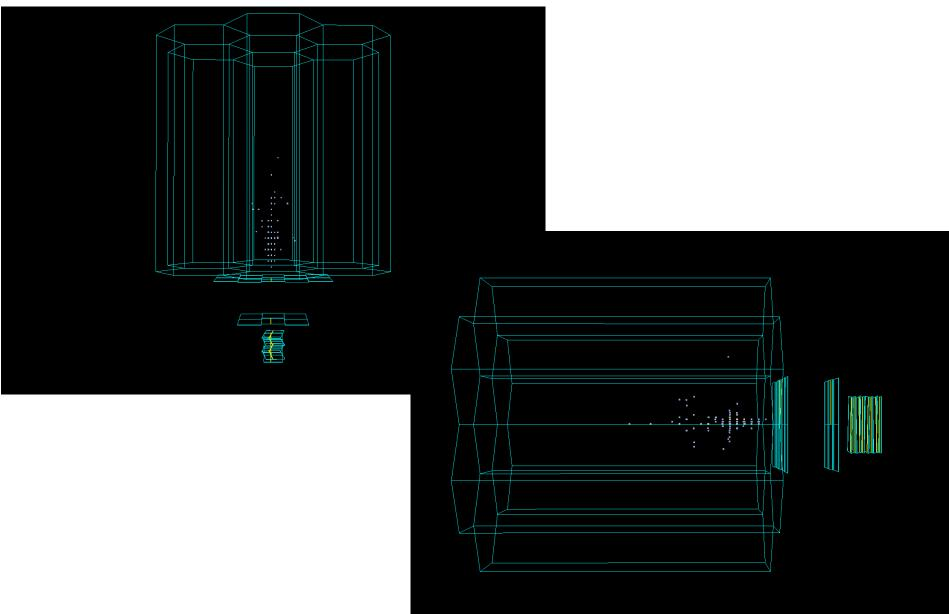
An active target gives nearly orthogonal information and would also be effective against events that produce only neutrals.



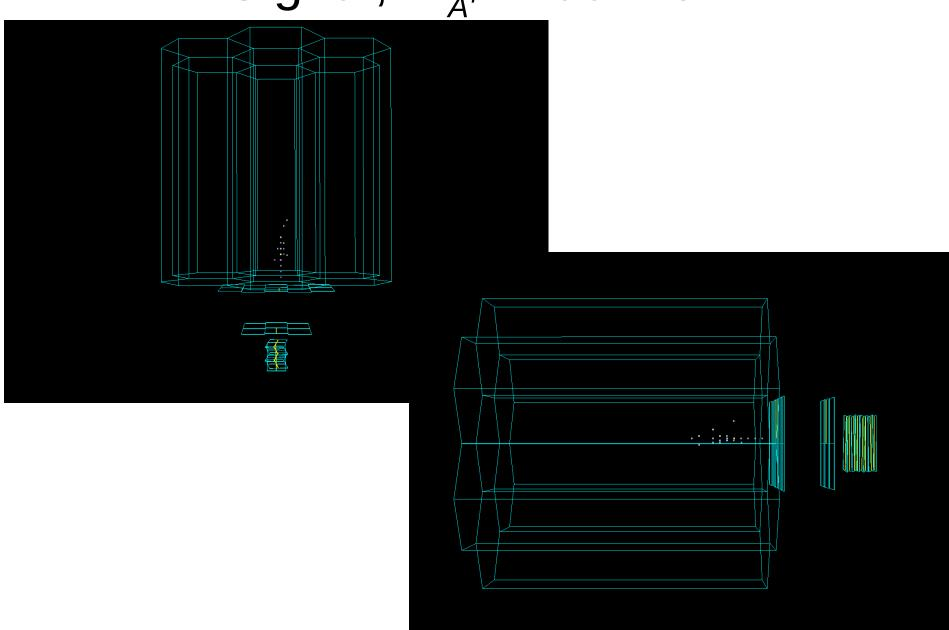




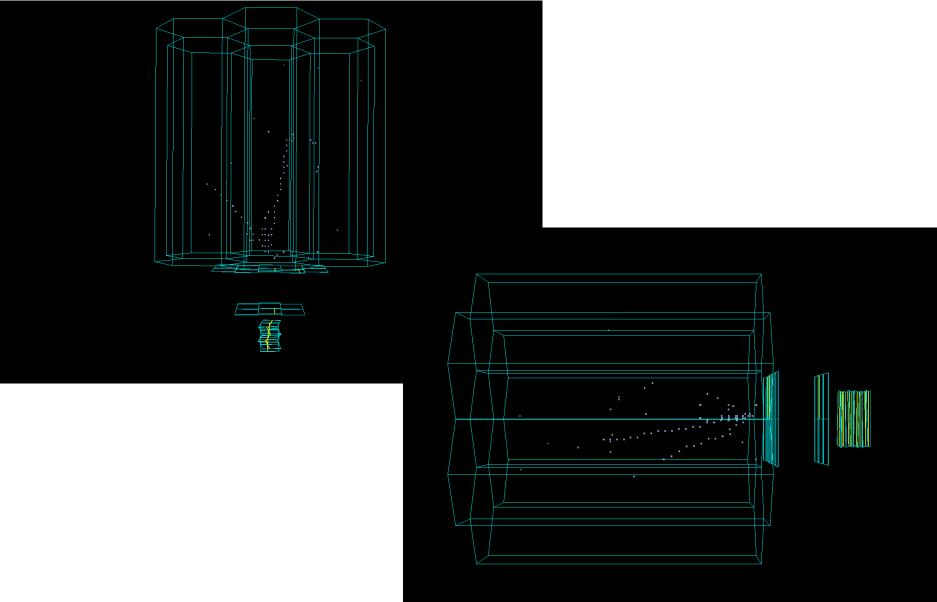
4 GeV Electron on Target



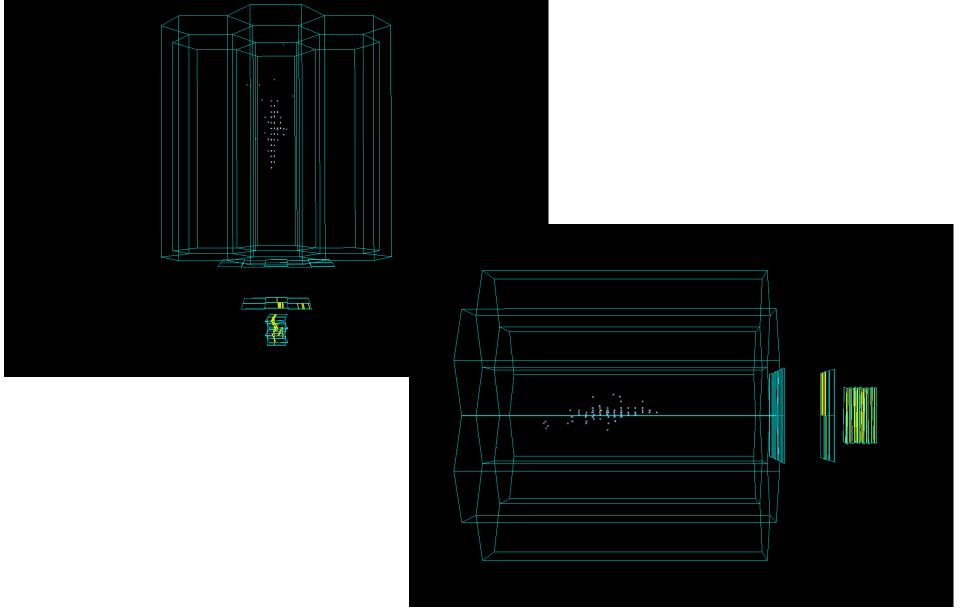
Signal, $m_A = 100 \text{ MeV}$



Interesting Background 1



Interesting Background 2



Interesting Background 3

