Characterizing the Dirty Layer in Superconducting RF Cavities Anil Radhakrishnan, University of Illinois at Urbana-Champaign – Lee Teng Internship Mattia Checchin, Technical Division, Fermi National Accelerator Laboratory

| Motivation | Cavity Testing | Theoretical Grounding |
|--|--|---|
| Impurity enriched surface layer is shown to create improvement in accelerating gradients achievable in SRF cavities. | N-infused cavities prepared at the same temperature but different infusion duration were tested at the Vertical Test Facility to record their response to RF signal under different conditions. | To obtain the thickness of the superconductor, nitrogen concentration data was fit with Fick's law. |
| Theoretical investigations show the gradients can be further improved by tuning this layer. | | Diffusion constant:1.15E-04 [Concentration]/s $C = C_s \operatorname{erfc}\left(\frac{x}{\sqrt{x}}\right)$ |
| | Image: Constraint of the second of | $C = C_s \text{errc} \left(\frac{1}{2\sqrt{Dt}} \right)$ |

Background

Cavities

RF cavities are devices used to accelerate charged particles in accelerators by creating a resonant electromagnetic field in RF range.

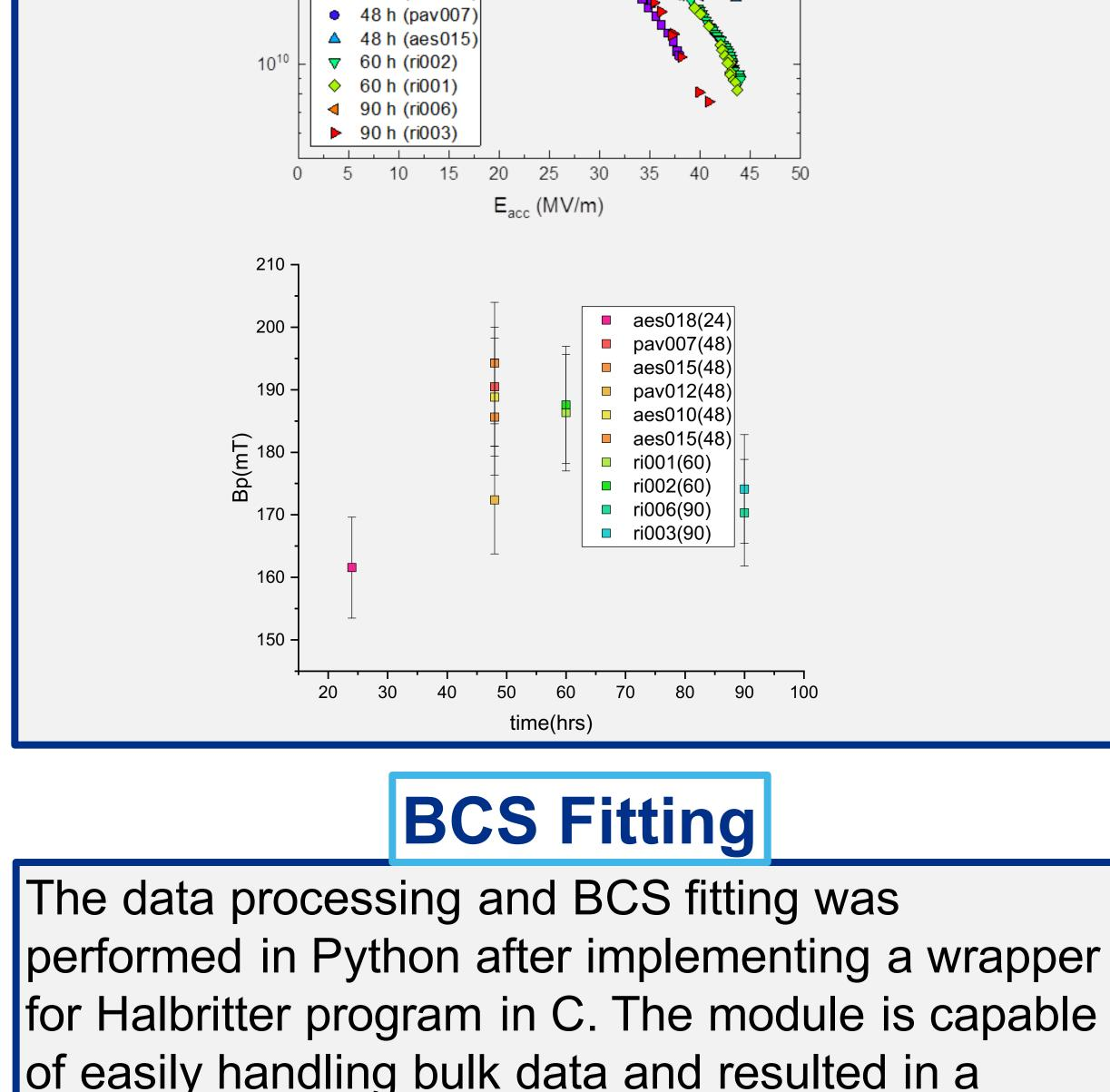
Superconducting cavities are used in most highenergy accelerators due to their reduced power consumption and high accelerating gradient (~45 MV/m).

Nitrogen Infusion

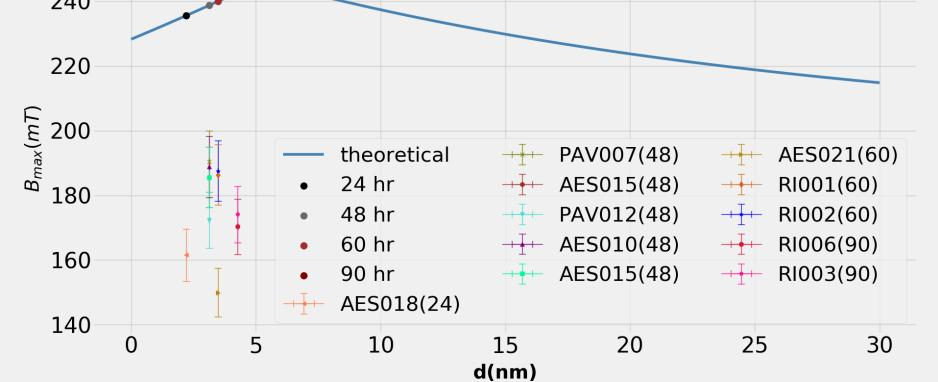
N-infusion modifies the first ~100 nm of the cavity by adding interstitial nitrogen.

Typical treatment involves:

Cavities that are treated for 3 hours at 800 °C in HV.



The parameters obtained were used to simulate diffusion for different time scales. — 120 C for 24h with N2 _d_A=2.21E+00 nm 0.25 half integral — 120 C for 48h with N2 d A=3.12E+00 nm half integral — 120 C for 60h with N2 _d A=3.49E+00 nm half integral — 120 C for 90h with N2 _d A=4.27E+00 nm half integral The half concentration point is taken as depth of film in the simulation. The experimental data is then overlaid on it 240-220 E 200 PAV007(48) AES021(60) — theoretical



Nitrogen is then injected at 120 °C.

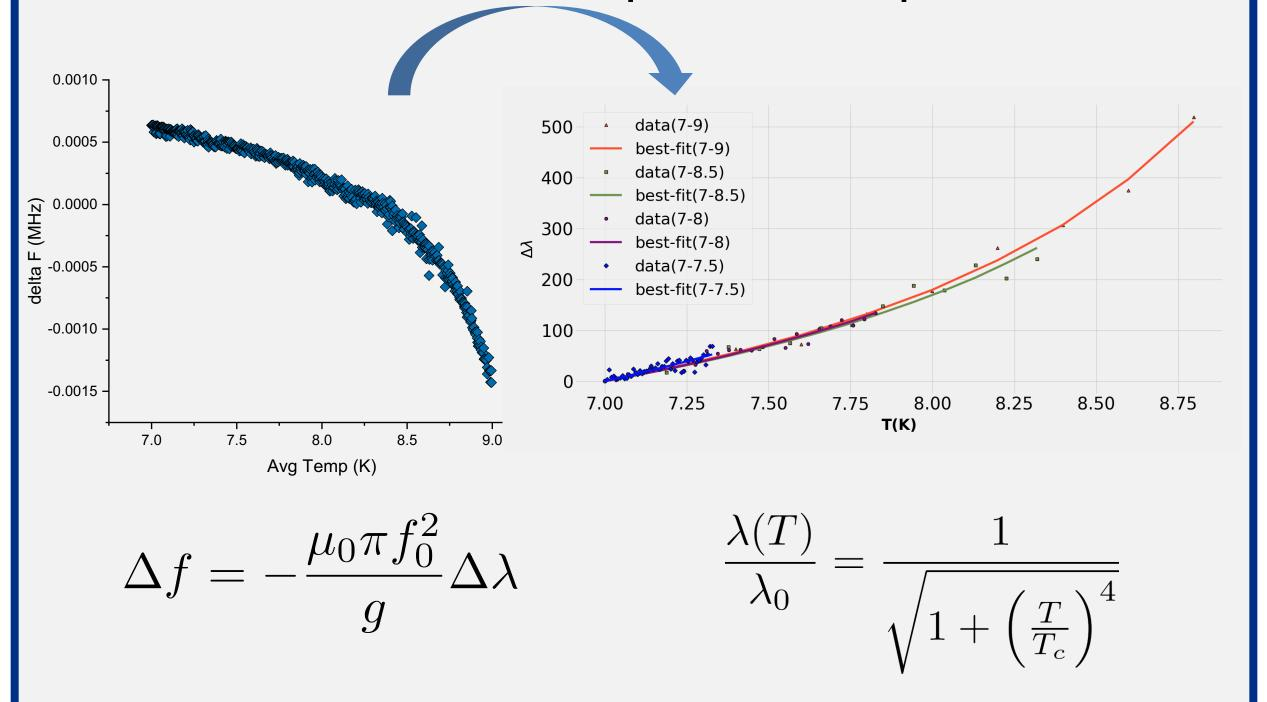
Kubo's Model

For theoretical analysis, we use a Superconductor-Superconducting substrate model proposed by Takayuki Kubo.

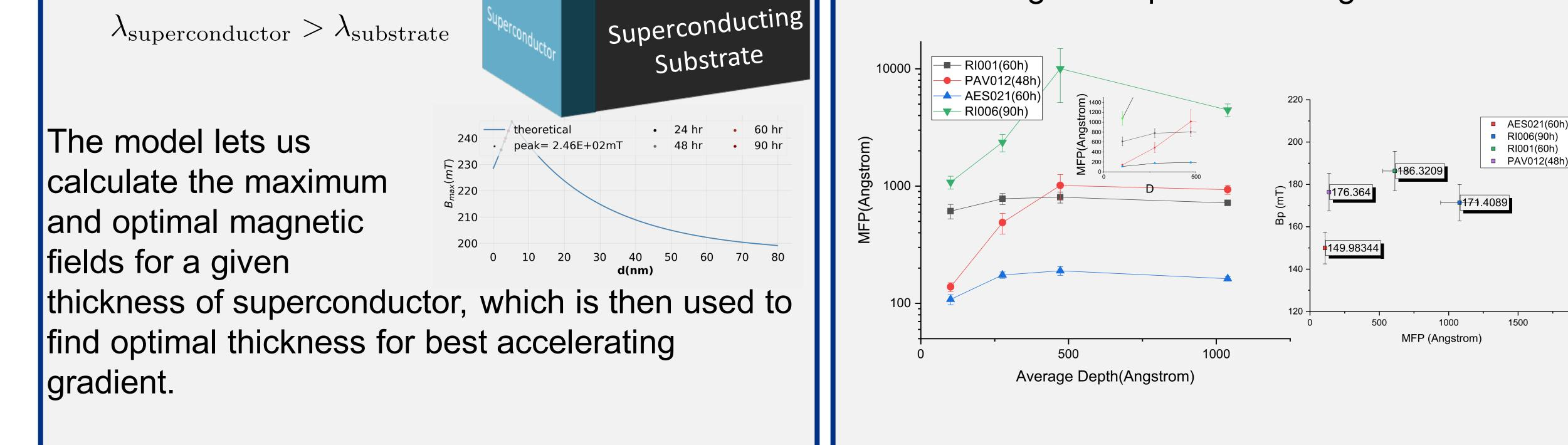
Nb surface after the low-temperature nitrogen infusion has a depth-dependent penetration depth which can be described by an S-S bilayer with a thin dirty Nb and a clean Nb substrate as the simplest model.

$\lambda_{\text{superconductor}} > \lambda_{\text{substrate}}$

~4800% increase in computational speed.



The BCS fit of this data lets us extract parameters like mean free path (MFP), which are useful for characterizing the superconducting material.



----- Chamber pressure

—— Cavity temperatur

120 °C, 48 h with N2 at 25×10-3 Torr

800 °C, 3 h in UHV

Conclusions

An efficient software for BCS theory based data analysis was developed. This allowed for:

Effortless handling of bulk data.

~4800% increase in computational speed.

The MFP at surface and the N₂ concentration profile was used to compare the maximum quench field achieved in N-infused cavities with a theoretical model.

Predicted quench field values were higher than what experimentally measured. Such a discrepancy can be explained by:

- Local defects in the cavity limiting the gradient.
- The model being developed in the London limit.
- Simulating diffusion profiles with only one

diffusion constant from concentration profile at 48 hours.

I'd like to thank my mentor, Mattia Checchin, and the Lee Teng program administrator, Peter Garbincius, for their mentorship and support, and Oleksandr Melnychuk for help during VTS testing.

[1] Kubo, T. "Multilayer coating for higher accelerating fields in superconducting radio-frequency cavities: a review of theoretical aspects." Superconductor Science and *Technology* 30, 023001 (2017). [2] Halbritter, J. "On the penetration of the magnetic field into a superconductor." Z. Physik 243, 201–219 (1971).









