
# FC Endwall cart options comments

Thomas Kutter, LSU

## **Temporary Storage**





#### Roller bases:

- Mount to module while in horizontal position
- Very quick mounting with wing nuts

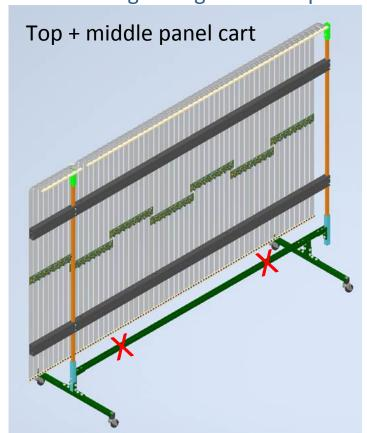
2"x2" channel

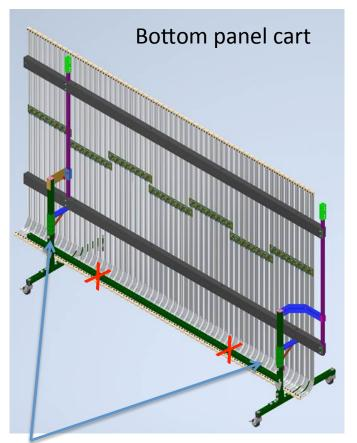
## **Alternate Design**

<u>Motivation</u>: avoid interference with APAs during installation → move wheels inwards

Comment: remove middle connection bar to keep carts more universal (5100 vs 5200),

lightweight and simple






Height adjustable features

Comment/question: Why is height adjustment needed?

Hanging panels are adjustable via winch/crane.

Probably don't need lower support features below FRP box beam (lower blue arm).

#### **Temporary Storage – Bottom Panel**



#### Roller bases:

- Same as for all other panels
- Add additional extensions
  - Specific for each side


# **Left Extension**








# **Right Extension**





## **Right Extension**

suggested new configuration

right extension

