


中國科學院為能物現研究所 Institute of High Energy Physics Chinese Academy of Sciences



The 20 inch MCP-PMT R&D in China

Sen Qian, On Behalf of the Workgroup

Institute of High energy Physics, Chinese Academy of Science qians@ihep.ac.cn



CPAD Instrumentation Frontier Meeting 2016 : NEW TECHNOLOGIES FOR DISCOVERY II

8-10 October 2016 California Institute of Technology

US/Pacific timezone

Outline

> 1. The JUNO and MCP-PMT;

2. The new design of the MCP-PMT prototypes;

the 4 π design; the 8 inch prototypes; the 20 inch prototypes;

> 3. The High PDE MCP-PMT—2015;

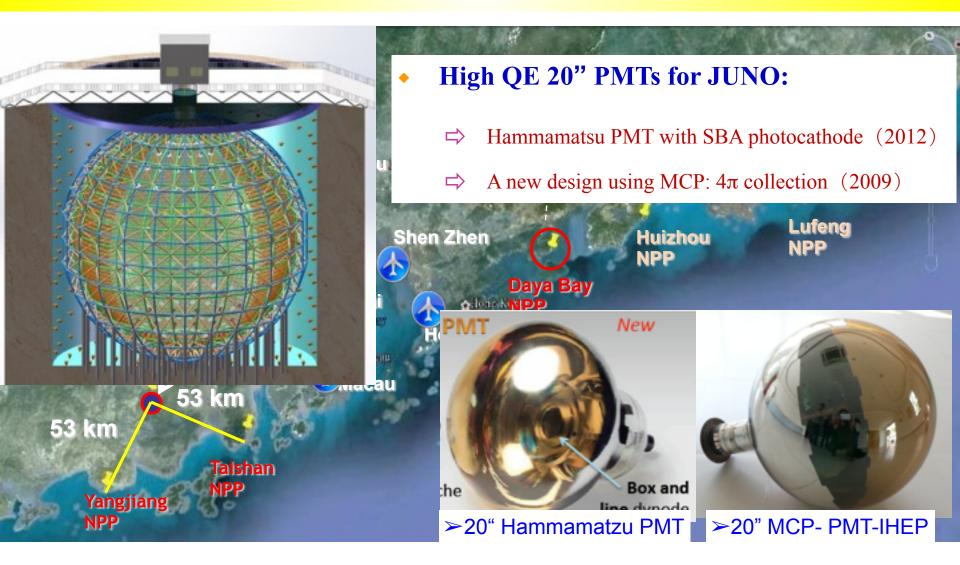
the The performance of the 20 inch prototypes;

> 4. The Special Behaviors of the MCP-PMT;

the High CE; The large TTS; the aging behaviors;

> 5. The PMT purchase of JUNO

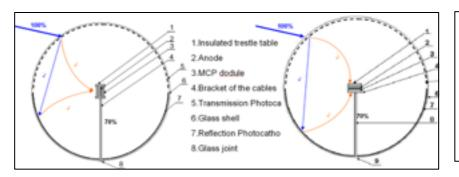
> 1. The JUNO and MCP-PMT



Requirement: High QE 20 inch PMT;Good SPE detection capability;Wide dynamic range;Low radioactive background;More than 20 years lifetime;Can withstand 0.4MPa Pressure;> 20000 pieces;
2009: Design; 2011: Collaboration; 2012: DayaBay result; 2013: JUNO


2. The new design of the MCP-PMT prototypes;

The researchers (Microchannel-Plate-Based Large Area Photomultiplier Collaboration (MLAPC)) in IHEP designed a new type of MCP-PMT for **JUNO** (Jiangmen Underground Neutrino Observatory)

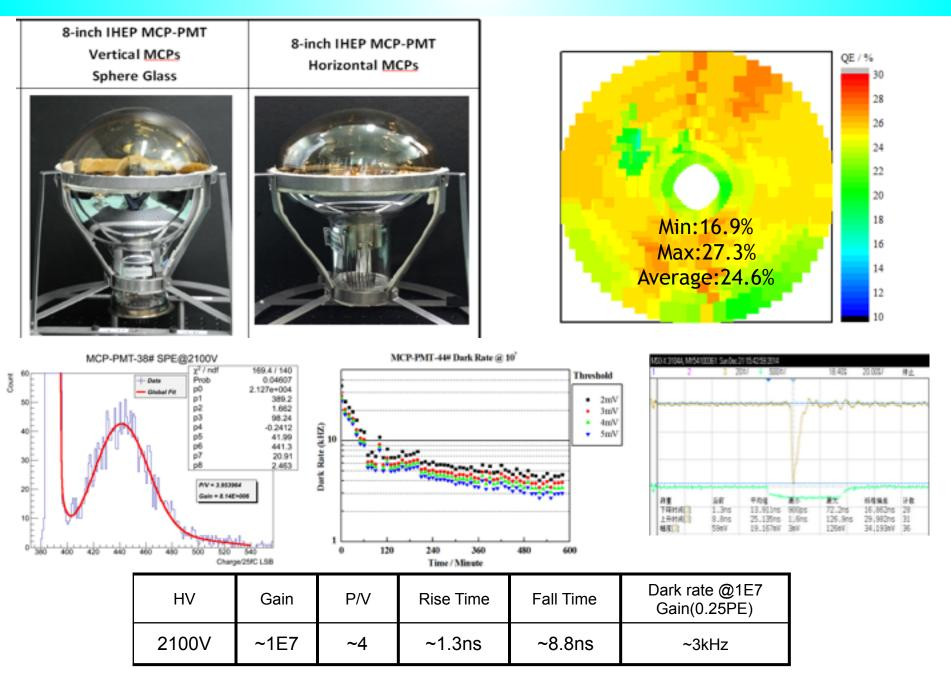


The small MCP unit instead of the large Dynode, the transmission and reflection photocathode were assembled in the same glass shell to form nearly 4π photocathode effective area to enhance the efficiency of the photoelectron detecting.

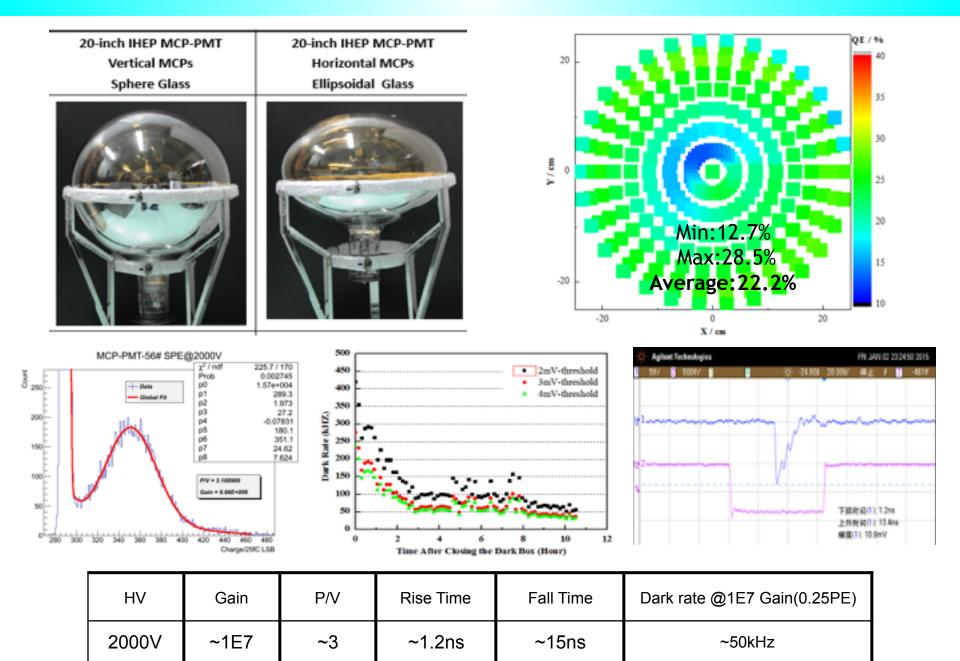
2009: the design of the MCP-PMT;
2010~2011: 5"MCP-PMT prototype without SPE;
2012: 8"MCP-PMT prototype without SPE;
2013: 8"prototypes with normal performance;
2014: 20" prototypes with normal performance;
QE ~ 25%@410nm; CE ~ 60%; P/V of SPE> 2.0;
2015: 20" prototypes with HDE performance;
QE ~ 26%@410nm; CE ~100%; P/V of SPE> 3.0;
2016: for the high QE improvement.




2.1 8"prototypes with normal performance--2013



2.2 20"prototypes with normal performance--2013

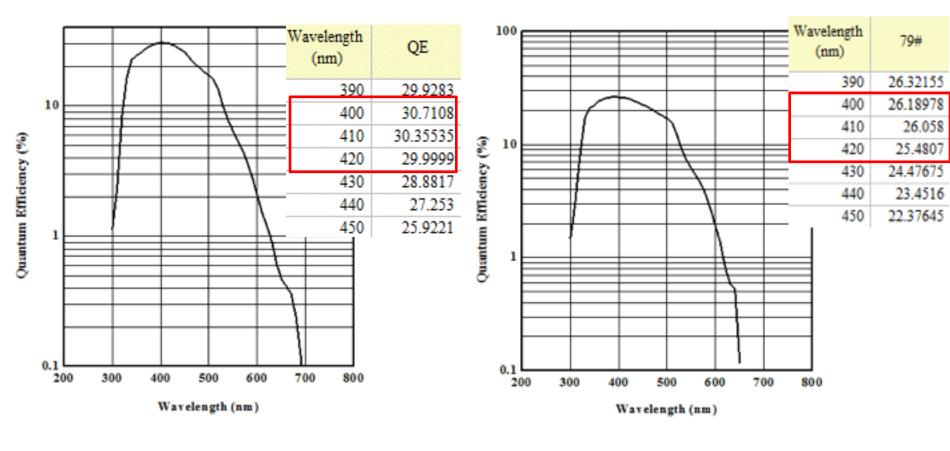


> 3. The High PDE MCP-PMT--2015



> 3.1 The QE of the Photocathode

20 inch Prototype	R12860	MCP-PMT
QE@410nm	~30%	~26%

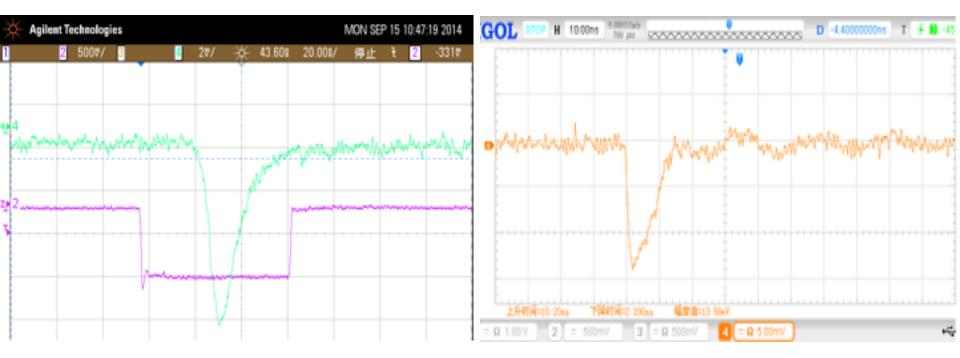


Hamamatsu R12860

MCP-PMT

3.2 Waveform of the Prototype

	Rise Time	Fall Time
R12860	~6.7ns	~17.7ns
MCP-PMT	~2.2ns	~10.2ns



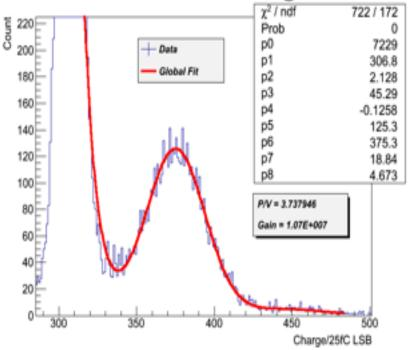
Hamamatsu R12860

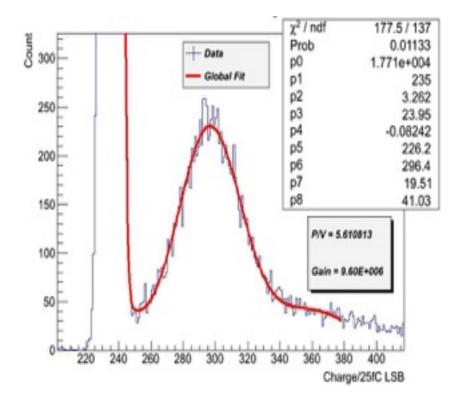
MCP-PMT

3.3. The SPE of the Prototype;

	HV	Gain	P/V
R12860	1650V	~1.1E7	~3.7
MCP-PMT	1930V	~9.6E6	~5.6

Hamamatsu R12860-ZB8240 SPE@1650V



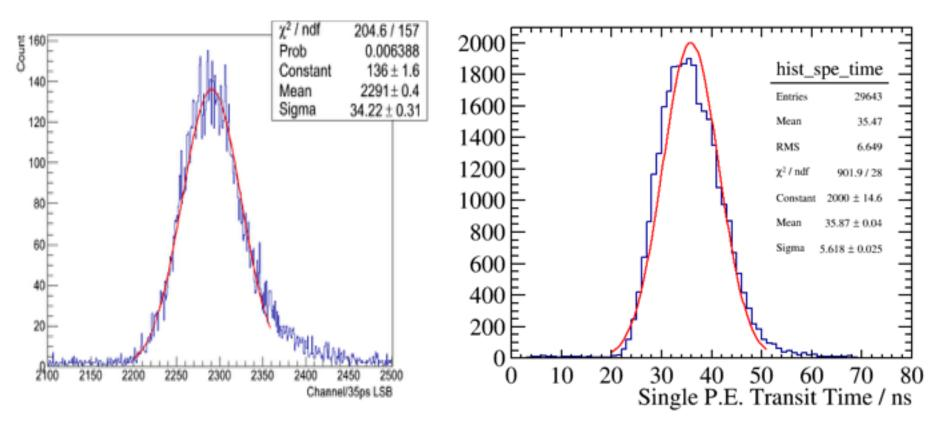


MCP-PMT

Hamamatsu R12860

3.4. The TTS of the Prototype;

	HV	Gain	TTS @ top center
R12860	1650V	~1.1E7	~2.8ns
MCP-PMT	1930V	~9.6E6	~12ns

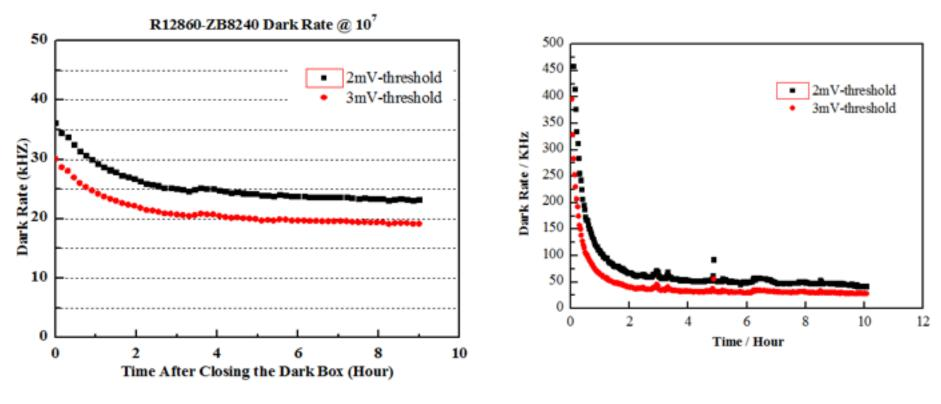


Hamamatsu R12860

MCP-PMT

3.5. The Dark count of the Prototype;

	HV	Gain	Dark rate @ 0.25PE
R12860	1650V	~1.1E7	~25kHz
MCP-PMT	1930V	~9.6E6	~ 30kHz

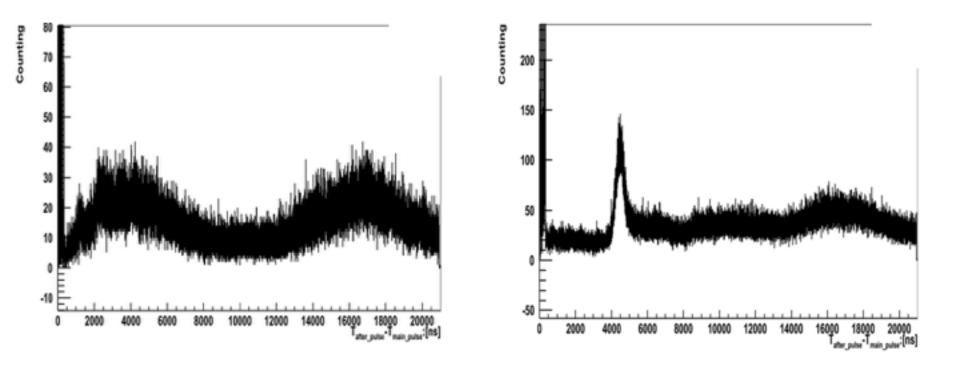


Hamamatsu R12860

MCP-PMT

3.6. The After Pulse Rate of the Prototype

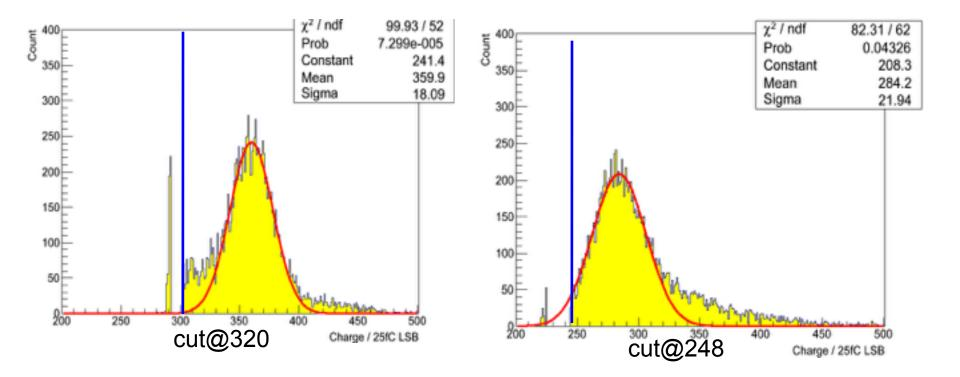
	Time distribution	After Pulse Rate
R12860	4us, 17us	10%
MCP-PMT	4.5us	2.5%



MCP-PMT

Hamamatsu R12860

	HV	Gain	Relativity PDE
R12860	1650V	~1.1E7	100%
MCP-PMT	1930V	~9.6E6	110%



Hamamatsu R12860

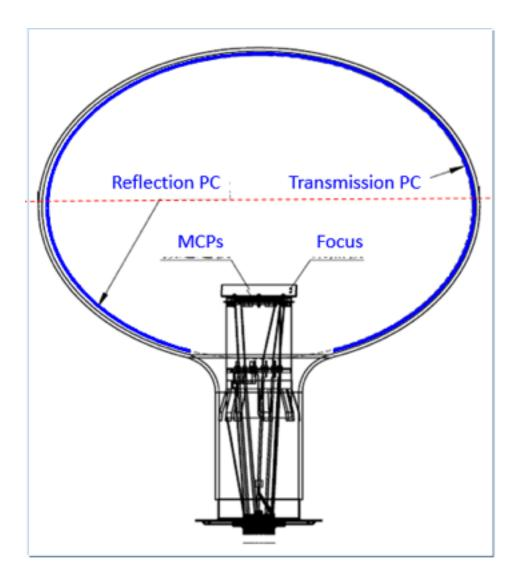
MCP-PMT

3.8 The performance of the 20 inch prototypes

Characteristics	unit	MCP-PMT (IHEP)	R12860 (Hamamatsu)
Electron Multiplier		МСР	Dynode
Photocathode mode		reflection+ transmission	transmission
Quantum Efficiency (400nm)	%	26 (T), 30 (T+R)	30(T)
Relativity Detection Efficiency	%	~ 110%	~ 100%
P/V of SPE		> 3	> 3
TTS on the top point	ns	~12	~3
Rise time/ Fall time	ns	R~2 , F~10	R~7 , F~17
Anode Dark Count	Hz	~30K	~30K
After Pulse Time distribution	us	4.5	4, 17
After Pulse Rate	%	3	10
Glass		Low-Potassium Glass	HARIO-32

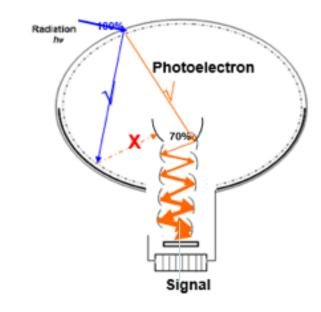
4. The Special Behaviors of the MCP-PMT

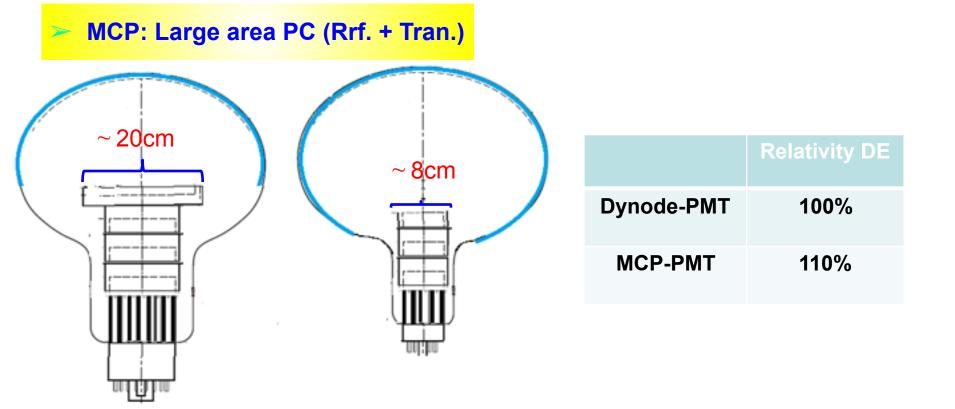
4.1. The Transmission + Reflection QE of the Photocathode



Good situation:

- \rightarrow Improve the total QE;
- → Improve the Detection Efficiency;
 Bad situation:
- → Larger Dark count;
- \rightarrow larger TTS;




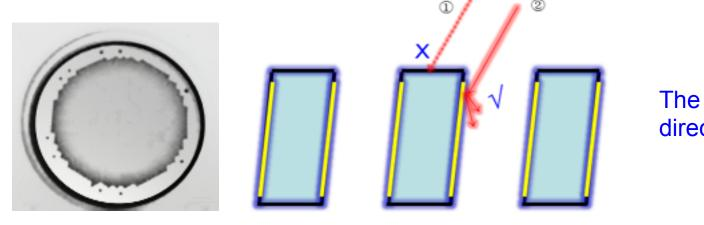


Dynode: A mesh covering the dynode



MCP: Special MCP for CE~100%





CE = 60%

The p.e. into the channel directly ~60%

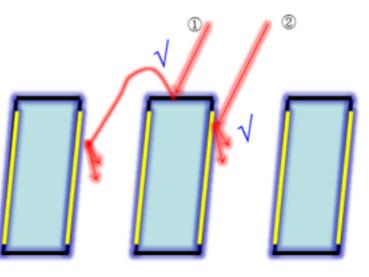


The Diameter of the MCP: **33mm; 50mm;** The Diameter of the Hole: **6um; 8um; 10um; 12um;** The Inclined Angle: **0°**; **8°**; **12°**;

The Open Area Ratio: 60%; 77%;

The Depth of output electrode:.....

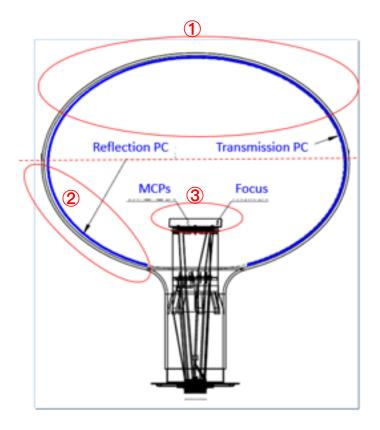




CE = 100%

The p.e. into the channel directly \sim 70% The p.e. from the electrod indirectly \sim 30%

4.2 Why the TTS is large?



The prototype

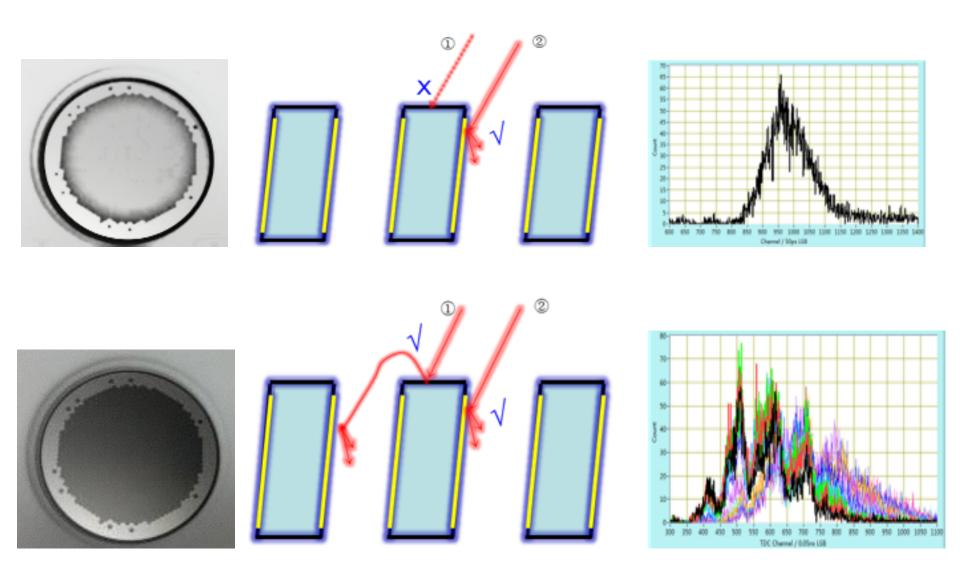
- --> with Trans. + Ref. PC for better QE;
- --> with special MCP for better DE;
- But the TTS will be worse!

The p.e. from where? -->the Transmission Photocathode -->the Reflection Photocathode The p.e. to where? -->to the channel of MCP directly -->to the electrode and then reflect to the MCP channel indirectly

The contribution to the TTS

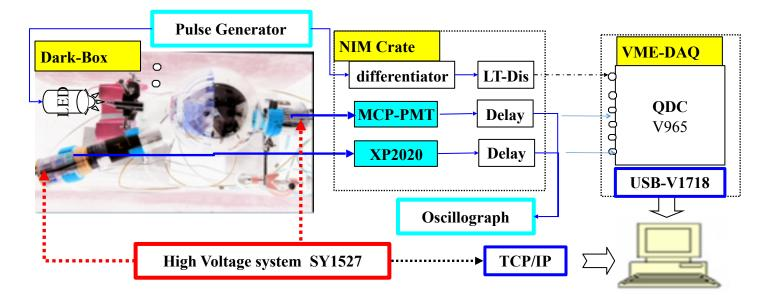
- ①The distance between the PC to the MCP;
- = = By adjusting the Electronic optical focusing
- (2) The difference between the Trans. & Ref. PC;
- = = No way to adjusting; (for better QE)
- ③ The second electron emission part of the MCP;
- = = No way to adjusting; (for better DE)


2.2.3 The second electron emission part of the MCP (channel or electrode);



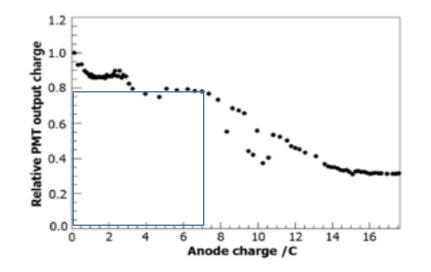
With the contribution of the second electron from the electrode (40%), the spectrum of the TTS present several peaks, which made it's TTS worse.

4.3 The aging behavior of the Prototype;

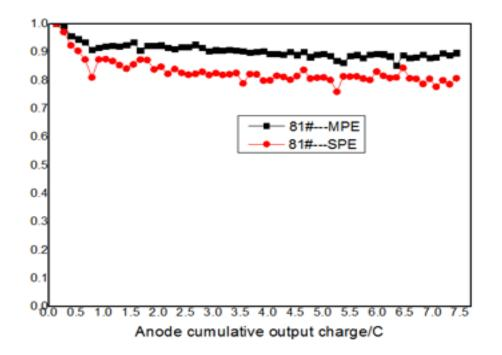




- > 2inch XP2020 (Reference PMT)
- ----Monitoring the stability of the light and electronics.
- > 20inch MCP81 (Test PMT)
- ----Monitoring the SPE; ----> the stability of Gain
- ----Monitoring the MPE (~1000p.e.) the stability of Gain
- ---Monitoring the pedestal; the stability of electronics;



8" MCP-PMT in 2014 with ~1000p.e.
enhanced aging test,
the Gain of the PMT changed to
80%@7C@1X10^7 with MPE;



20" MCP-PMT in 2016 with ~1000p.e.
enhanced aging test,
the Gain of the PMT changed to
90%@7C@1X10^7 with MPE;

The aging behavior of the MCP better than before.

> 5. The PMT purchase of JUNO

Dynode-PMT- 20" from Hamamastu


MCP-PMT- 20" from NNVT



15k MCP-PMT (75%) Contract for JUNO Signed with NNVT on Dec.16, 2015



Prototypes: Successful 8" and 20" prototypes with normal performance;



We could successfully produce the 8 / 20 inch MCP-PMT prototype for good SPE and QE And better for CE of the MCP; Uniformity of CE, QE, TTS, we also try to improve our design of the prototype.

Thank! 谢谢!

Thanks for your attention! Any comment and suggestion are welcomed!

Welcome to Kaiping