Spectroscopic Roadmap

Kyle Dawson University of Utah

Cosmic Visions Workshop Lawrence Berkeley National Laboratory November 14, 2017

Outline

- Background and Motivation
- Possible Path for Spectroscopic Programs
- Challenges and Complementarity to Small Programs

DESI in 2024

- Will have completed 14,000 sqdeg spectroscopic survey
- •Spectra of ~30M objects
 - Primary science of BAO to z<3.5
 - Redshift space distortions, full-power, etc.
 - Redshifts for subsample of LSST sources
 - Possible cross-correlation calibration of photo-z
- Very capable instrument in 2024
 - Low redshift, magnitude-limited sample?
 - New sample of targets at high redshift?
 - Supplemental LSST spectroscopy?

LSST in 2024-2032

- Designed to meet cosmology goals independent of supplemental data
- Potential to enhance LSST astronomy and cosmology beyond core goals with comprehensive spectroscopy
- Cosmology drivers for spectroscopy
 - Transient science
 - Evolution of structure
 - Dark matter and gravity
 - Photo-z training
 - Galaxy clusters
 - Strong lens systems

Recommendation for Wide-field Spectroscopy

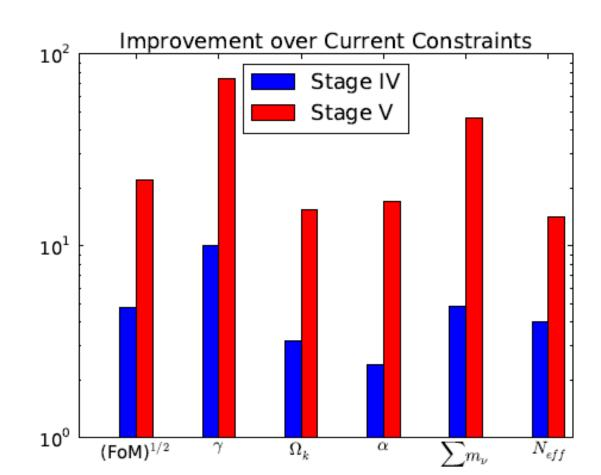
- Consistent across multiple studies
 - Kavli, Cosmic Visions, Elmegreen
- Motivated by enhancement of LSST science
 - 8m-class telescope
 - DESI-like resolution
 - DESI-like wavelength coverage at minimum
 - Extension to 1.3-1.5 microns desirable
 - Minimum field of view 20 arcmin; >1 degree preferred
 - High multiplexing, >2500x
- What is appropriate timeframe?
- •6-meter or 30-meter as alternative?

Scope and Budget for Coordinated LSST Spectra

- •\$5-10M: Upgrade DESI in North or move to Blanco
- •~\$40M: Clone DESI for Blanco in Chile
- •~\$75M: Provide new instrument for existing or planned (e.g. MSE, TMT, GMT) telescope
- \$125-150M: New Magellan clone and instrument
- \$250-500M: New instrument on new 8-11-meter telescope in Chile (requires multi-agency and international collaboration)
- Note: DESI is 10 years from conception to survey. Expect delivery time to scale with complexity.

Dedicated Spectroscopic Program in 2032

- Following DESI and LSST: Possible for major advances in standard cosmological model from massive spectroscopic program
- Illustrative and optimistic: need specific constraints for spectroscopic survey
- Not shown here: follow-up surprises from Stage-IV



Modes Available After DESI

- 20k/sqdeg galaxies to z<1.75
 - 200M modes with new sample
 - Access non-linear regime
 - kmax=0.38 (z=0.5); kmax=0.6 (z=1.5)
- 20k/sqdeg galaxies at 1.75<z<3.25
 - 150M modes with new sample
 - New BAO, kmax=0.36 (z=2), kmax=0.47 a(z=3)
- 40k galaxies/sqdeg \rightarrow full power spectrum to kmax=0.35 and z<3.25

Redshift	kmax	Modes (Millions)	N (per sqdeg)	N (nonlinear)
0.25 <z<0.75< td=""><td>0.19</td><td>1.75</td><td>500</td><td>2000</td></z<0.75<>	0.19	1.75	500	2000
0.75 <z<1.25< td=""><td>0.25</td><td>7.37</td><td>1500</td><td>6000</td></z<1.25<>	0.25	7.37	1500	6000
1.25 <z<1.75< td=""><td>0.30</td><td>17.47</td><td>3000</td><td>12000</td></z<1.75<>	0.30	17.47	3000	12000
1.75 <z<2.25< td=""><td>0.36</td><td>31.97</td><td>4000</td><td></td></z<2.25<>	0.36	31.97	4000	
2.25 <z<2.75< td=""><td>0.41</td><td>50.67</td><td>6000</td><td></td></z<2.75<>	0.41	50.67	6000	
2.75 <z<3.25< td=""><td>0.47</td><td>73.33</td><td>7000</td><td></td></z<3.25<>	0.47	73.33	7000	
3.25 <z<3.75< td=""><td>0.53</td><td>99.75</td><td>9000: extremely difficult</td><td></td></z<3.75<>	0.53	99.75	9000: extremely difficult	

Spectroscopy of a Billion Objects

- DESI science reach still not statistically limited
 - Lack mixed bias tracers and high density sampling at high redshift
 - Room to improve RSD at small scales (k>0.2)
- Statistics for future optical spectroscopic survey
 - More modes to explore
 - Can increase mix of tracer bias
 - Measure clustering to non-linear scales at z<1.5
 - Measure clustering to linear scales at 1.5<z<3.25
- Can now probe z>2.1 Lyman-alpha forest with LBGs (e.g. Lee et al. 2017)
- Galaxy evolution and Milky Way science drivers to reach 1B spectra
 - e.g. ESO Future of Multi-Object Spectroscopy Working Group Report
 - <u>https://arxiv.org/ftp/arxiv/papers/1701/1701.01976.pdf</u>
- Consider comprehensive program to saturate information content through clustering to z=3.25 in tandem with galaxy science/stellar spectroscopy

A Family Tree for Spectroscopy Imaging



SDSS 2.5m, 7 deg^2 FOV



HSC, Subaru 8.2m, 1.5 deg^2 FOV

Spectroscopy

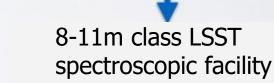


SDSS 2.5m, N=1000




DESI, Mayall 4m, N=5000



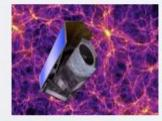




Billion Object Apparatus



LSST 6.5m (effective), 9.5 deg^2 FOV



Euclid 1.2m (space), 0.5 deg² FOV

WFIRST 2.4m (space), 0.34 deg^2 FOV





DECam, Blanco 4m,

Possible Path for Spectroscopy

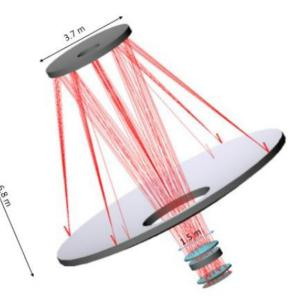
- The roadmap!
 - DESI → DESI-II → LSST-coordinated spectroscopic facility → Dedicated spectroscopic survey facility
 - Continuous coverage
 - Shared technologies
- DESI-II
 - Pursue new clustering regimes
 - Cover subset of immediate LSST needs in 2024-2026 timeframe
- Dedicated facility for LSST spectroscopy
 - Instrument with ~5000-fiber spectrograph
 - Coordinate with LSST imaging over final 5-6 years
 - Pursue multiple cosmology/astronomy programs
 - Instrument spectrographs with IR coverage
 - Generalize design for upcoming large telescope for massive multiplexing
- Billion Object Apparatus
 - Inherit telescope and/or spectrographs from LSST spectroscopic program
 - Massive upgrade to 50k-100k fiber spectrograph at completion of LSST
 - Dedicated spectroscopic survey to z<3.5

Achieving the Multiplex Limit

- Traditionally, 'survey etendue' $\mathsf{A}\Omega$ is defined as the product of telescope collecting area and FOV
- At high density surveys, more appropriate metric is related to multiplex factor
 - As long as the surface density of fibers is less than the surface density of targets, optimize the product of telescope area and number of fibers: A*N
- Target density to achieve Stage V is ~40k/sqdeg
- DESI fiber density is ~700/sqdeg with 6 millimeter patrol radius

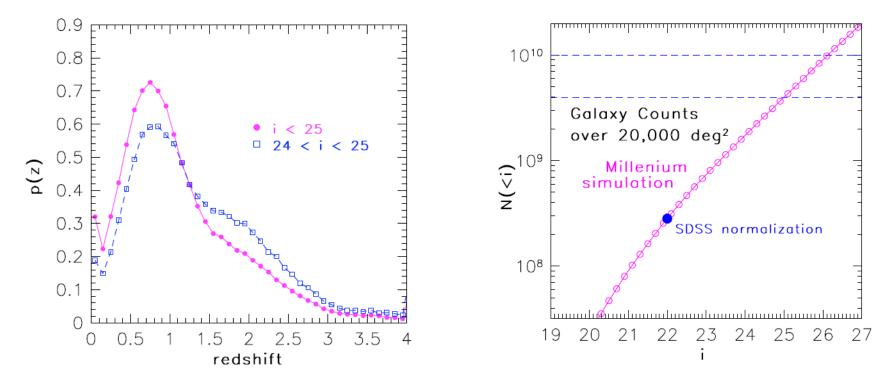
Possible Telescope Design

- Design for Cass focus on 10-m class telescope
 - "Fiber Design" Pasquini et al., 2016
- 2.5 degree diameter FOV (4.9 sqdeg)
- F/3 beam
 - 145 micron/arcsec platescale
 - Well matched to SDSS fibers (180 micron diameter)
- 1.3 meter focal plane diameter
 - 2.6X DESI focal plane area
 - Well-matched to LSST spectroscopic facility
 - Could host 13,000 fibers using DESI positioners
 - Increase to 50,000 fibers if decrease patrol radius from 6→3 millimeter
- 50,000 fibers over 4.9 sqdeg
 - Goal of 40k targets/sqdeg
 - Require average 4 visits per coordinate
 - ~12,000 observations for 14,000 sqdeg
- See also MSE discussion in parallel session



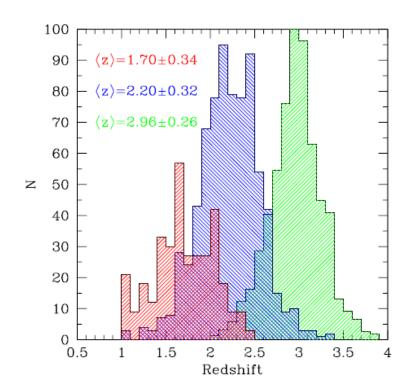
Magnitude Limited Sample

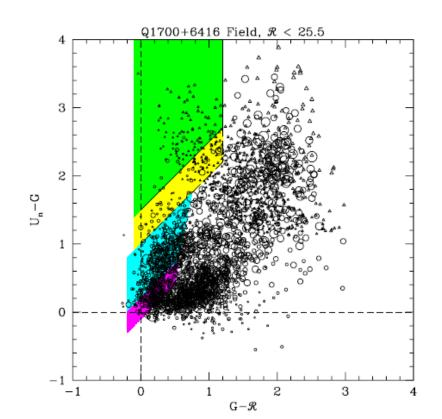
- VVDS survey at i<22.5 with 8m class telescope
 - Better spectral resolution and wavelength coverage required
- Magnitude-limited sample favors z<1.0, saturate low-z modes
- Tune magnitude limit to desired number density
 - 15k/sqdeg at i<22.0
 - 20k/sqdeg at i<22.5
- Need fainter targets and color selection to sample z>1



Sample selection (1.0<z<3.25)

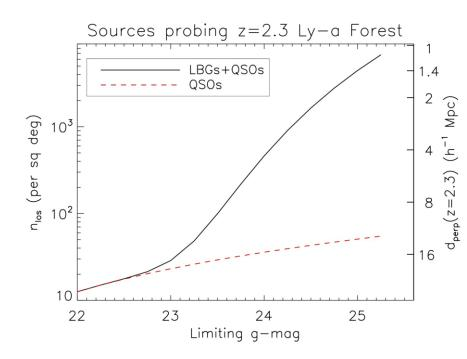
- Prior galaxy science programs \rightarrow star forming samples with 10-m telescope
- e.g. Steidel et al, LRIS on Keck I
 - Lyman-break galaxies selected on (U-G) versus (G-R)
 - R=1000
 - Redshifts from UV interstellar lines
 - 1.5 hour exposures
- Revisit redshift distributions for r<24.5

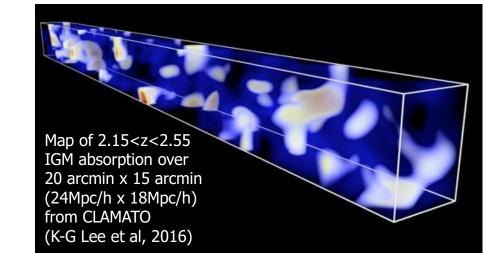




Lyman-alpha Absorption Tomography at z>2

- Likely too few direct tracers at z>2 to reach kmax goal
- ~2500 sightlines per sq deg at r < 24.5
- Sightline separations of 2-3 Mpc/h → full 3D mapping down to non-linear scales through IGM absorption
- K-G Lee et al 2014 showed that S/N = 2-3 per angstrom sufficient for tomographic reconstruction
- Ongoing CLAMATO survey over 1 sq deg on Keck-I/LRIS
 - (http://clamato.lbl.gov)
 - 2hr exposure for r<24 → S/N~2 per angstrom in 0.7" seeing





Challenges & Complementarity to Small Programs

- Science drivers
- Target selection and spectral quality
- Instrumentation
- Partnerships and timescale

Science Drivers

- DESI and DESI-II
 - What will r<19.5 program reveal about small-scale clustering?
 - What will be limits of LRG/ELG/quasar programs at z>0.4?
 - What is optimal use for DESI in 2024?
- Coordinated LSST Spectroscopy
 - What is scope of full spectroscopic portfolio, including astronomy?
 - Over what timescale is spectroscopy needed?
- Dedicated Spectroscopic Survey
 - Spectroscopic program needs cosmological model space beyond mode-counting.
 - Need theoretical infrastructure for small scales and higher-order statistics (Dark energy figure of merit obsolete by 2030)
 - Combination of numerical work and analytical models for scales <10 Mpc
 - Novel probes and other measurement techniques to consider?
- Simulations, theory, and new windows can all be pursued now with an impact for spectroscopic surveys on much longer time scales

Target Selection and Spectral Quality

- Coordinated LSST Spectroscopy
 - What resolution and wavelength coverage is needed for astro/cosmo
 - What exposure depths are required?
 - What is best fit of aperture and multiplexing? Is it well-matched to 50k fiber upgrade?
- Dedicated Spectroscopic Survey
 - Approximate selections presented for proof of concept
 - How to optimize low redshift selection?
 - How to optimize high redshift selection?
 - What resolution and exposure depth required to reach desired completeness?
- Requires continued observation with next-generation facilities such as PFS and MSE

Instrumentation Challenges

- IR coverage essential to explore high redshift
 - [OII] visible to z<2.5 with 3500<lambda<13,000 \AA
 - New germanium CCD's being developed at Lincoln Labs/LBNL
- Multiplexing
 - Increase number and density of fibers in focal plane
 - Are fibers and positioners most appropriate?
- Scale production of spectrographs for tens of thousands of fibers
 - How to build, test and maintain ~100 spectrographs
 - Gain efficiency with more dense sampling on CCD
- Ground layer adaptive optics
 - Simulated studies of HST imaging reveal optimal sensitivity for high z galaxies around 0.6" seeing
- Potential for new technology development now toward any of these goals

Programmatics

- Coordinated LSST spectroscopy well-motivated but nearing state of urgency
 - Decadal survey concludes in 2020, leaving only three years to beginning of LSST
- How to define cosmological drivers for Stage V before Stage IV begins?
 - Theory not developed to match possible survey scope
 - Need updated Dark Energy Task Force
- US Partners
 - Being discussed in DOE Cosmic Visions
 - Science beyond cosmology \rightarrow NSF + NASA
- Global partners essential

Summary

- Spectroscopic potential exists beyond DESI in series of staged experiments
- Challenges to long term spectroscopic program include timing, theoretical framework, and technology developments
- This workshop
 - Long-term strategy for spectroscopy
 - Short term programs to enhance LSST, DESI, and long term vision