

**Accelerator Physics Center** 

## SIMULATION AND VERIFICATION OF DPA IN MATERIALS

## N. Mokhov, I. Rakhno, S. Striganov Fermilab

Workshop on Applications of High-Intensity Proton Accelerators Fermilab October 19-21, 2009

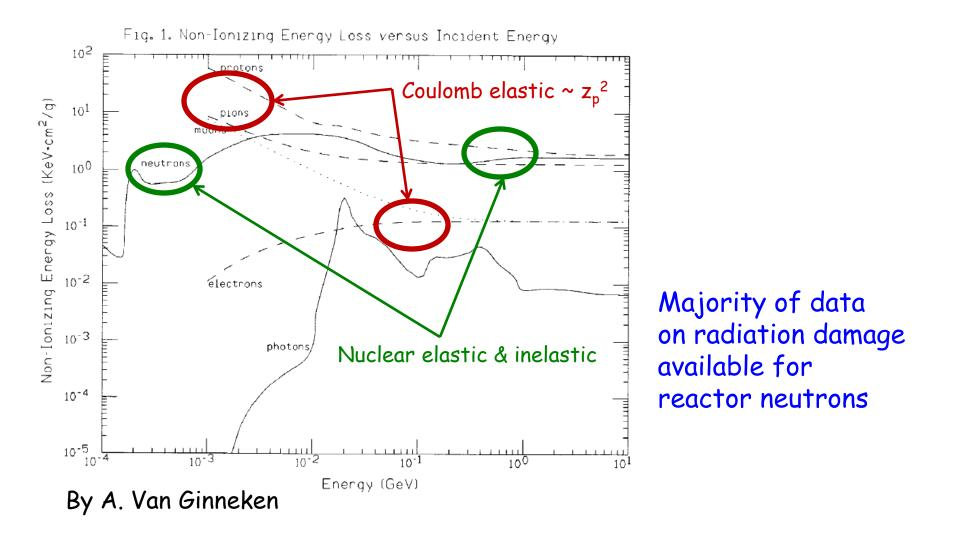
- Radiation Damage by High-Intensity Beams
- DPA Model in MARS15
- Verification for Proton and Heavy Ion Beams
- BLIP Tests at 0.165 GeV for 0.7-MW 120-GeV LBNE
- Summary

#### Introduction


Radiation damage is displacement of atoms from their equilibrium position in a crystalline lattice due to irradiation with formation of interstitial atoms and vacancies in the lattice. Resulting deterioration of material (critical) properties is measured – in the most universal way – as a function of displacements per atom (DPA).

DPA is a strong function of projectile type, energy and charge as well as material properties including its temperature. The phenomenon becomes very serious for high-intensity beams especially for high-charge heavy ions  $(~z^2)$ , being identified, for example at FRIB and FAIR, as one of the critical issues, limiting lifetime of targets to as low as a few weeks.


## DPA/NIEL vs Particle Type and Energy in Silicon



## Nick Simos' Rad. Damage Studies at BLIP for LHC



Graphite





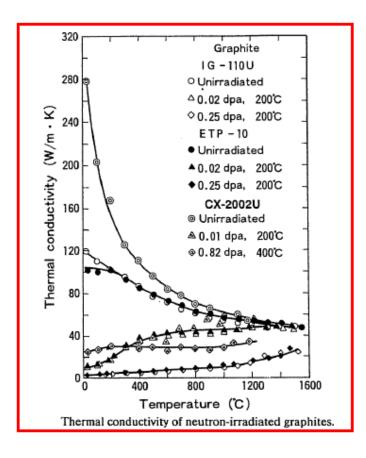
A threshold exists on carbon composites and graphite (fluence ~10^21 p/cm2)

AHIPA Workshop, Fermilab, October 19-21, 2009

DPA - N.V. Mokhov

#### Neutron Data and Findings at BLIP

#### Reactor data



100-200 MeV protons at BLIP

Glidcop in both axial and transverse directions sees 40% reduction at ~1 dpa.

3-D CC (~ 0.2 dpa) conductivity reduces by a factor of 3.2.

2-D CC (~0.2 dpa) measured under irradiated conditions (to be compared with company data).

Graphite (~0.2 dpa) conductivity reduces by a factor of 6.

#### DPA Model in MARS15 (1)

A primary knock-on atom (PKA), created in elastic particle-nucleus collisions, can, in turn, generate a cascade of atomic displacements, energy permitting. This is taken into account via damage function, v(T). Number of atomic displacements per target atom (DPA) and per unit particle fluence:

$$\sigma_d(E) = \int_{T_d}^{T_{\text{max}}} \frac{d\sigma(E,T)}{dT} \nu(T) dT$$

where E is kinetic energy of projectile, T is kinetic energy transferred to the recoil atom,  $T_d$  is the displacement energy, and  $T_{max}$  is the highest recoil energy according to kinematics.

Modified Kinchin-Pease damage model:

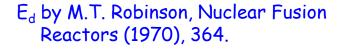
v(T) = 
$$\begin{bmatrix} 0 & (T < T_d) \\ 1 & (T_d \le T < 2.5T_d) \\ k(T)E_d/2T_d & (2.5T_d \le T) \end{bmatrix}$$

where  $E_d$  is "damage" energy available to generate atomic displacements by elastic collisions.  $T_d$  is irregular function of atomic number (~40 eV). At recoil energies above  $2.5T_d$  the damage function, v(T), reveals some growth with T.

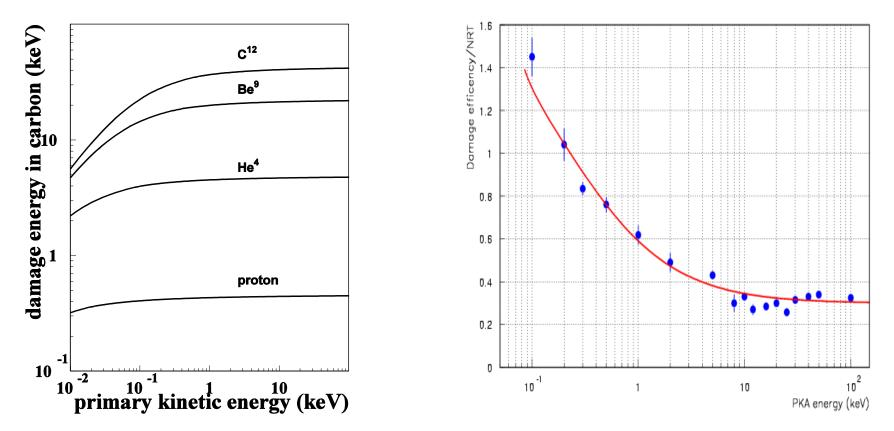
The *displacement efficiency*, **k(T)**, is introduced as a result of simulation studies on evolution of atomic displacement cascades [J. Nucl. Math. **276** (2000) 22]. Weak dependence on target material and temperature.

AHIPA Workshop, Fermilab, October 19-21, 2009

#### DPA Model in MARS15 (3)



K (T) by R.E. Stoller, J. Nucl. Mat., 276 (2000) 22. Curve by G.I. Smirnov.



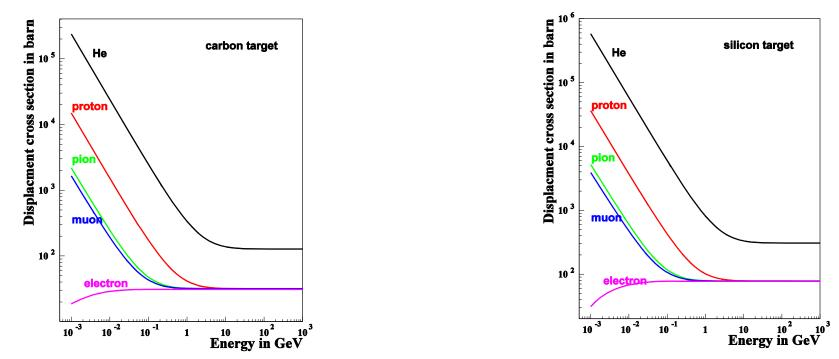
# For electromagnetic elastic (Coulomb) scattering, Rutherford cross section with Mott corrections and nuclear form factors are used.

AHIPA Workshop, Fermilab, October 19-21, 2009

DPA - N.V. Mokhov

## DPA Model in MARS15 (4)

#### Displacement cross section due to Coulomb scatternig



All products of elastic and inelastic nuclear interactions as well as Coulomb elastic scattering (NIEL) of transported charged particles (hadrons, electrons, muons and heavy ions) from 1 keV to 10 TeV contribute to DPA in MARS15 model.

## Other DPA-Capable Codes

- 1. SRIM/TRIM: Kinchin-Pease model for quick DPA calculations
- 2. PHITS: Lindhard-Robinson model in full Monte-Carlo
- 3. MCNPX: uses damage cross-sections (Monroe Wechsler and Marvin Barnett) as flux multipliers to obtain DPA

#### DPA Calculation Comparison: 1-GeV p onto 3-mm Iron

| Code    | SRIM*    | PHITS*   | MCNPX*   | MARS15   |
|---------|----------|----------|----------|----------|
| DPA/pot | 1.18e-22 | 2.96e-21 | 3.35e-21 | 8.73e-21 |

Beam area: 1 cm<sup>2</sup>. (\*) Courtesy Susana Reyes

#### MARS15: Physics process contribution (%)

| Nucl. Inel. | Nucl. Elastic | EM elastic | L.E. neutrons | e±   |
|-------------|---------------|------------|---------------|------|
| 75.5        | 16            | 2.75       | 5.5           | 0.25 |

#### DPA Comparison: 0.32-GeV/u <sup>238</sup>U onto 1-mm Be

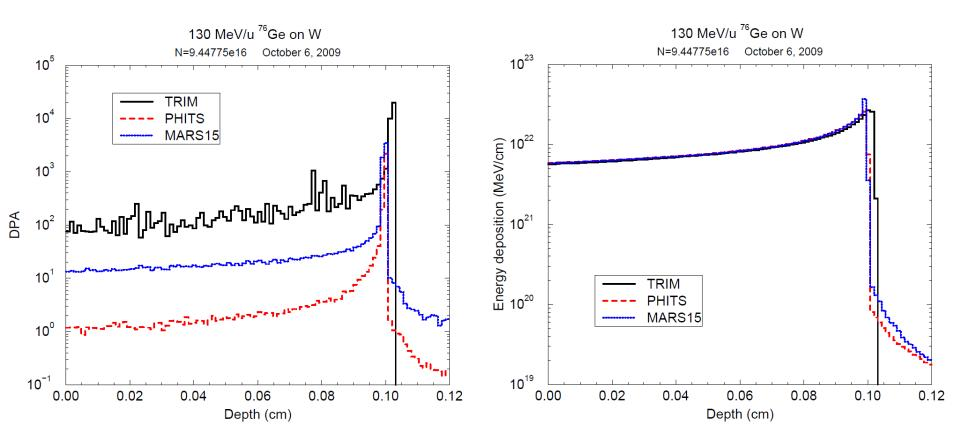
| Code    | SRIM*    | PHITS*   | MARS15   |
|---------|----------|----------|----------|
| DPA/pot | 2.97e-20 | 5.02e-22 | 2.13e-20 |

Beam area: 9 cm<sup>2</sup>. (\*) Courtesy Susana Reyes

#### MARS15: Physics process contribution (%)

| Nucl. Inel. | EM elastic | L.E. neutrons | e±   |
|-------------|------------|---------------|------|
| 0.3         | 99.06      | 0.02          | 0.62 |

## DPA & ED Comparison: 130 MeV/u <sup>76</sup>Ge on W



Pencil beam, uniform in R=0.03568 cm disc. Target  $W_{nat}$ , cylinder with R=0.03568 cm, L=0.12 cm

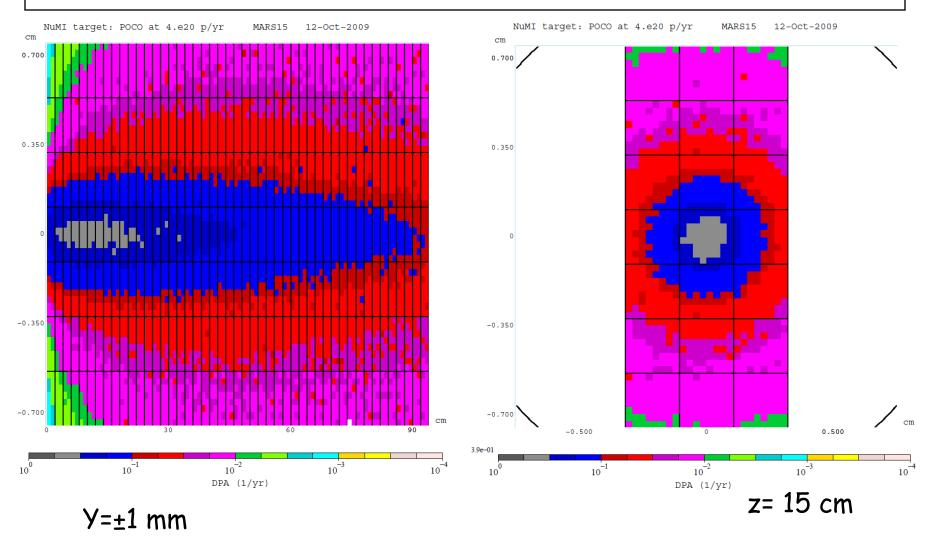
TRIM and PHITS results: Courtesy Yosuke Iwamoto

#### NuMI Target NuMI Graphite target: 47 x (1.5x0.64x2 cm) MARS15 August 2009 cm 120-GeV proton beam $\sigma_x = \sigma_y = 1.1 \text{ mm}$ 0.500 2e13 p/s × 2e7 s/yr = 4e20 p/yr Target: POCO Graphite, 1.78 gcc 47 × (15 × 6.4 × 20 mm) -0.500 -1-30 60 90 120 GeV proton beam: sigma x = sigma y = 1.1 mm, 2.e13 p/s

Aspect Ratio: X:Z = 1:47.0

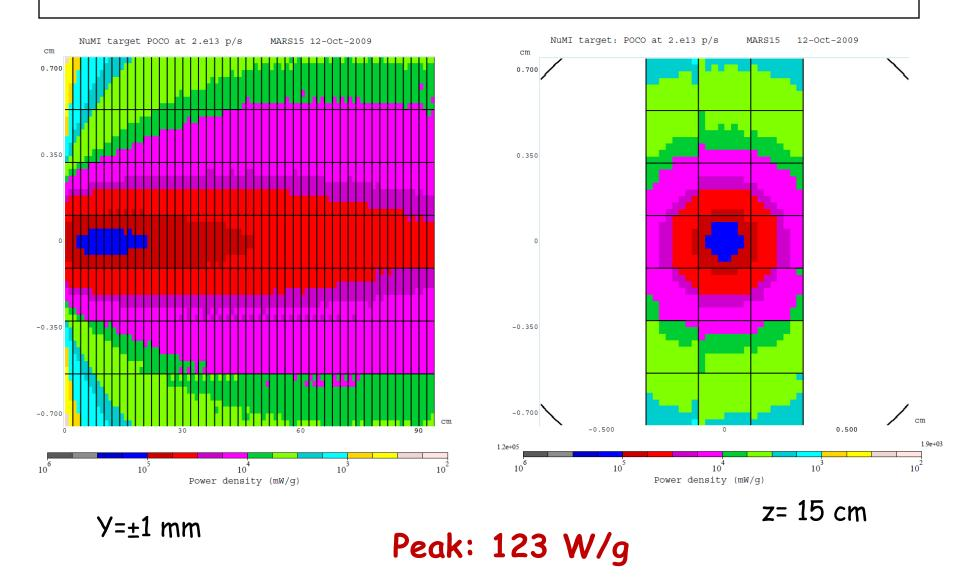
cm

#### NuMI Target: DPA



#### Peak: 0.45 DPA/yr

#### NuMI Target: Power Density



# **BLIP** Target

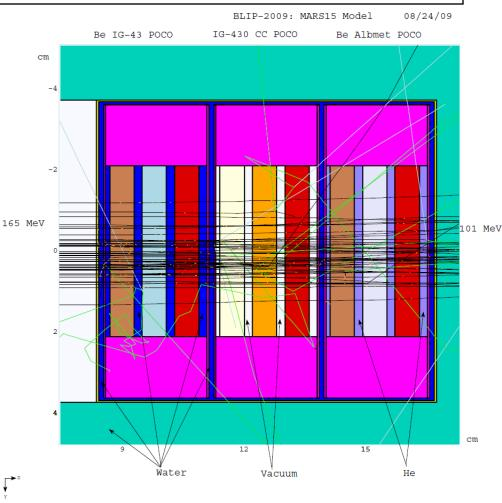
165-MeV proton beam to get 101 MeV downstream  $\sigma_x = \sigma_y = 4.233$  mm

90µA: 5.62e14 p/s × 2e7 s/yr = 1.124e22 p/yr

Nine 6-mm thick samples, 3 per box

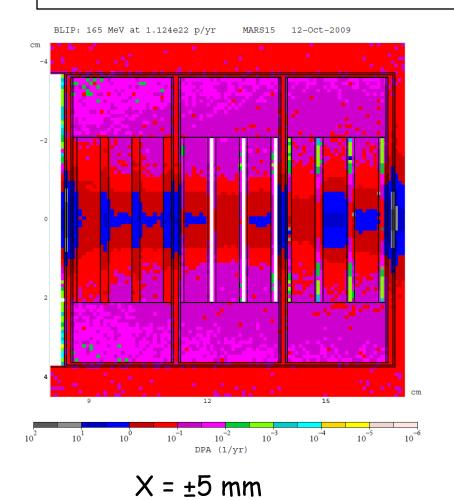
#### <u>First run</u>

Box-1: Be + IG-43 + POCO (Water) Box-2: IG-430 + CC + POCO (Vacuum) Box-3: Be + Albmet +POCO (He)

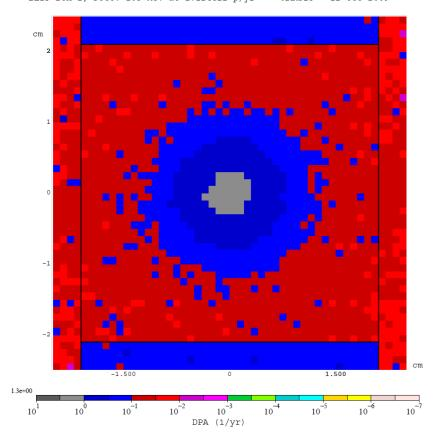


Aspect Ratio: Y:Z = 1:1.0

#### BLIP Target: DPA

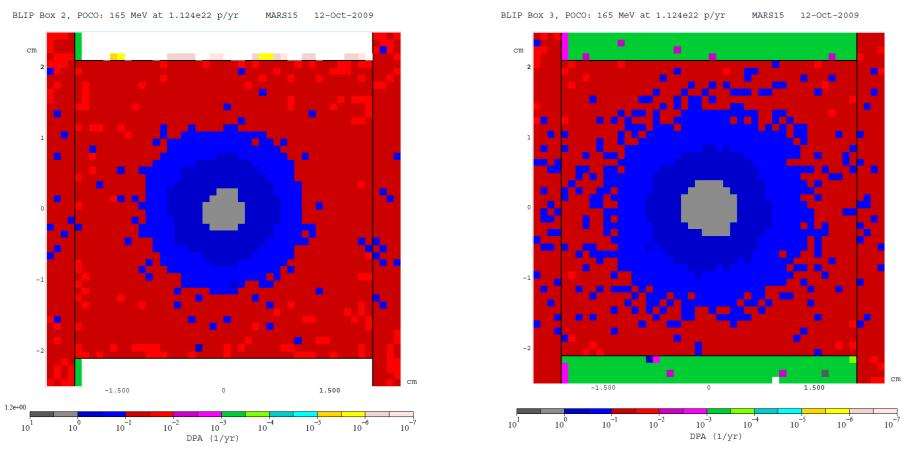


BLIP Box 1, POCO: 165 MeV at 1.124e22 p/yr MARS15 12-Oct-2009



Box-1, sample 3

## BLIP Target: DPA (boxes 2 and 3)



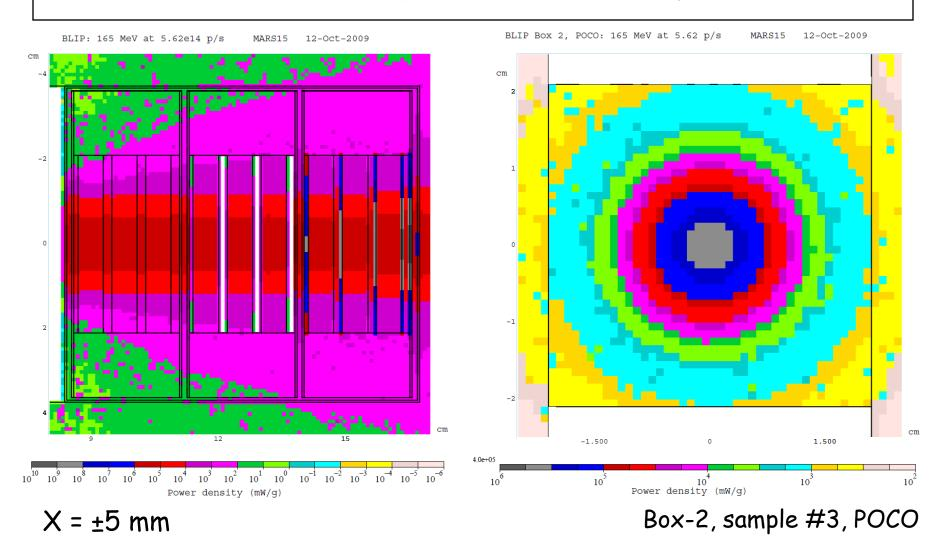
Box-2, sample 3

Box-3, sample 3

Peaks in POCO graphite (3d sample in each box): 1.37, 1.41 and 1.55 DPA/yr, respectively

DPA - N.V. Mokhov

#### **BLIP** Target: Power Density



#### Peaks in POCO: 393, 401, 404 W/g

DPA - N.V. Mokhov

## DPA Composition and BLIP for NuMI/LBNE

#### Physics process contribution (%) at beam axis: z=15 cm (NuMI) and Box 2 POCO graphite (BLIP)

| Target | Nuclear | EM elastic | L.E. neutrons | e±   |
|--------|---------|------------|---------------|------|
| NuMI   | 50.8    | 43.3       | 1.5           | 4.4  |
| BLIP   | 43.5    | 53         | 3.5           | 0.02 |

| Target    | E <sub>p</sub> (GeV) | Beam σ (mm) | N <sub>p</sub> (1/yr) | DPA (1/yr) |
|-----------|----------------------|-------------|-----------------------|------------|
| NuMI/LBNE | 120                  | 1.1         | 4.0e20                | 0.45       |
| BLIP      | 0.165                | 4.23        | 1.124e22              | 1.5        |

Earlier obtained 0.2-DPA damage limit for carbon materials of interest for 0.7-MW LBNE can be achieved at BLIP over 7 weeks

#### Summary

• Radiation damage measured as a function of DPA is one of the critical issues for high-intensity beams, especially for heavy ions.

• DPA model in MARS15 has recently been extended to include all products of elastic and inelastic nuclear interactions as well as Coulomb elastic scattering of transported charged particles (hadrons, electrons, muons and heavy ions) from 1 keV to 10 TeV. Some work is still needed for low-energy neutron-dominated cases.

- Joint efforts with material experts are needed to advance the field.
- Tests with proton and heavy-ion beams are absolutely essential.

• BLIP tests with 0.165-GeV protons (planned for next year) will allow to benchmark the DPA model and provide crucial information for 0.7-MW 120-GeV LBNE target.