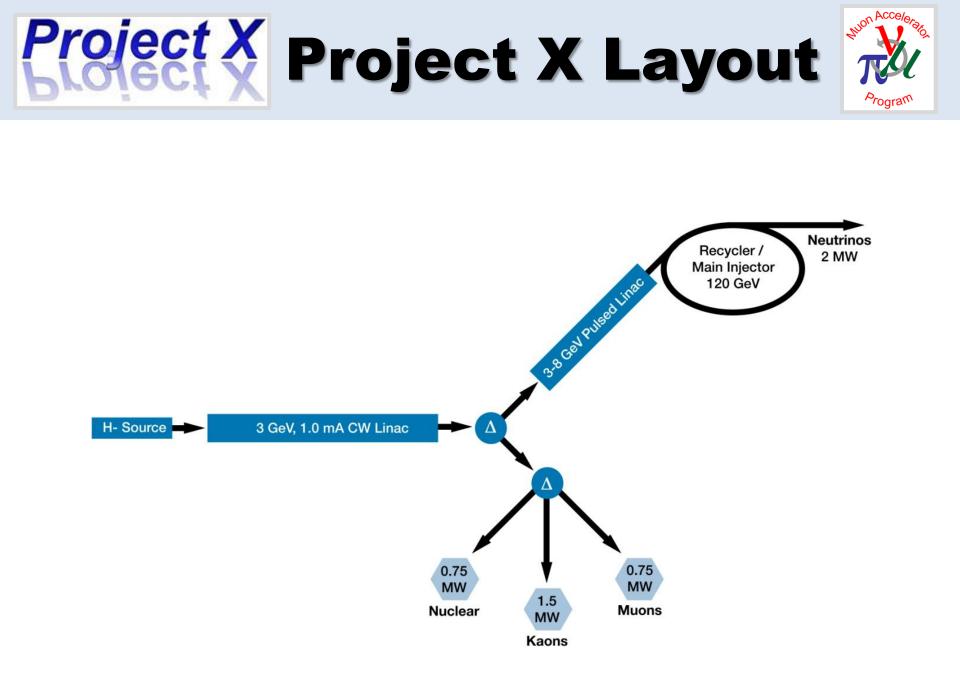
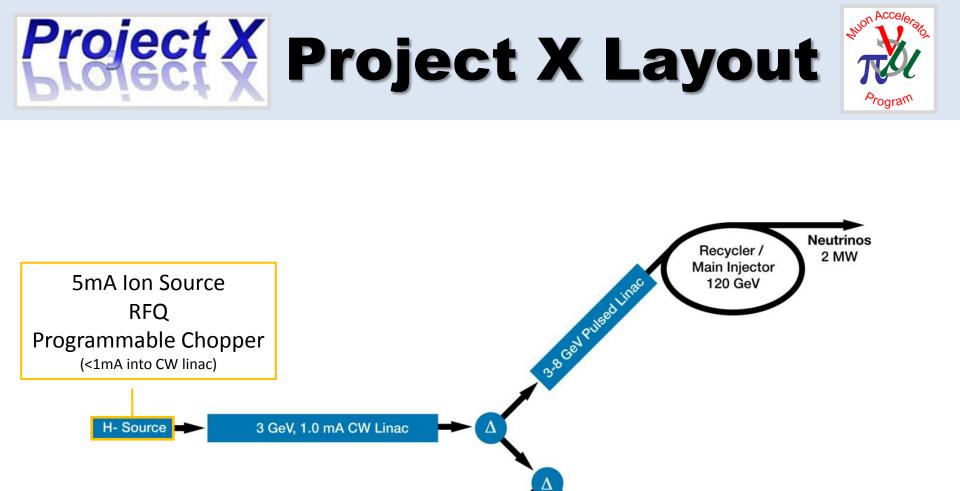




Task Force on Project X for Muon Collider

Keith Gollwitzer Accelerator Division Fermilab





1.5

MW Kaons

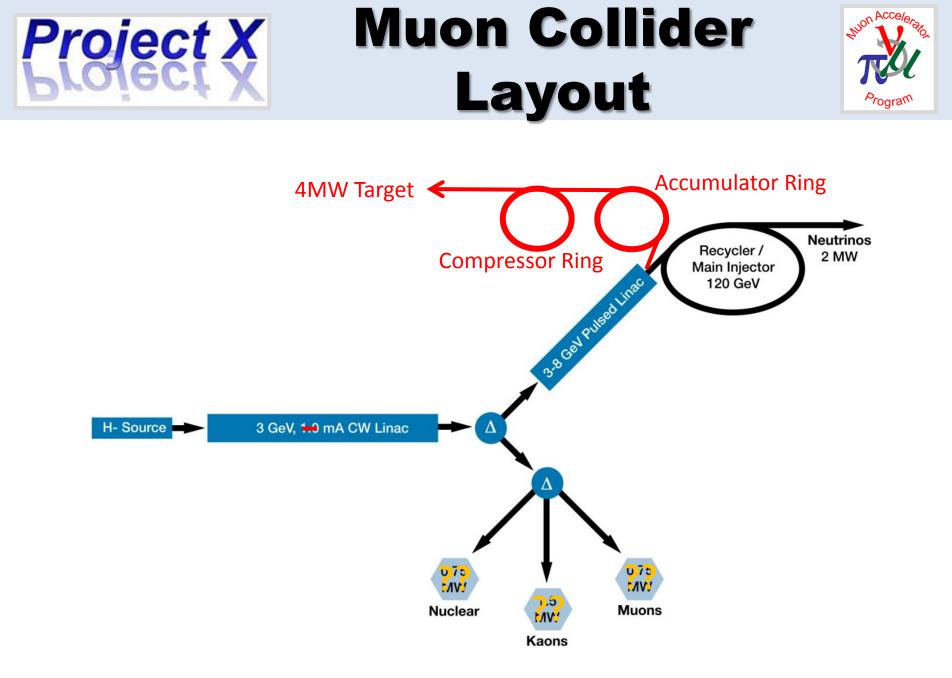
0.75

MW

Nuclear

0.75 MW

Muons









- Membership (see extra slide) comes from
 Project X and Muon Accelerator Program
- Charge (see extra slide) is to outline a plausible solution to achieve the last diagram
 - Upgrade of Project X
 - How affect RDR?
 - Muon Collider beam reformatting
 - Can it be done?







- CW Linac will support average beam current of 1 mA to 3 GeV
- Pulsed Linac (3-8 GeV) will have a ~5% duty factor
- Possible 8 GeV beam power of 320 kW
- Programmable Chopper System (part of Hsource) will provide appropriate bunch structure for the linac experiments as well as fill the appropriate part of the RF buckets in the accumulating Recycler Ring



Muon Collider



- Upgrade Project X
 - -4 MW at 8 GeV
 - Increase particles per linac bunch
 - Increase pulse linac duty factor
- Repackage linac beam for 12-15 Hz delivery
 - Accumulator Ring
 - Collect linac beam into bunches
 - Compressor Ring
 - Narrow bunches to <= 3 ns
 - Delivery as a single bunch (trombone system)
 - Multiple bunches arrive at target at same time







- Agreed on Project X upgrade numbers
 - Increase to 5 mA average current
 - Increase pulse linac duty factor to 10%

(see next talk by Sergei Nagaitsev)

- Discussed instability limitation for rings
 - Reviewed Valeri Lebedev's presentation at WAHIPA (Oct 2009) of longitudinal instability
 - Defines the maximum power per bunch

(next slide)

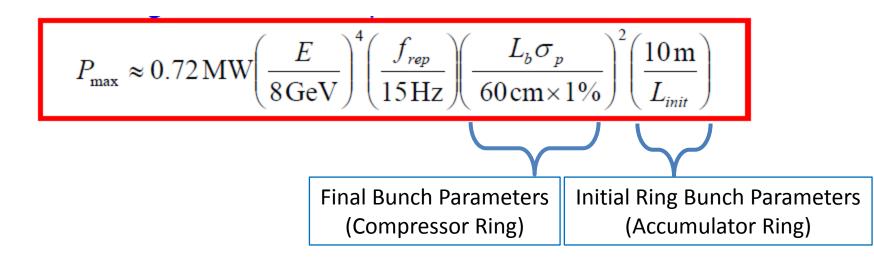
- Outlined options/limitations
 - Striping
 - Compressor Ring
 - Delivery Trombone System



Longitudinal Instability



 Lebedev has looked at stability criterion and rearranged terms to determine the maximum beam power per <u>bunch</u>





Starting Point for Rings



- Simple numbers to start
 - $-T_{rev} \sim 800 \text{ ns}$
 - $-f_{rf} \sim 10 \text{ MHz}$
 - -h = 8
 - Injection scheme
 - ~50 ns beam ON followed by ~50 ns NO beam
 - This requires doubling the number of particles per linac bunch with respect to Project X







- Design Work/Concerns
 - Accumulator Ring
 - Striping
 - Instabilities
 - Compressor Ring
 - Bunch Rotation
 - Dipole aperture and large momentum spread
 - Delivery
 - Trombone
 - Beam sizes and angles at target









Task Force Membership



Alexahin, Yuri Ankenbrandt, Chuck Chase, Brian Gollwitzer, Keith Jenner, Leo Kourbanis, Ioanis Lebedev, Valeri Nagaitsev, Sergei Neuffer, Dave Palmer, Bob Popovic, Milorad Yakovlev, Slava Zisman, Mike







Neutrino Factories and Muon Colliders require high power (~4MW) proton beams with an energy in the range 5-15 GeV, packaged into short bunches (<3ns), incident upon a liquid Hg jet target. The required repetition rate differs between Neutrino Factories and Muon Colliders, the most demanding (lowest rate) being for a Muon Collider which typically requires a repetition rate of 12 Hz. It is desired that a viable scheme be identified that would enable Project X to be upgraded to meet these requirements.

The Project X – Muon Accelerator Program Joint Task Force should:

1. Identify the challenges.

2. Outline possible solutions, including basic calculations required to establish plausibility.

3. Identify the main technical challenges that must be met to implement the possible solutions.

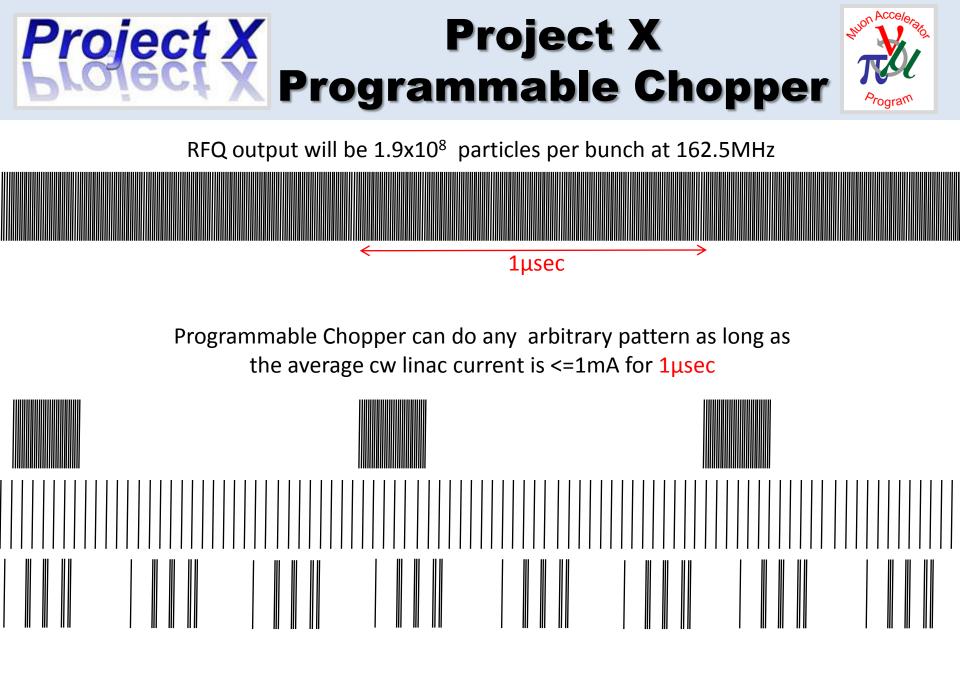
4. Identify any changes to the existing Project X baseline design that are needed to make the possible solutions achievable.
An initial status report should be ready for presentation at the time of the Muon Collider meeting in Telluride (27 June – 1 July 2011). A final report should be completed by January 1, 2012.







- Composed of several pieces
 - Ion Source
 - -RFQ
 - Programmable chopper system
- Parameters
 - 1.9x10⁸ particles/bunch
 - 162.5 MHz bunches out of RFQ
 - Chopper system will limit beam to 1 mA average beam power over 1 µsec





Accumulation in RF buckets



- Desire to have linac beam populate correct phase region of RF, programmable chopper will need to remove beam destined for wrong phase
- Project X will populate +- 120 degrees

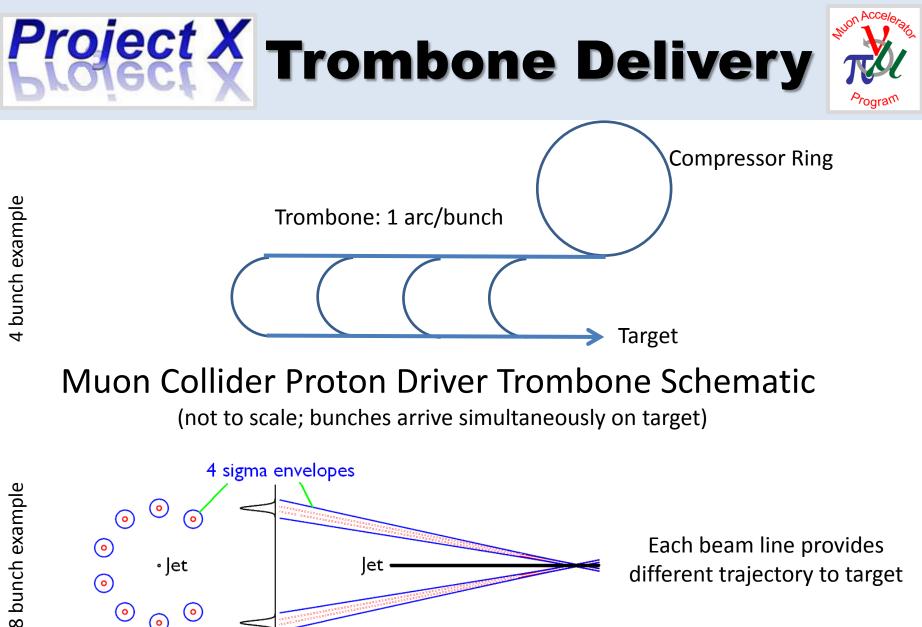


Project X Chopping for injection (from Nagaitsev)



- RF frequency at injection into the Recycler : ~53 MHz
- Chopper needs to provide a kicker gap (~200 ns per 11 µs) and needs to remove bunches that fall into "wrong" phase of ring rf voltage.





different trajectory to target

 \odot

 \odot

(0)

 \bigcirc

End view

Gollwitzer -- Muon Collider 2011

Side view