

CUSTOM PRESSURE ASSEMBLIES









7 [69]

, 251

Description

CeramTec's pressure feedthroughs are terminated in NPT (National Pipe Thread) fittings or other threaded fittings to allow for easy bulkhead installation. The NPT pressure units are designed to be sealed using Teflon tape or other acceptable sealants. All other designs use an o-ring seal.

PRESSURE

These Ceramaseal® components are usually used in pressure vessels or industrial environments. High vacuum applications are also common but note that the use of threaded connections in a vacuum system should be minimized. The small spaces between the threads can cause virtual leaks.

CeramTec has been designing and manufacturing high pressure, highreliability, ceramic-to-metal assemblies for more than 55 years.

The pressure feedthroughs in this section show capability in design for pressures up to 25,000 psig. In every design, the ceramic used is high-grade alumina or glass-ceramic, the NPT mounting members are 304 or 316 stainless steel and the ceramic-metal braze materials are silver, silver-copper or copper.

Standard Specifications

- 1/8" to 1/2" NPT fittings
- Internal pressures from 1 x 10⁻¹⁰ torr to 25,000 psig
- Feedthrough, multipin connector, coaxial, CeramTite and Tec-Seal units available
- 1 to 10 conductors

Extreme / Custom Design

- Different fittings: cone and thread, NPT, straight thread and weld designs
- Internal pressures from 1 x 10⁻¹⁰ torr to 40,000 psig



- Instrumentation, multipin connector, coaxial, and thermocouple units are available
- Precious metal braze alloys

Installation

CeramTec's high quality pressure feedthroughs mount easily through NPT fittings or other threaded fittings.

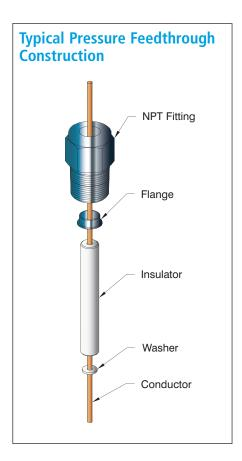
Applications

A few of the many applications in which these pressure feedthroughs are commonly used are:

- Undersea communications
- Geothermal energy exploration
- Power generation
- Furnaces

New Products

- Power Plug feedthroughs mounted in NPT fittings
- CeramTite[™] glass-ceramic sealed high pressure feedthroughs
- Tec-Seal[™] high pressure feedthroughs



G.0 **PRESSURE Table of Contents**

Туре	Voltage DC	Current (Amps per pin)	Pressure @ 20°C	Number of Conductors	Conductor Material	Sub-section	Section Pages
			PSIG (Bar)				
5	to 25 kV	to 185 Amps	4000 (275)	1, 4, 6 & 10	Feedthrough: Copper Multipin: Alumel Coaxial: 304 Stn. Stl. or Nickel	NPT	G.1 182-185
	500 V	4 Amps	to 25,000 (1724)	1 to 3	Alumel	CeramTite™	G.2 186-187
No. of the last of	1.5 kV	15 Amps	to 25,000 (1724)	1	52 Nickel iron	Tec-Seal [™]	G.3 188-189

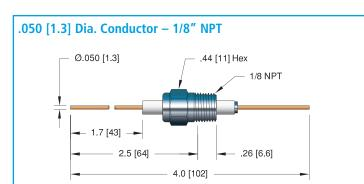
Feedthrough

Multipin Connector

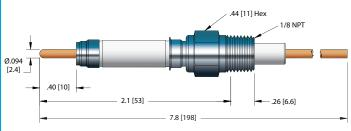
Coaxial

Thermocouple

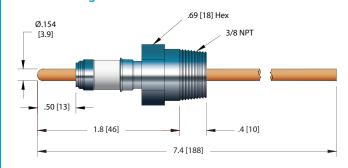
Isolator



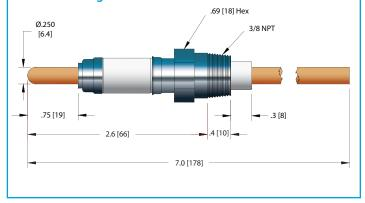
20 KV Power Plug - 1/8" NPT

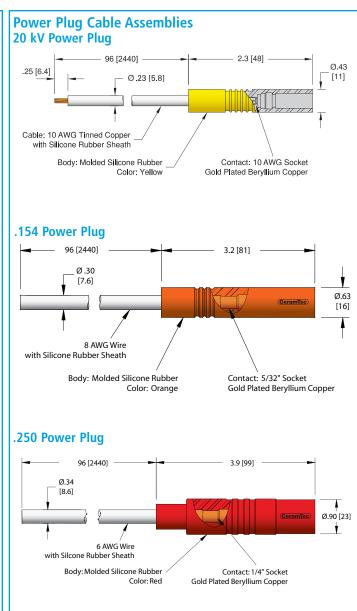


.154 Power Plug - 3/8" NPT



.250 Power Plug - 3/8" NPT





Feedthrough Specifications

Materials

NPT Fitting: 316 Stainless steel

Conductor: Copper or 304 Stainless steel

Insulation: Alumina ceramic Magnetic Materials: See table

Voltage Rating See table

Current Rating See table

Temperature Range -269°C to 450°C

Pressure @ 20°C See table

.050 [1.3] Dia. Conductor, 1/8" NPT

PRESSURE

VOLTAGE DC	CON AMPS	IDUCTOR MATERIAL	INSTALLATION	PRESSUR PSIG	RE@20°C BAR	MAGNETIC MATERIALS	PART NUMBER
5 kV	27	Copper	1/8" NPT	4000	275	Yes	2846-01-A



20 kV*	3.6	304 Stn. Stl.	1/8" NPT	4000	275	No	21322-01-A
20 kV*	55	Copper	1/8" NPT	4000	275	No	21324-01-A



10 kV*	100	Copper	3/8" NPT	1000	69	Yes	21152-01-A



g	25 kV*	185	Copper	3/8" NPT	1000	69	Yes	21143-01-A



Air Side Cable **Assemblies**

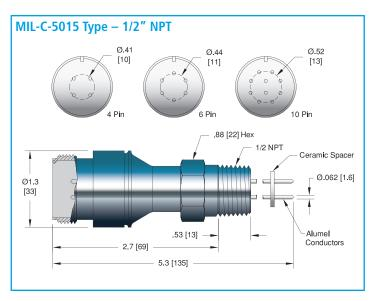
ТҮРЕ	CABLE TYPE	LENGTH	VOLTAGE DC	CONDUCTOR AMPS	TEMPE MIN	RATURE °C MAX	PART NUMBER
20 kV Power Plug	10 AWG	8′	20 kV	55	-55	125	14419-02-A
.154 Power Plug	8 AWG	8′	10 kV	75	-55	125	21094-01-A
.250 Power Plug	6 AWG	8′	25 kV	100	-55	125	20956-02-A [†]



ТҮРЕ	MATERIAL	DESCRIPTION	PART NUMBER
0.050 Crimp Contacts	Beryllium Copper	Accepts wire up to 0.062 [1.6]	11911-02-X [†]
0.094 Set Screw Type Contacts	Beryllium Copper	Accepts wire up to 0.050 [1.3]	7429-01-A
0.094 Barrel Type Contacts	Beryllium Copper	Accepts wire up to 0.094 [2.4]	7332-04-A
0.154 Barrel Type Contacts	Beryllium Copper	Accepts wire up to 0.154 [3.9]	7332-07-A
0.250 Barrel Type Contacts	Beryllium Copper	Accepts wire up to 0.250 [6.4]	7332-06-A
Crimp Tool		For 0.025" - 0.075" Crimp Diameters	2840-05

*When used with airside cable assembly. **Contacts priced and sold in packages of 10. †Shown in photo. See the Accessories section for more information on all accessories. Note that voltage ratings are based on a minimum of 250 volts DC per mil dielectric strength on the pressure side.

Accessories **Technical Reference**



Coaxial - 3/8" NPT .69 [18] Hex 3/8 NPT Ø.094 [2.4] 42 [11] Max 41 [10]

Specifications - Multipin Connector

Materials

NPT Fitting: 316 Stainless steel

Conductor: Alumel

Insulation: Alumina ceramic Magnetic Materials: Yes

Voltage Rating 700 V DC

Current Rating 7 Amps per pin

Temperature Range -269°C to 450°C

Pressure @ 20°C

4 Pin: 600 (41 Bar) 6 Pin: 550 (38 Bar) 10 Pin: 500 (34 Bar)

Specifications - Coaxial Connector

Materials

NPT Fitting: 316 Stainless steel

Conductor:

BNC: 304 Stainless steel MHV: 304 Stainless steel

SHV: Nickel

Insulation: Alumina ceramic

Magnetic Materials:

BNC: No MHV: No SHV: Yes

Voltage Rating BNC: 500 V, MHV: 5 kV, SHV: 5 kV DC

Current Rating

BNC: 3.6 Amps, MHV: 3.6 Amps, SHV: 16.5 Amps

Temperature Range -269°C to 450°C

Pressure @ 20°C

BNC: 1400 (97 Bar) MHV: 1400 (97 Bar) SHV: 1600 (110 Bar)

NPT

MIL-C-5015 Type	
1/2" NPT	



CONE QTY	IDUCTOR AMPS INSTALLATION		PART NUMBER
4	7	1/2" NPT	10184-08-A [†]
6	7	1/2" NPT	10185-08-A
10	7	1/2" NPT	10094-11-A

Multipin & Coaxial Connector

Air Side Plugs	
O P	

NO. CONTACTS	VOLTAGE DC	CONDUCTOR AMPS	ТҮРЕ	DIMENSIONS H L	PART NUMBER
4	700 V	13	Air Side	1.4 [36] 4.4 [112]	15910-01-A [†]
6	700 V	13	Air Side	1.4 [36] 4.4 [112]	15911-01-A
10	700 V	13	Air Side	1.4 [36] 4.4 [112]	15912-01-A



COAXIAL TYPE	CON AMPS	DUCTOR MATERIAL	DIMENSION A	PART NUMBER
BNC	3.6	304 Stn. Stl.	0.90 [23]	9263-04-A [†]
MHV	3.6	304 Stn. Stl.	0.90 [23]	9263-03-A
SHV	16.5	Nickel	1.2 [30]	9263-06-A



ТҮРЕ	VOLTAGE DC	CONDUCTOR AMPS	DIMENSIONS H L	DESCRIPTION	PART NUMBER
Air Side	500 V	5	0.56 [14] 1.1 [28]	BNC Plug	7116-02 [†]
Air Side	5 kV	10	0.56 [14] 1.5 [38]	MHV Plug	7116-01
Air Side	5 kV	10	0.56 [14] 1.8 [46]	SHV 5 kV Plug	8058-01 [†]

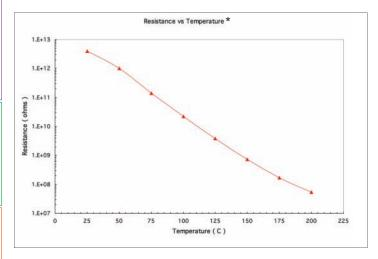
†Shown in photo.

Pressure Accessories

CeramTite[™] High Pressure Feedthroughs

CeramTite[™] feedthroughs consist of a Nickel plated Alumel pin bonded directly to the threaded bolt using our proprietary glass-ceramic sealing process. These hermetically sealed feedthroughs utilize an O-ring crush seal to make the external pressure seal. The hex bolt side is designed to be the high pressure side of the feedthrough. The temperature rating of the assembly is limited by the O-ring material. Viton® is the standard O-ring material used and this material has a high end temperature capability of 205° C.

CeramTite™ feedthroughs are typically used for low power or instrumentation applications in pressure vessels or oil systems. 100% of CeramTec's Ceramaseal® products are helium leak tested to meet or exceed 10-10 atm-cc/sec (He). Custom bolt sizes, pin configurations or sizes are available upon request.



Specifications

Material

Body: 316 Stainless steel

O-ring: Viton®

Voltage Rating 500 V DC

Pin: Alumel (Nickel Plated)

Insulation: Glass-ceramic & Alumina ceramic

Magnetic Materials: Yes

Current Rating 4 Amps per pin

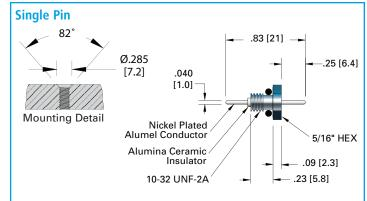
Temperature Range* -269° C to 450° C

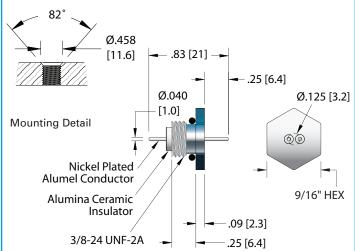
Viton® O-ring: -25° C to 205° C

Pressure @ 20°C

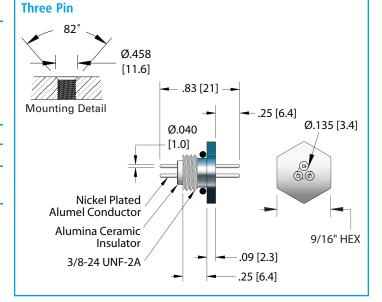
Single Pin: 25,000 (1724 Bar) 2 Pin: 20,000 (1379 Bar) 3 Pin: 20,000 (1379 Bar)

*Maximum temperature ratings listed are for bakeout only. The insulation resistance at these temperatures may not be suitable for all applications.





Two Pin



50041-01-A



NO.	INSTALLATION	PART
PINS	HEX THREAD	NUMBER
1	5/16 10-32	50039-01-A



2	9/16	3/8-24	50040-01-A
---	------	--------	------------



9/16

3/8-24



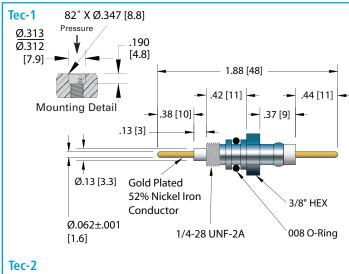
ТҮРЕ	MATERIAL	DESCRIPTION	PART NUMBER
0.040 Crimp Contacts	Copper Alloy - Gold Flash	Accepts wire up to 0.040 [1.0]	16167-03-A [†]
Crimp Tool		For 0.025" - 0.075" Crimp Diameters	2840-05

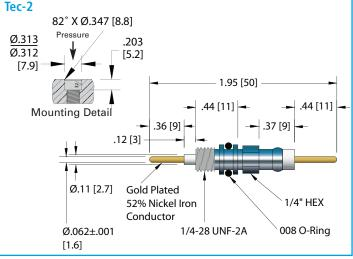
*Contacts priced and sold in packages of 5. †Shown in photo. See the Accessories section for more information on all accessories.

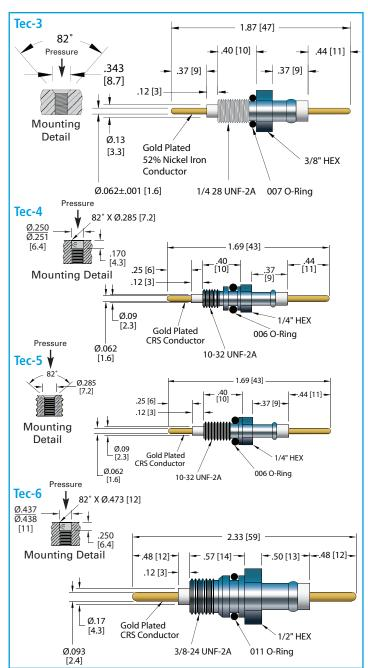
Tec-Seal[™] High Pressure Feedthroughs

Tec-Seal[™] feedthrough products are built for extreme downhole environments. These rugged hermetic feedthroughs are rated for pressures up to 25,000 psi and temperatures up to 250° C. The Tec-Seal™ embedded seal design will maintain the seal integrity even if one or both sides of the feedthrough are sheared off, thus protecting the bulkhead electronics from damage. These standard designs are also built for dual pressure applications, which means that they can take 25,000 psi from either side. These designs are successfully tested to 50,000 psig but the assembly pressure rating is limited by the o-ring. There isn't a more reliable or durable feedthrough available.

The temperature rating of the assembly is limited by the O-ring material. Viton® is the standard O-ring material used and this material has a high end temperature capability of 205° C. 100% of CeramTec's Ceramaseal® products are helium leak tested to meet or exceed 10-10 atm-cc/sec (He). Custom bolt sizes, pin configurations or sizes are available upon request.







Specifications

Materials

Body: 304 Stainless steel

O-ring: Viton® Pin: See table

Insulation: Alumina ceramic & glass-ceramic

Magnetic Materials: Yes

Voltage Rating See table

Current Rating See table

Temperature Range -269° C to 250° C

Viton® O-ring: -25° C to 205° C

Pressure @ 20°C 25,000 PSIG (1724 Bar)

G.3

INSTALLATION HEX THREAD VOLTAGE DC CONDUCTOR AMPS MATERIAL PART NUMBER Tec-1 3/8 1/4-28 1.5 kV 52 Nickel Iron 50015-01-A 50019-01-A 1/4 1/4-28 1.5 kV 7.5 52 Nickel Iron Tec-2 3/8 1/4-28 1.5 kV 7.5 52 Nickel Iron 50020-01-A Tec-3 1/4 10-32 1.5 kV Cold Rolled Steel 50054-02-A Tec-4 1/4 10-32 1.5 kV Cold Rolled Steel 50065-01-A Tec-5 1/2 3/8-24 5 kV 20 Cold Rolled Steel 50060-01-A Tec-6

The state of the s	
Contacts	

PRESSURE

ТҮРЕ	MATERIAL	DESCRIPTION	PART NUMBER
0.062 Crimp Contacts	Nickel Alloy	Accepts wire up to 0.062 [1.6]	0821-01-A [†]
0.062 Crimp Contacts	Beryllium Copper	Accepts wire up to 0.062 [1.6]	2044-02-A
0.062 Barrel Type Contacts	Beryllium Copper	Accepts wire up to 0.062 [1.6]	7332-03-A
0.094 Set Screw Type Contacts	Beryllium Copper	Accepts wire up to 0.050 [1.3]	7429-01-A
0.094 Barrel Type Contacts	Beryllium Copper	Accepts wire up to 0.094 [2.4]	7332-04-A
Crimp Tool		For 0.025" - 0.075" Crimp Diameters	2840-05

*Contacts priced and sold in packages of 10. †Shown in photo. See the Accessories section for more information on all accessories.