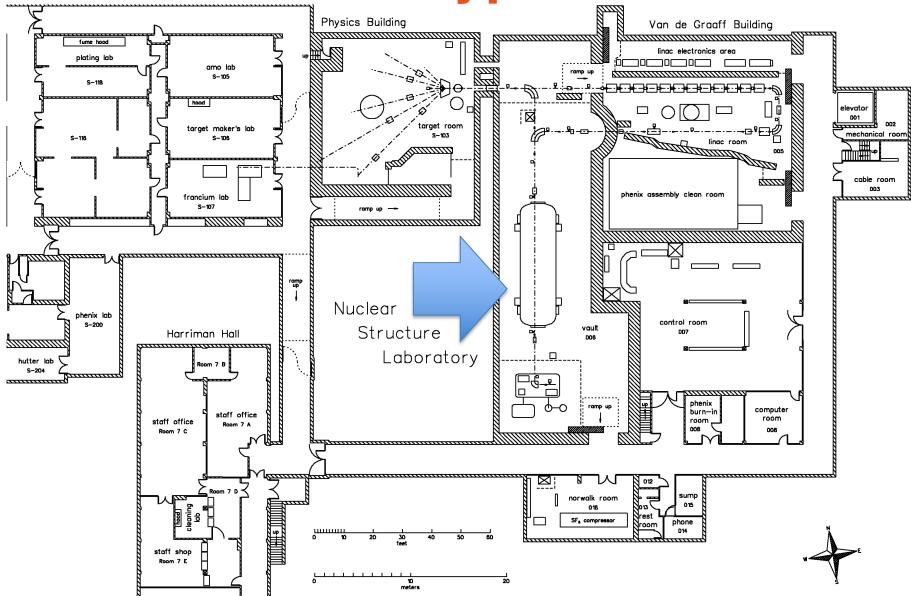
**Potential Prototype Location** 

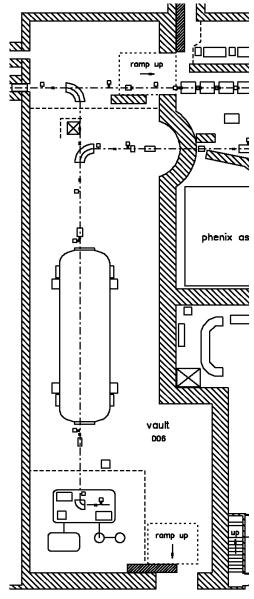


## Potential Prototype Location


- Tandem Van de Graff accelerator was decommissioned 2 years ago
- The room is 134 feet long, and the narrowest portion is 31 feet across
  - Not quite wide enough for the current prototype design + power chain
- A 7.5 ton crane can access the length of the room
  - ~16 foot hook height
- A 10 foot trench runs the length of the room
  - trench edge is 9 feet from the left wall
- Access is through the doorway at the bottom
  - The "wall" at the top is removable (with some effort), and accessible from outside, if necessary

Mike Wilking I Potential Prototype Location

Floor weight limit is not yet known




## **Main Entrance**





## False Wall & Crane





## **Shielding Blocks**

- ~100 shielding blocks (possibly more) are available to add weight to the prototype
  - ~2'x2'x4'



