

SuperBIND Detector

SuperBIND Detector

6 m diameter plates, 1.5 cm thick 400 plates 1 kilo-ton of iron X and Y scintillator readout 1 cm thick

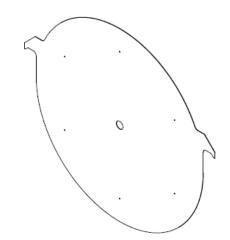
Detector length ~16 meters Total length with supports utilities ~ 20 meters

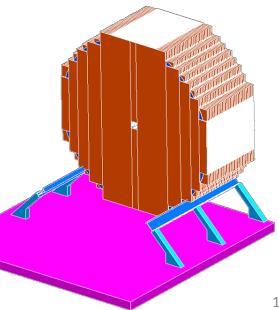
Baseline plan:

Similar configuration as Minerva

Other considerations:

Investigating other support options and plate geometries Optimization of the magnetic field uniformity

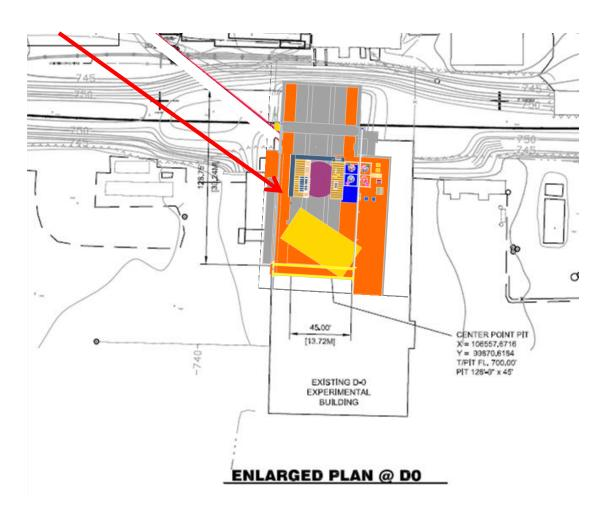






SuperBIND Detector Site

Shared site in D0 pit with LAr





D0 Pit Updates

Equalizing the pit floor to the Sidewalk elevation

Pit floor is 7.5 feet deep,

This can be filled with standard A or B size blocks 7.5 x 3 x 3 feet

Levels the pit floor with the sidewalk

Pit width is 45 feet wide (15 blocks wide, using 3 foot blocks)

Overburden for SuperBind Detector

Sidewalk elevation to crane rail = 15.5 meters, add 1 meter hook allowance

SuperBind Height ~ 6 meters, ~ same as lower clean room roof

allows plenty of space for overburden

Concrete overburden,

roof beam PPA-I

20 x 3 x 2.5 feet (6 x 0.9 x 0.8 meter) block size, 22,500 lbs each

25 needed, total weight = 562,500 lbs

Block G

24 x 3 x 1.5 feet (7.3 x 0.9 x 0.45) meter block size

Overburden can be supported off a super structure or the plate column supports



D0 Pit Updates

Potential Need for Clean Room Removal

Removable ceiling, remove internal crane, fire protection, remove walls

Potential Need for Moveable Counting House Removal

Clean out counting house racks, Disconnect utilities, Remove Structure

Once cleared, estimated time for removal using over head crane

1 month for clean room, Contract crew

2 months for the counting house, Contract crew



D0 Counting House





6th floor counting house utility connections

Counting house on (South) East sidewalk



D0 Clean Room



Clean room on (West) South Sidewalk Roll up door on right is 22 feet (6.7 meters)