### Survey of Target Facility Landscape: Neutrino Beam Facilities

5th High Power Targetry Workshop Jim Hylen / Fermilab May 20, 2014

**Operating Conventional Neutrino Beams** 

- BNB (FNAL)
- T2K (JPARC) beam power being upgraded 750 kW ~2017
- NUMI (FNAL) beam power being upgraded 700 kW end of 2015

**Proposed Conventional Neutrino Beams** 

- LBNE (FNAL) 2023/2024 has DOE CD-1 approval
- CENF
- LBNO LAGUNA CN2PY
- ESSnuSB

Proposed not-so-conventional Neutrino Beams

- IsoDAR & DAE $\delta$ ALUS cyclotron, decay at rest
- NUSTORM neutrions from muon decay rather than pion decay
- Beta beams (neutrinos from decay of accelerated isotopes)

- What beam parameters are neutrino targets facing ?
- What is current experience ?
- What is unique about each of the neutrino facilities ?

### **Conventional Neutrino Beam Basics**

#### Neutrino beam targets

- Proton interactions produce pions, which decay to produce neutrinos
- Targets are narrow, lower density to let pions get out the sides; not rotating
- Hence small beam spot size
- Targets are long to make up for low density
- Accelerators typically extract a short spill in long cycle, stress waves during pulse
- Typically ~ 1% to 3% of beam power deposited in target core

#### Beam focusing

- Pion focusing is done with 1, 2 or 3 magnetic horns just downstream of the target
- Sets neutrino beam energy: Increases v in a certain energy by  $\sim$  5 10 x
- Selects either neutrinos or anti-neutrinos

#### Neutrino beam facilities

- Long open space downstream of target (50 1000 m) to allow space/time for pions to decay to neutrinos
- May use helium or vacuum to reduce loss of pions from interactions and to reduce air activation and corrosive gas

### Compare proton beam parameters

		E								
		proton	Beam	proton	Target			cycle		
		beam	power	RMS spot	diameter or	Target	max.	time	Baseline	
	turn-on	(GeV)	(kw )	size (mm)	width (mm)	material	POT/spill	(sec.)	(km)	slope
Operating			So far				So far			
BNB	2003	8	26	1.5	9.5	Beryllium	5.E+12	0.07	0.5	
NuMI	2005	120	375	1.1	6.4	Graphite	4.30E+13		735, 810	-5.8%
T2K	2009	30	235	4.2	26.0	Graphite	1.20E+14	2.48	295	
CNGS	2006	400	480	0.5	5.0, 4.0	Graphite			730	-5.6%
Upgrades			Design				Design			
NuMI	2015	120	700	1.3	7.4	Graphite	4.90E+13	1.33	735, 810	-5.8%
T2K	2013	30	750	4.2	26.0	Graphite	2.00E+14		295	5.070
12K	2017		730	4.2	20.0	Graphite	2.001+14	2.40	295	
Proposals										
LBNE	2024	80 - 120	1200	1.7	10.0	Graphite	7.50E+13	0.8 - 1.2	1300	-10%
LBNE II		60 - 120	2400	1.5 to 3.0	?	?	1.50E+14	0.6 - 1.2	1300	
CENF		100	200		12	Graphite		6	0.5, 1.6	1.6%
CN2PY		400	750				7.00E+13	6	2300	-18%
CN2PY II										
(HP-PS)		~ 50	2000				1.90E+14	0.75	2300	-18%
ESSnuSB		2	5000				1.14E+15	0.071	360, 540	

# Some history

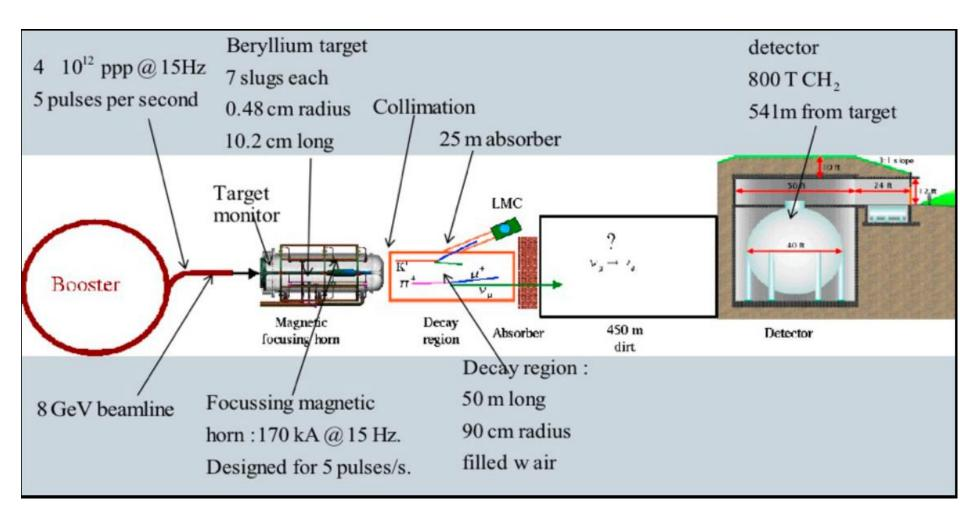
	turn-on	integrated POT	E proton beam (GeV)	max. power so far (kw)	integrated beam power (MW-yr)	proton RMS beam spot size (mm)	max. POT/spill so far	pulses	Peak integrated POT/mm2 on 1 target
Operating									
BNB	2003	2.10E+21	8	26	0.09	1.5	5E+12	4.82E+08	1E+20
NuMI	2005	1.78E+21	120	375	1.09	1.1	4.30E+13	7.01E+07	7.9E+19
T2K	2009	6.63E+20	30	235	0.10	4.2	1.20E+14	1.20E+07	6.0E+18
CNGS	2006	1.82E+20	400	480	0.37	0.5			1.2E+20

### Present FNAL accelerator complex and Neutrino Beam-lines



# BNB

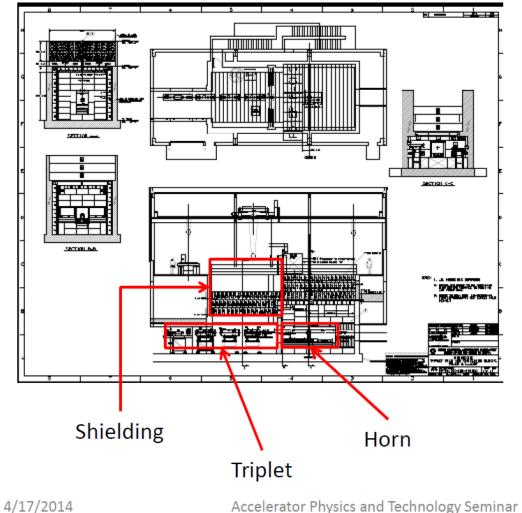
### **BNB (Booster Neutrino Beam)**



### BNB – what is unique

- Replacement of Horn/Target is done by pulling old device upstream out of the shielding into a storage cask.
  FRONT-LOAD instead of TOP-LOAD
- Target is beryllium, forced air cooled
- Has ability to cut decay path in half (intermediate movable absorber)
- Currently running a special mode where beam deliberately bypasses target/horn so Interactions are on absorber; looking for low mass weakly interacting particles such as **dark matter**, **axions**, **paraphotons**
- Will switch back to neutrino mode when MICROBOONE is ready
- Has been very reliable nearly half a billion horn pulses (world record)
- but discovered High Strength Steel is bad in radiation area

### BNB horn/target change-out (done once)



- Target/Horn is buried in a shielding.
- Unstack 6x15 shielding blocks. Blocks needed to be wrapped
- Remove final focus triplet.
- Lower coffin.
- Remove horn.
- Reverse procedure.

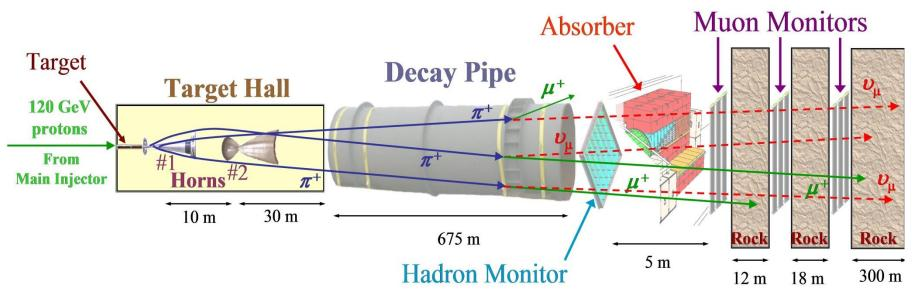
Total time: 12 weeks.

5/20/2014

celerator Physics and Technology Seminar T.Kobilarcik Neutrino Beam Facilities / 5th HPTW

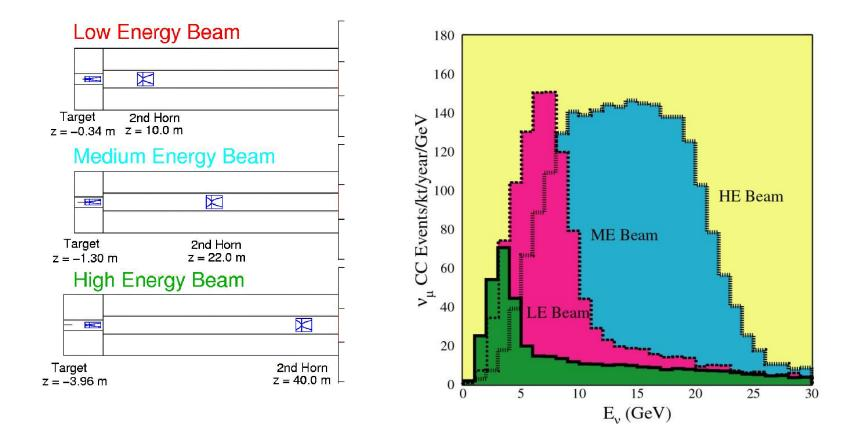
# NUMI

# **NuMI beamline**



### NUMI – what is unique

- By moving target and horns longitudinally along beam line
  - Able to change energy spectrum, from peak at 3 GeV to peak at 15 GeV
- Has accumulated more beam power than any other conventional neutrino beam



### NUMI experience

<u>NuMI Experience:</u> (continuous air ventilation, local morgue, crane coverage)

- Takes ~ 1 ½ weeks to change out a target
- Took 3 ½ weeks to change out horn PH2-01 (included ~1 week diagnostics of old horn)

#### **Biggest NuMI surprise:**

• Although NuMI target chase is in air,

biggest Tritium release is from evaporation from steel shielding (CNGS saw similar effect)

#### Other lesson learned:

• High strength steel fails in radiation+air -> NOx environment


(stripline washer on horn PH2-01, had to replace whole horn)

### NuMI graphite target experience & upcoming autopsy

- NuMI has run 8 targets.
- 5 died of water line failures (QA problem; no degradation of spectrum 0–3e20 POT)
- 2 show no degradation after 2 3 e20 POT, still usable
- 1 slowly degraded over 6 e20 POT
  - Was this radiation damage?
  - Was this bad gas?
  - Will open up this target in a few months for examination

Target mock-up

Machine to remotely remove graphite core in FNAL CO work cell

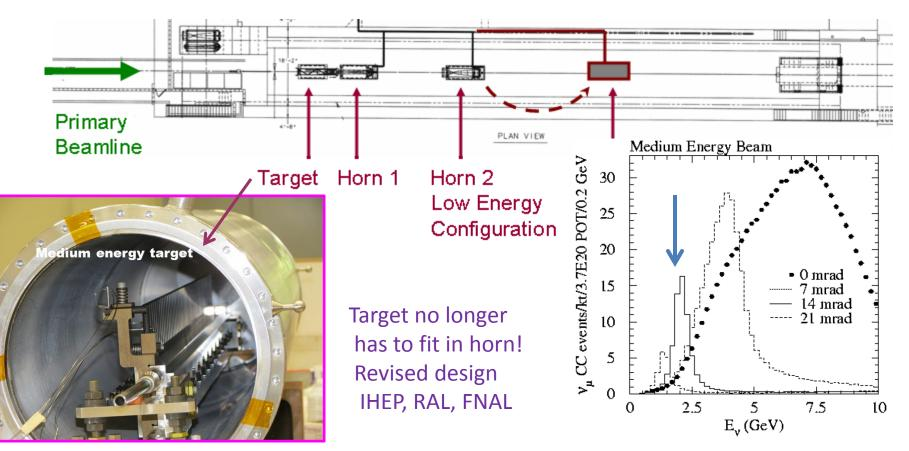


## NUMI UPGRADE

### **NuMI neutrino line upgrades**

- **NuMI** was designed for 4E13 ppp every 1.87 s (400 kW beam power)
  - Cycle rate from 0.5 to 0.75 Hz X1.5
  - Per pulse intensity from 4.0E13 to 4.9E13 X1.2
  - Beam power from 400 to 700 kW x1.75
- **NOvA** required Medium Energy Neutrino Configuration:

Built new horn nest in high radiation area, moved horn (see poster session)



### NuMI beam-line ready for 700 kW

Other changes (finished):

- Improved cooling on Horn 1
- Baffle modification 20% larger hole for 20% larger beam spot
- Improved target/horn water systems, exchange radioactivated water remotely
- Increase air cooling capacity

### Accelerator complex status and plans

□ Presently running mostly with Main Injector only, 6 Booster batches

2.5E13, 1.67 s cycle time, 280 kW peak power

#### **Commissioning of Recycler ring proceeding**


- Currently, a few hours/day run accumulating 6 booster batches in recycler then transferring to Main Injector in 1.33 s cycle time
- Will start slip-stacking beam in recycler next fall, 12 booster batches can give 400 to 500 kW

Booster cavities done end of 2015, be able to accelerate on more booster cycles; NuMI ~ 700 kW

# **Proton Improvement Plan (PIP)**

- Replace obsolete components and improve reliability
  - 40 year old Proton Source
- Refurbish Booster RF cavities to run at 15 Hz





 10 of 19 cavities have been refurbished to run at 15 Hz

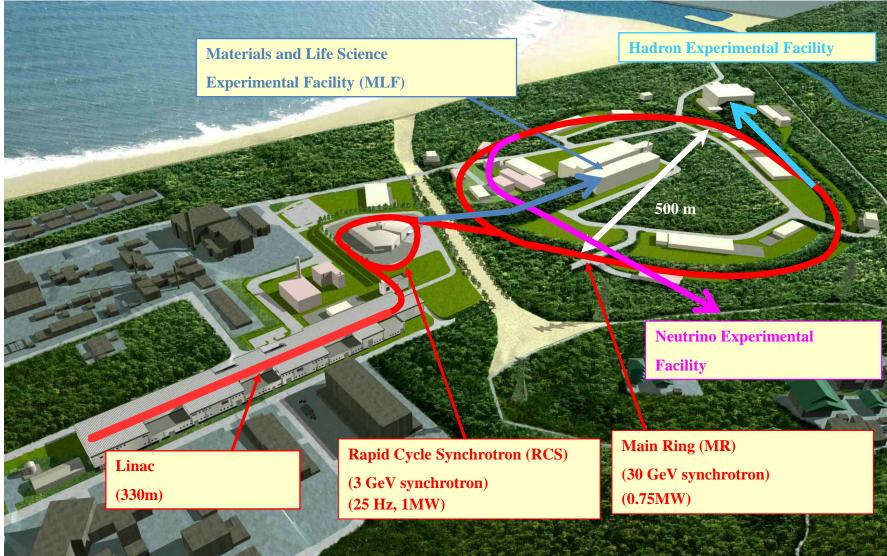
### Will be some Beryllium test fins in next NuMI graphite target



• In poster session see: Beryllium materials test

## T2K

# J-PARC



2013/11/12

NNN2013, Kavli IPMU

## T2K

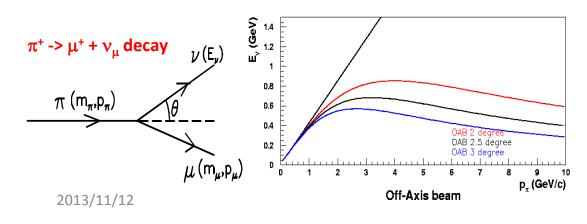
- Conventional neutrino beam  $-p + C \rightarrow \pi^+ \rightarrow \mu^+ + \nu_\mu$
- Designed for T2K experiment
  - High intensity beam
    - 750kW proton beam (30 GeV, 3.3x10<sup>14</sup> protons/pulse)

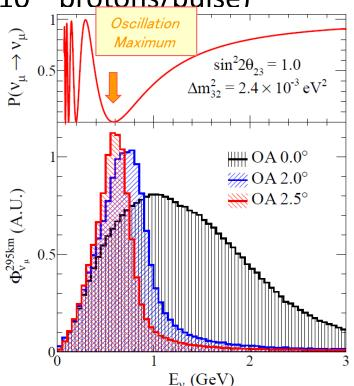
Target

Decay Pipe

- Off-axis beam (2~2.5°)
  - Narrow band beam ~ 0.6 GeV

- 1<sup>st</sup> oscillation maximum





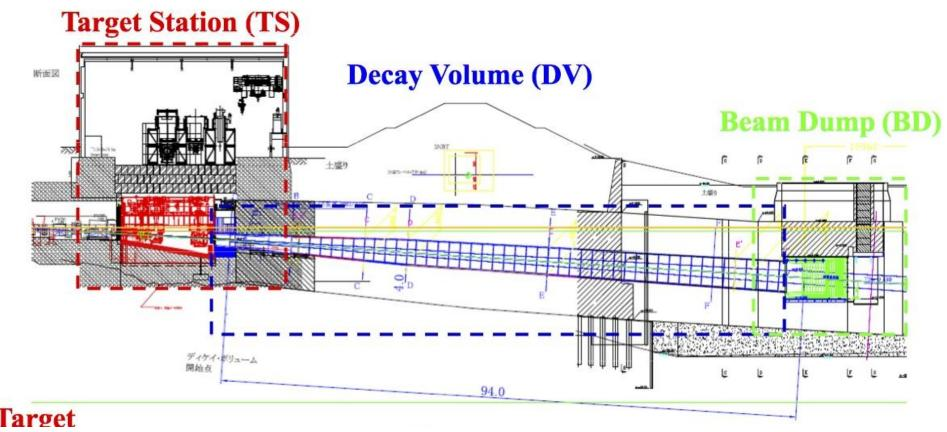
θ

SK

### T2K – what is unique

- First to do a detector-off-axis neutrino beam
- Target/Horn chase is in Helium instead of air
  - Decay region and absorber are in same helium volume as chase
- By replacing components, has ability to change beam direction by 1 degree
- Some parts (absorber, decay pipe cooling, and shielding thickness) designed for 4MW (highest power design so far)

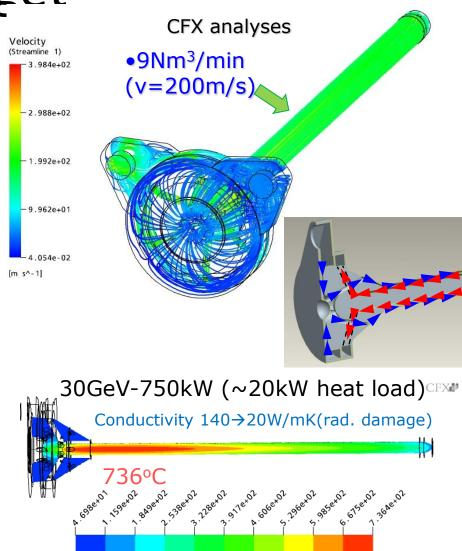
## Secondary Beamline












NNN2013, Kavli IPM T~200K ~7MPa (Tensile strength 37MPa)

# T2K upgrade

# Linac Upgrade



- New accelerating structure, ACS, will be installed to increase the extracted beam energy from 181MeV to 400MeV (JFY2013)
- Front-end part (IS+RFQ) will be replaced to increase peak current from 30mA to 50mA (JFY2014)

THE PARTY OF

**ACS, Annular Coupled Structure linac** 



NNN2013, Kavli IPI...

New RFG

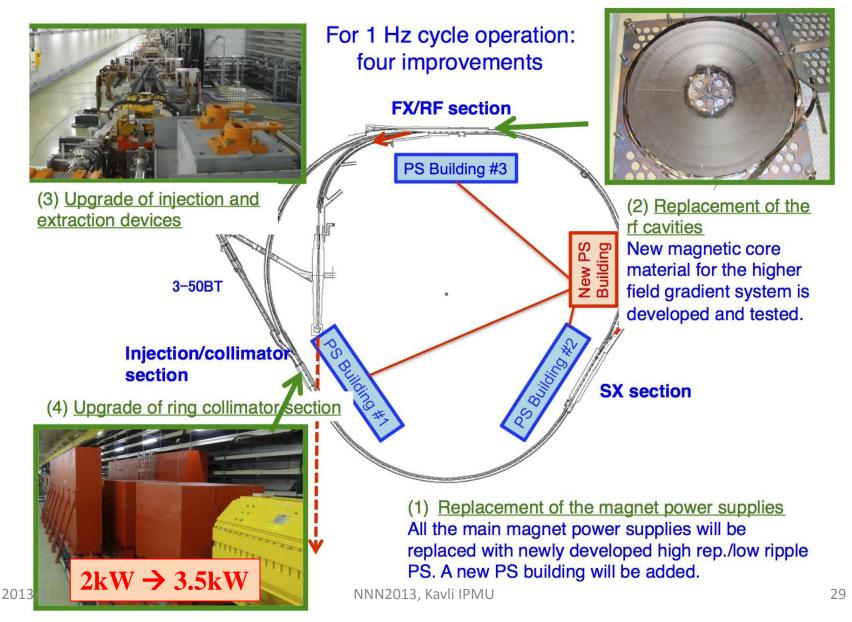
ブットカップラ

SUSフランジ(ロー付け) 連結部直空シールは溶

ンドスタブ&DSR付き端板

21

## MR Upgrade



T2K Beam Line changes for upgrade beam power

• Acceptance of each component for high power beam

– Target

- Mechanical: 0.75MW
- Cooling: 0.75MW

### – Horn

- Cooling for conductors: 1.85MW
- Cooling for striplines: **0.4MW** → **0.75MW** (2014~)
- Hydrogen production: **0.3MW** → > **1MW** (2014~)
- Power supply: **0.4Hz, 250kA** → **1Hz, 320kA** (2014~)
- He vessel, Decay Volume & Beam Dump
  - Cooling: 4MW(HV&DV), 3MW(BD)
- Facility
  - Water disposal: **0.5MW** → **2MW** (2016 or 2017~)
  - Radio-active air: **0.5MW** → > **1MW** (2014~)

## Neutrino Target experience

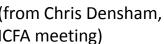
(from Chris Densham, **ICFA** meeting)

LAMPF

fluence

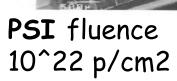
10^22


p/cm2






The ultimate destiny for all graphite targets  $(T2K c. 10^{21} p/cm^2 so far)$ 





### **BNL tests (in water):** fluence ~10^21 p/cm2



# But experience with graphite neutrino targets is not quite as bleak

Fluence at center of beam spot, (with **no degradation of neutrino yield** seen):

- (BNB 1e22 POT/cm2 with Be target)
- T2K 6e20 POT/cm2
- NUMI 4e21 POT/cm2
- CNGS 1e22 POT/cm2
- Why did CNGS target survive so well? Type of graphite? High temperature? Central material held in place by less irradiated outer graphite?

Can target design be elevated to an engineering understanding of radiation damage rather than "put it in and see how long it survives?"

Can graphite be adequate, or do we need alternate target design?

# LBNE

### **LBNE: Long Baseline Neutrino**

### Experiment

1300 km

Minnesota

lowa



Lead.

South Dakota

Nebraska

Wisconsin

MINOS - NOVA

To Minnesota

LBNE (under construction)

To South Dakota

Milwaukee

Ontario

🛟 Fermilab 📷

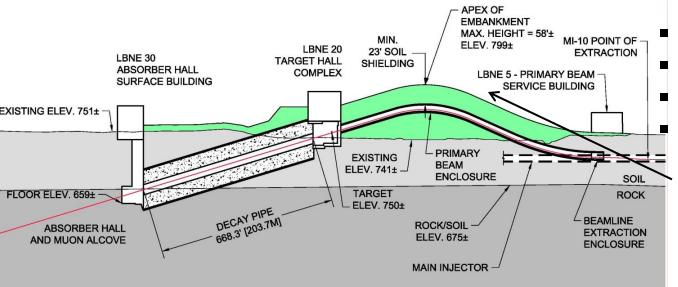
and Recycle

Michigan

- A new neutrino beamline over 1300 km
- **Proton beam power assumption** 
  - 700 kW  $\rightarrow$  1.2 MW  $\rightarrow$  2.3 MW
- A highly-capable near detector system
- A ≥10 kt fiducial mass LAr TPC far detector underground at SURF
- A cavern for a full 34 kt detector system



• Main Injector



 $60 \le E_{beam} \le 120 \text{ GeV}$ 0.7 MW / 1.2 MW upgradeable 2.3 MW designed for 30 years lifetime

#### Accelerator proposal for LBNE

LBNE plan last October was to start at 700 kW

#### Now PIP-II proposal to upgrade accelerator, provide 1.2 MW by 2025

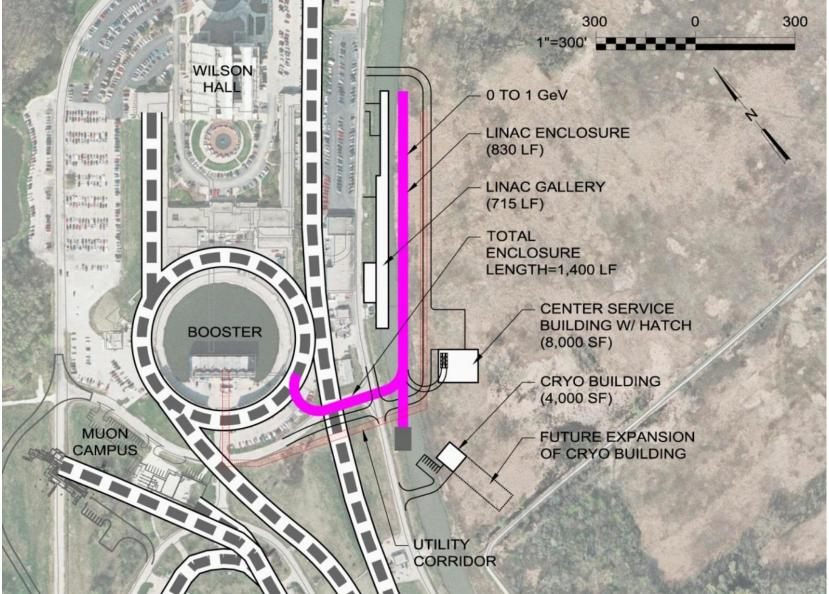
Plan A - Superconducting Linac

- 800 MeV pulsed SC linac
- Constructed from CW-capable accelerating modules
- Operated initially at low duty factor
- Sited in close proximity to Booster and to significant existing infrastructure Plan B - Afterburner
- 400 MeV pulsed linac appended to existing 400 MeV linac
- 805 MHz accelerating modules
- Requires physical relocation of existing linac upstream ~50 m
- ~1 year interruption to operations
- Less expensive than Plan A

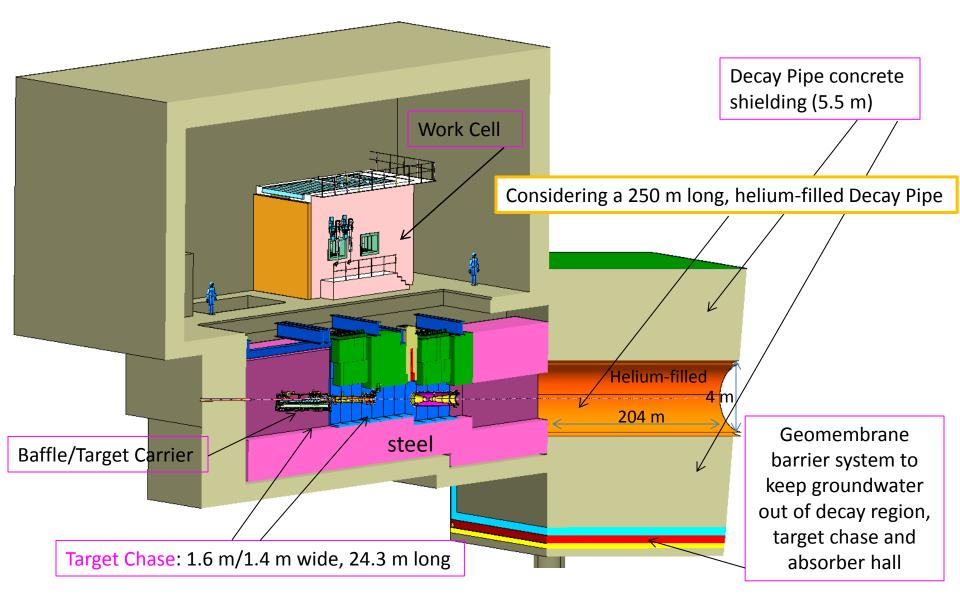
Second phase, to achieve > 2 MW beam power

• Can feed Main Injector via either a 6-8 GeV pulsed linac or rapid cycling synchrotron (RCS)

## **PIP-II Option A**



### **Target Hall/Decay Pipe Layout**



#### LBNE beamline – what is unique

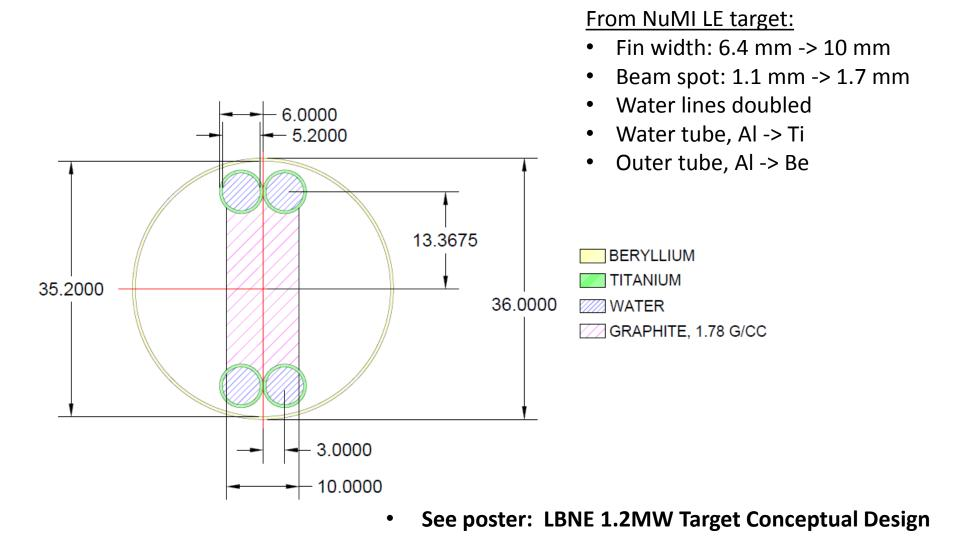
- Highest power longest baseline currently approved neutrino beam
- Longer baseline means it will be on steeper slope than previous lines (10%)

Unsurprisingly, copies much of design from NuMI. Differences:

- Built at surface instead of deep underground
- Decay pipe is twice diameter, 1/3 length
- Uses air to cool decay pipe rather than water
- Short target hall, so will not be moving horns to change spectrum
  - But can still make adjustments by moving target
- Decay pipe upstream window will be replaceable

1<sup>st</sup> phase base-line target + horns very similar to NuMI, to save project money 2<sup>nd</sup> generation target + horns expected for better optimization and higher power

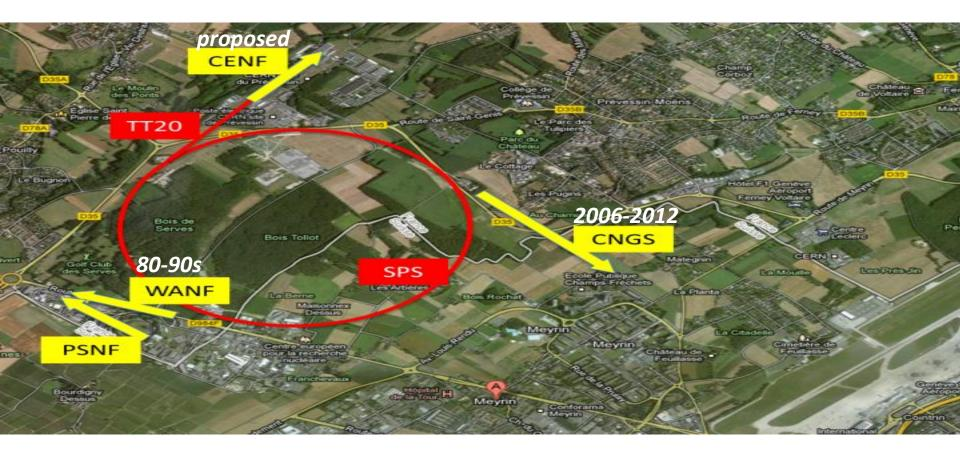
### "minimal change" 1.2 MW LBNE target



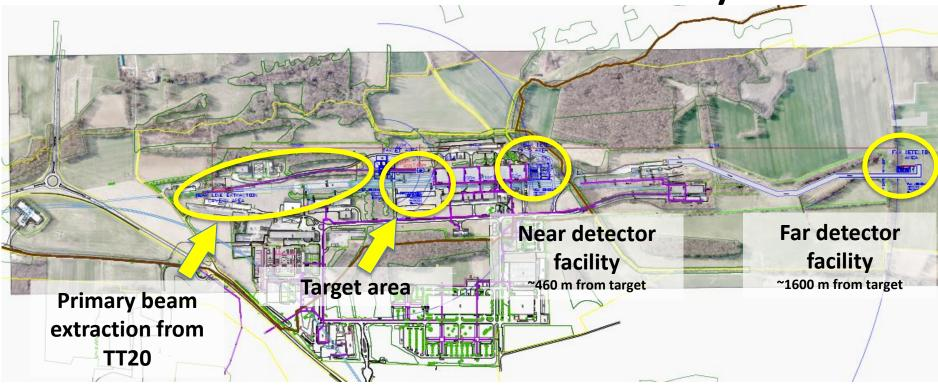
## CENF

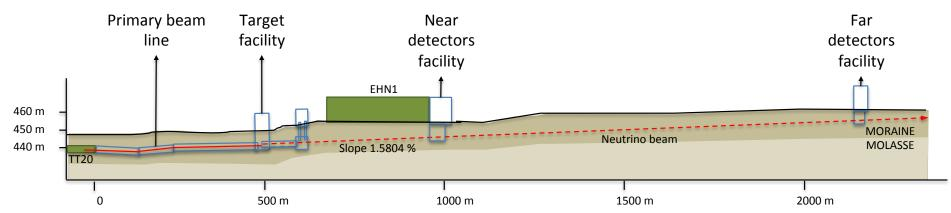
# **CERN Neutrino Facility**

200 KW beam, short baseline With 2 horns, order of magnitude more powerful than BNB



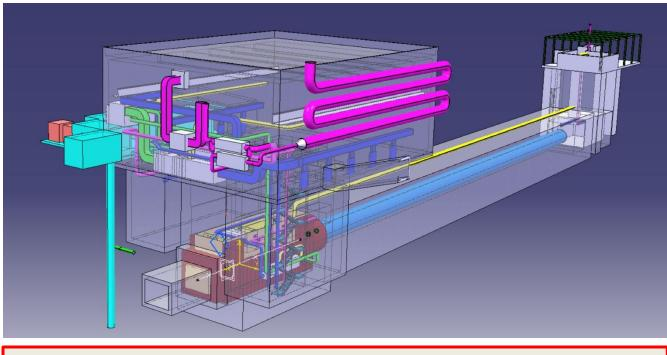
## **CERN Neutrino Facility**





#### CENF – what is unique

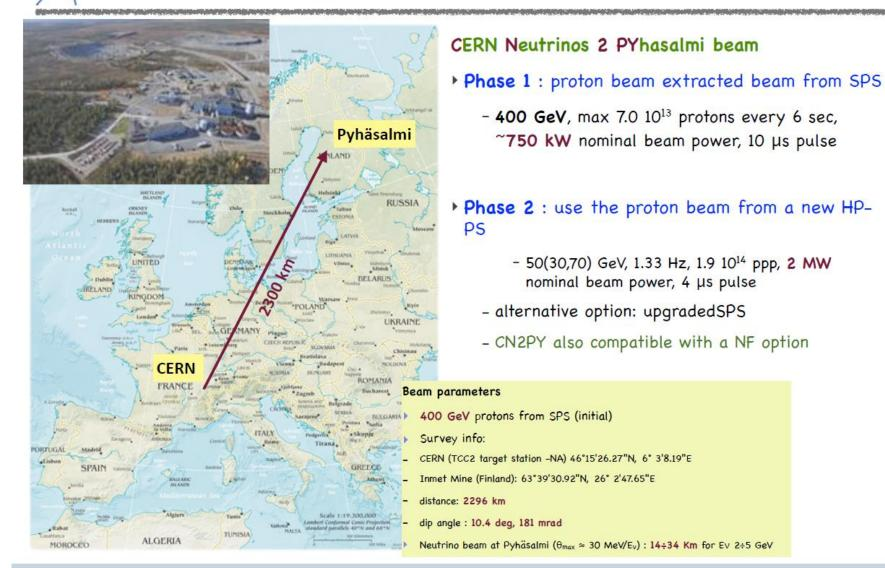
- Near and Far detectors on a short baseline experiment
- Beam slopes up instead of down



Design is pretty far along; will finish design study this year

## CN2PY

### The LBNO Proposal - CN2PY LBL v-beam



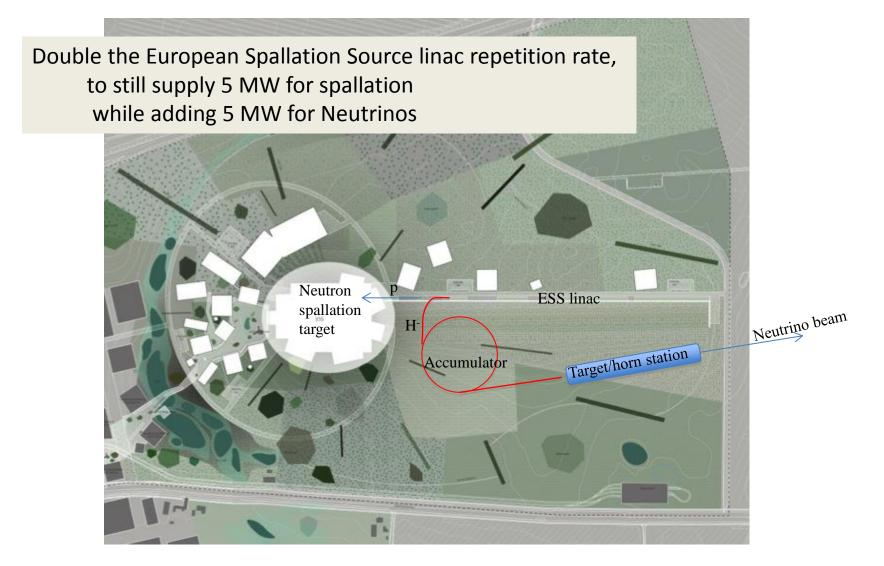
3

#### CN2PY (LBNO LAGUNA) – what is unique

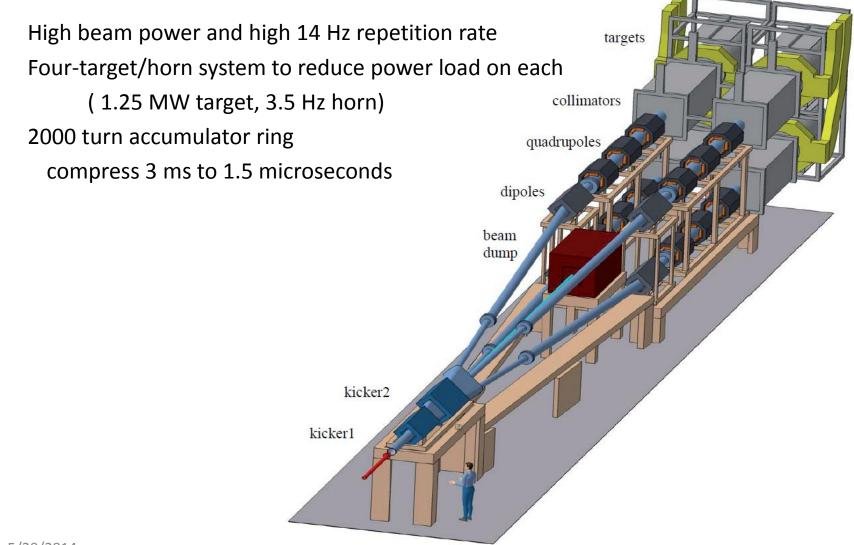
- Longest proposed baseline
- Thus would be steepest slope (18%)
- Gets the 2<sup>nd</sup> oscillation maximum up to a neutrino energy that is easier to get good efficiency from a conventional neutrino beam focusing system
- Phase II (2MW) requires a new accelerator

### **ESSnuSB**

## Lay-out of ESS neutrino beam



#### ESSnuSB – what is unique

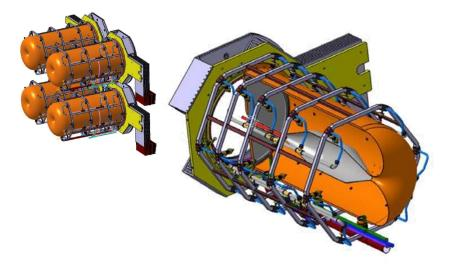


٠

### The Neutrino Horn

A key element for generating a neutrino beam is the hadron collector, also called neutrino horn, used to focus in the forward direction the charged pions produced in the proton-target collisions

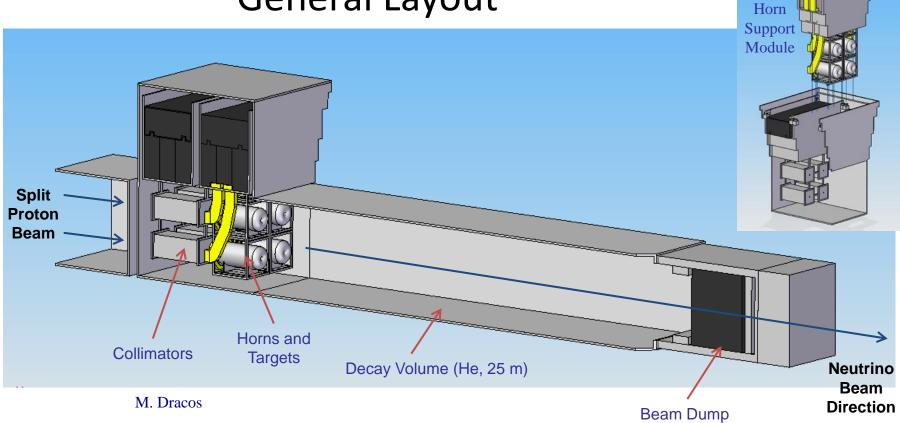
A pulsed power supply able of providing the very high current (~350 kA) to be circulated inside the horn at the required pulse rate has not been produced so far and thus needs to be prototyped.



Furthermore, the time duration of this high current pulse can only be of a few microsecond to not overheat the horn. This implies that the ESS pulse length of ca 3 milliseconds has to be shortened by ca 2000 times using a **storage ring** in which the whole 3 ms long pulse is accumulated by multi(2000)-turn injection and then ejected in one turn. To obtain a 1.5 µs pulse the ring should have a **450 m circumference**.

ICFA Neutrino Meeting in Paris Tord Ekelöf Uppsala University

### Target Station General Layout



Shield

Blocks