

# Machine-Detector Interface Summary

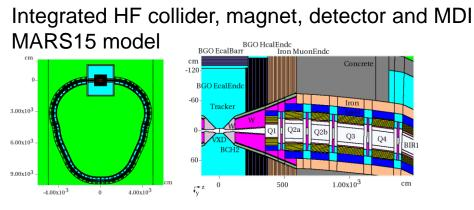
### Key advances, FY14 plans, refocusing efforts

Nikolai Mokhov Fermilab

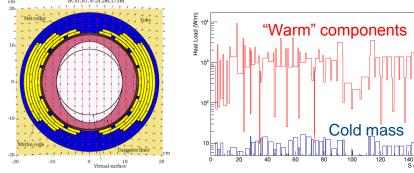
MAP Spring Workshop May 31, 2014

### Nikolai Mokhov (FNAL) Higgs Factory Magnet Protection and MDI

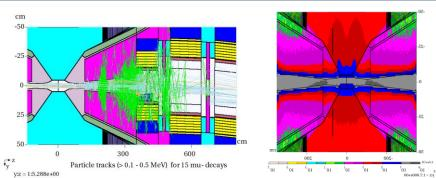




Optimized individually for each magnet in the 300m collider the system of tungsten masks and liners



Peak power density, dynamic heat loads on cryogenics and radiation loads on materials reduced ~100 times, to the design values



MDI - and nozzle in particular - optimized to reduce background loads to detector by10 to 50 times compared to the MAP13 of June 2013, to about the 1.5-TeV MC levels

#### FY14:

- Complete and document HF work
- Re-run 1.5-TeV MC

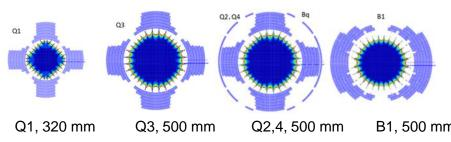
Once the lattice is available, complete building MARS model of 3-TeV MC, perform initial heat load and detector background studies; document

Refocus MDI effort to ED studies on targetry, Front End and muon acceleration

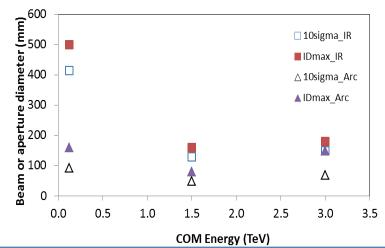
# Alexander Zlobin (FNAL) Magnets



- HF IR Nb<sub>3</sub>Sn magnets
  - IR magnet aperture is large 32-50 cm
  - Results
    - B<sub>des</sub>~17-18 T requires 6-layer coils for quench protection and to limit maximum coil stress
    - 20-50% operation margin in IR magnets
- HF Nb<sub>3</sub>Sn CCS, MS and Arc magnets
  - Max  $B_{op}$ =10 T (D), max  $G_{op}$ =36 T/m (Q)
  - Beam aperture: 92 mm (Arc), 231 mm (MS,CCS)
    - defined in arc by beam sagitta in dipoles
  - Large aperture cosθ Dipoles and cos2θ Quads
  - coil ID 16 cm (Arc) and 27 cm (MS, CCS)
  - Results
    - Max B<sub>op</sub>=10 T with ~30% margin at 4.5 K (B<sub>max</sub>~14 T) with 2-layer dipole coils
    - Max  $G_{op}$ ~36 T/m with ~60-80% margin at 4.5 K (max  $B_{coil}$  ~15 T) with 2-layer quadrupole coils



### MC Magnets: 0.125→1.5→3→6 TeV



FY14: HF cryostat integrated with W masks and liners To GARD: 20-40cm coil ID,  $B_{des} \sim 18 \text{ T Nb}_3 \text{Sn}$  and  $B_{des} > 25 \text{ T HTS}$ 

## Lewis Keller (SLAC) $e^+e^- \rightarrow \mu^+\mu^-$ as the Muon Source



Annihilate E > 43.7 GeV positrons and atomic electrons to produce low-emittance muon beams for injection into a ~3 TeV muon storage ring ( $\Delta p/p = 0.1\%$  at the IP).

A 44.5-GeV e+ beam produces ( $\sigma = 0.42 \mu b$ ) muons with central energy  $E_0 = 22$  GeV and corresponding  $\Delta p/p = 13.5\%$ .

Target chosen: 0.4cm Cu (0.28 rl and equivalent thickness =  $10^{24} e^{-1}/cm^{2}$ )

Because of large divergence in muon production angle, only a factor of 450 reduction in  $\gamma \epsilon_{T}$ . To get a comparable luminosity,

Comparing p-source with ILC-like 41µA positron source, one could increase positron one gets: beam current x2000, i.e. to

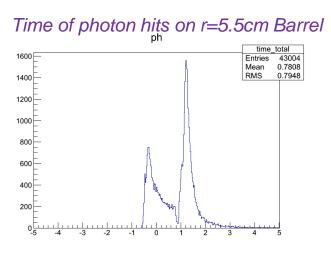
| Source                                | Proton               | e⁺e⁻                 |
|---------------------------------------|----------------------|----------------------|
| µ/bunch                               | 2.0×10 <sup>12</sup> | 1.1×10 <sup>7</sup>  |
| γε <sub>τ</sub> (πm)                  | 25×10 <sup>-6</sup>  | 5.4×10 <sup>-8</sup> |
| β* (cm)                               | 0.5                  | 0.025                |
| L (cm <sup>-2</sup> s <sup>-1</sup> ) | 8.8×10 <sup>34</sup> | 2.0×10 <sup>28</sup> |

beam current x2000, i.e. to 80 mA, beyond current technology. Target: ~0.5 MW in Cu; a very long plasma as alternative

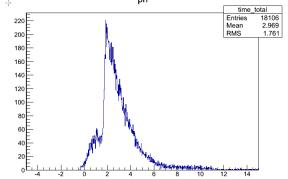
## Tom Markiewicz (SLAC) γ & e<sup>+</sup>e<sup>-</sup> Hits in Muon HF



#### For the June 2013 MDI configuration, FLUKA+Geant3 background results at SLAC agree within 15% with those by MARS15 at Fermilab.



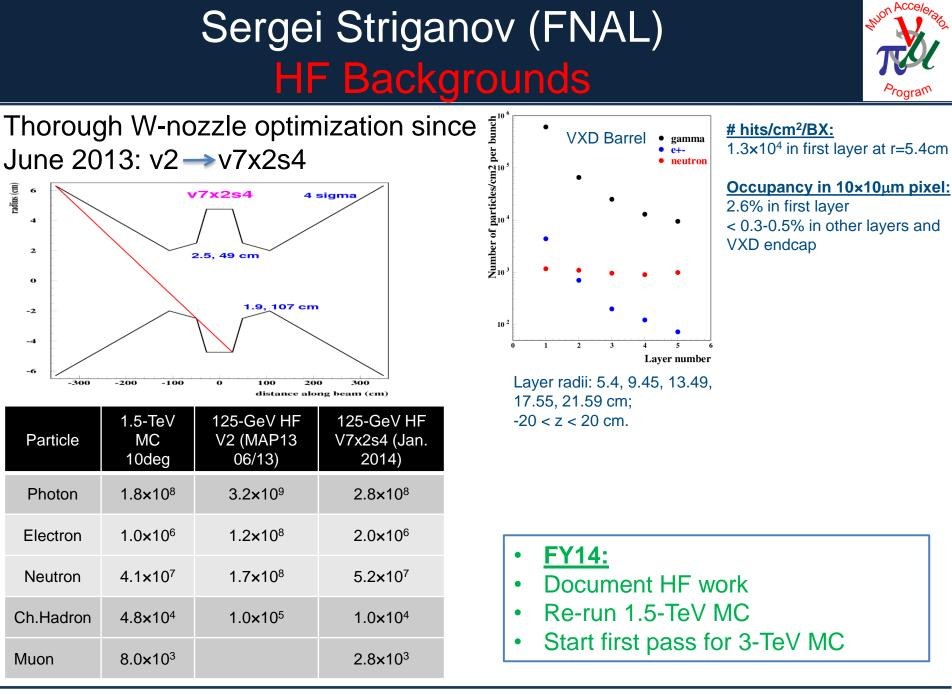
#### Time of e+e- hits on r=5.5cm Barrel



- Irreducible backgrounds emanating from the IP come predominately from the downbeam cone tip and are thus largely in time with the collision
- ~1 MeV photons that convert (2% probability) in Silicon VXD and Tracking layers are the dominant background
- Timing cuts not particularly effective given (in this IR geometry) proximity of cone tips to the IP (±0.7ns away)
- >10% occupancy per BX obtained
- Reading each readout element each BX probably required

#### **Future work:**

- Fix problems with how FLUKA timing info is used
- Consider using the optimized FNAL MDI configuration
- Investigate larger beam pipe, more relaxed shielding cone geometries



MAP Workshop

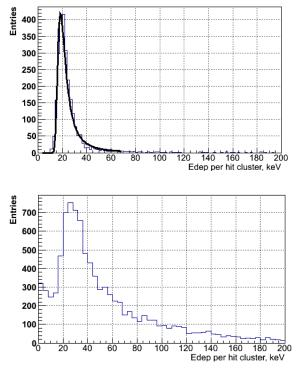
N. Mokhov | MDI Summary, FNAL, May 31, 2014

# Nikolai Terentiev (CMU) Background Rejection in VXD and Tracker

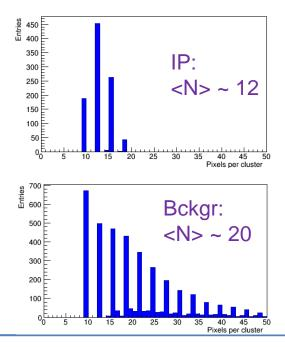


- In addition to timing with < 100 ps time resolution in front-end ROC and double layer geometry to reject space random neutral background and preserve IP charged tracks (in trigger software):
- Background rejection factor in single layer Si VXD and Tracker:

#### 1. Hit cluster energy deposition cuts: 1.5 to 2



#### 2. Number of pixels per cluster: ~2.5



#### **FY14:**

- Combine all rejection techniques
- Run HF
- Re-run 1.5-TeV MC

In longer term, implement 3-TeV MDI in ILCroot and study efficiency of combined rejection set

#### MAP Workshop

#### N. Mokhov | MDI Summary, FNAL, May 31, 2014

### (Post-P5) MDI Plans



### MDI activities to be completed by the end of FY14:

- Complete implementation in the HF MARS model of magnet cooling system, improved timing and hit scoring algorithms
- Re-run MARS for HF magnet protection & background files and perform studies on background rejection in detector components
- Document results on HF magnet protection and detector backgrounds
- Re-run 1.5-TeV MC

<u>MDI activities to be completed by the end of 2014 – early 2015:</u> Complete building MARS model of 3-TeV MC, perform initial heat load and detector background runs; document findings

<u>Refocus MDI effort</u> to energy deposition studies on Targetry, Front End, muon acceleration and higher-field Nb<sub>3</sub>Sn and HTS magnets (Transferred to GARD?)